

2018

LITTELFUSE | COLE HERSEE AFTERMARKET PRODUCTS CATALOG

Fuses & Fuse Holders
Power Distribution
Relays & Solenoids
Switches
Connectors

# Local Resources for a **GLOBAL** Market

Littelfuse products help protect, control and distribute vehicle electrical power in OEM and aftermarket applications for industries such as heavy-duty truck, construction and agriculture.

We offer a broad and reliable selection of fuses, fuse blocks, power distribution modules, high-current switches, relays and solenoids to fit your requirements.

For decades, we have helped OEMs, engineers and end-users select the right product for their applications.

Market Focus **INDUSTRIES** and Applications



# Truck & Bus

Today, Littelfuse offers the broadest range of products for protection, sensing, and control needs while providing

exceptional service and support that our customers expect.

- On-Highway
- Transit Buses
- Severe Duty
- Vocational



International Sales, Distribution

Research and Manufacturing Facilities

# **Material Handling**

- Fork Lifts
- Telehandlers
- Aerial Work Platform
- Pallet Jacks



# **Automotive Passenger Car**

- OEM
- Maintenance
- Motorsports
- Fleets



# Municipality

- Emergency
- Waste Trucks
- Fire & Rescue
- Utility



# **Construction & Agriculture**

- Loaders
- Excavators
- Tractors
- Harvesters



# **Marine & Recreational**

- Boats & Marine
- Recreation Vehicles
- Golf Carts
- ATV & Snowmobiles

# New AFTERMARKET PRODUCTS Now Available

# Commercial and Emergency Fuse Kits

Commercial Assortments are packaged in tough plastic storage containers perfect for the parts drawer, tool box, under the counter or road service vehicle.





Emergency Fuse Kits are ideal for the glove box or trunk, offering instant protection in the garage or on the road. Contains the most popular amperages and fuse puller(s).



**Emergency Fuse Retail Kits** 



# **Commercial Assortment Fuse Kits**

Part Number	Description	Page	Part Number	Description	Page
00940565ZXA	MCASE® 80 Piece Assortment	19	00940441ZP	LPMINI® Emergency Fuse Kit	18
00940570ZXA	MICRO2®, MICRO3®, MCASE® 135 Piece Assortment	19	00940442ZP	MCASE®, MICRO2®, MICRO3® Emergency Kit	18



# The Largest Selection of Battery Disconnect Switches

Littelfuse expands our diverse offering of battery disconnects with these new switches from Littelfuse Italy. Designed for a wide range of applications, configurations include amperages from 100A up to 500A, single pole or dual pole, and removable or fixed handles.

o learn more turn to page 59 or visit: littelfuse.com/switches



# **Light-Duty Switches**

- 100A to 150A
- Keyed or Knob Actuation
- Compact Size & Easy InstallationPage 59



# **High-Amp Single Pole**

- 250A to 300A
- Handle, Knob, or T Actuation
- Removable or Fixed Handles Page 60

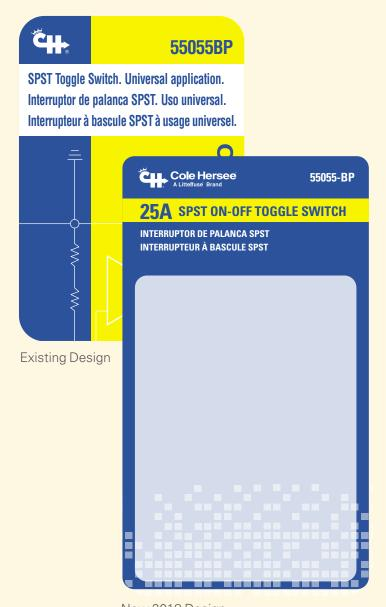


# **High-Amp Dual Pole**

- 350A to 500A
- Integrated Lockout-Tagout
- Removable or Fixed Handles Page 61

# New COLE HERSEE BRAND

# Packaging Coming in 2018



New 2018 Design

Cole Hersee – A Littelfuse Brand joint logo promoting the relationship between the brands.

Cole Hersee

Blue and yellow Cole Hersee **brand colors** remain prominent for fast identification.

Large, **easy-to-read voltage and amperage** for quick product selection.

Enhanced **installation information** and detailed descriptions included in the packaging.

**High contrast white background** makes products easy to see inside the clamshell package.

**Heavy-duty clamshell** packaging protects products in retail environment.

**Matching boxed product** for a consistent and attractive product display.

# Table of Contents

# **Circuit Protection - Fuses & Circuit Breakers**

Fuse Selection Chart	2
Fuseology	3-4
Retail Information, Packaging & Part Numbers	5-7
Blade Fuses	8-10
Cartridge Fuses	11
Bolt-Down Fuses	12
Auto Link Fuses	13
Glass & Ceramic Fuses	14-15
Specialty Fuse Products	16
Fuse Assortment Kits	17-22
Circuit Breakers	23-27
Fuse Cross-Reference Guide	28



Sealed Ignition Switches	68
General Purpose Ignition Switches	69-74
Ignition Switch Accessories	74

# **Rocker Switches**

Sealed Rocker Switches	76-80
Rocker Switch Accessories	80
Standard Heavy Duty Rocker Switches	81
Dual & Wide Body Rocker Switches	82



# **Fuse Blocks & Holders**

Fuse Holder Selection Chart	30
Bolt-Down Fuse Blocks	31
In-line Fuse Holders	32-34
Add-A-Circuit & Power Feed	35
Fuse Puller Accessories	36
Battery Mount Fuse Holder	37
Multiple Position Fuse Blocks	37-38
Terminal Blocks	39-40



Toggle Switches	84
Toggle Switch Accessories	88
Switch Reference Guide & Diagrams	89



# **Momentary Switches**

Momentary Push-Bu	92-94
Door Switches	95-96



# **Power Distribution Modules**

Hard-Wired Boxes	42-43
Power Distribution Modules	43-44

# Push-Pull Rotary & Foot Switches

rusii-ruii, notary & root 3	witches	
Push-Pull Switches	98-99	11
Rotary Switches	100	The same
Rotary Wiper Switches	101-102	60-3
Rotary Headlamp Switches	103	6.2
Foot Switches	104	.92
Backup & Neutral Safety Ball Switches	105	-
Stoplamp Switches	106	100

# **Battery Management**

Battery Isolators	46
Battery Combiners & FlexMod Devices	47
Low Voltage Disconnects	48

# Vehicle Connectors

Vollidio Golilliootoi S	
Tractor-Trailer Connectors	102-112
Trailer Connectors	113 🬑
Connector Mounts & Accessories	114



# **Relays & Solenoids**

Bi-Stable Relays	50
Standard High Current Relays (Solenoids)	51-53
Reversing & Latching Relays	54
Plug-In Relays & MicroRelays	55-56

# **Indicator Devices**

LED Pilot Lights	115	
Incandescent Pilot Lights	117-118	
Panel Lamps and Base Sockets	119	
Buzzers and Alarms	120	-



# **Battery & Master Disconnect Switches**

Sealed High Amp Battery Switches	58
Manual Battery Switches	59-61
Standard Metal Body Battery Switches	62-63
Marine-Grade Battery Switches	64
Rattery Disconnect Switch Accessories	66

# **Appendix**

Alphanumeric Part Number Index	121-124
Notes	125

12

8

10



# Circuit Protection









# What Type of Fuse do I Need?

DC (automotive) fuses are offered in two basic forms: Blade or Bolt Down.

**Blade & Cartridge** fuses can be hand inserted into a fuse holder. These fuses provide protection for several amperage ratings up to 80A. They are well suited to protect smaller to medium diameter wires that are usually some distance from the battery. Single blade fuse holders are often called 'In-Line' fuse holders as they are spliced into the wiring. Remember to place the fuse holder as close to the battery and as far away from the load as possible, so that it protects the wire from a short anywhere along its length. Any short between the power source and the fuse is not protected. Littelfuse blade fuses include: MICRO2®, MICRO3®, MINI®, LP MINI®, ATO®, MAXI, MCASE®, MCASE\*, JCASE® and LP JCASE®.

**Bolt Down** fuses need to be secured to the fuse holder with a screw, nut or bolt. These fuses provide protection from 30A to 600A. They are well suited to protect medium to large diameter wires that are usually closer to the battery. Ring terminals are crimped onto cables that are connected to these holders and spliced into the wiring. Remember to place the fuse holder as close to the battery and as far away from the load as possible, so that it protects the wire from a short anywhere along its length. Any short between the power source and the fuse is not protected which is why you should have master fusing as close the battery as possible. Littelfuse bolt-down fuses include: MIDI®, MEGA®, CF8 and ZCASE®.

Also, there are still a wide variety of applications that use glass tube fuses. These are typically lower current values and are becoming less popular for most automotive applications due to their size, form factors, and lack of color coding.

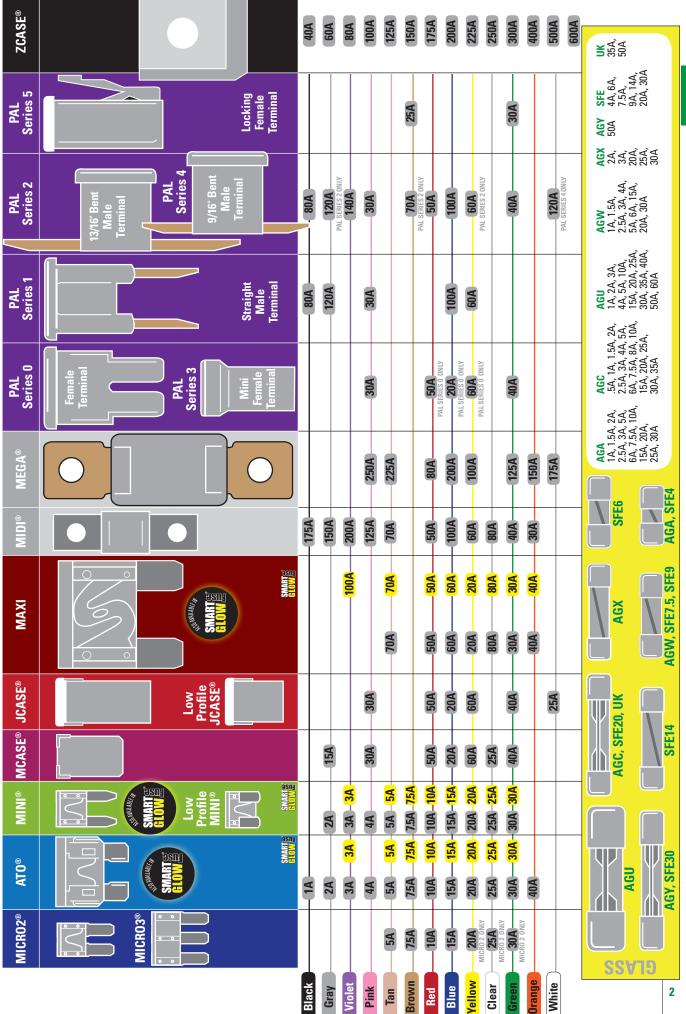
# It Glows When it Blows!

SmartGlow® fuse technology makes identifying an open circuit quick and easy. Inside a fuse box, it can be difficult to locate which fuse in an array has blown. You can easily identify the SmartGlow because it lights up, indicating the need for replacement. Available in MINI, ATO, and MAXI blade fuses.

# **Every Fuse Requires a Fuse Holder!**

Littelfuse offers a wide variety of fuse holder and power distribution modules in different configurations to meet unique needs. Please see the Power Distribution Modules or Fuse Blocks & Holders sections of the catalog to select a product that fits your application requirements.

# **FUSE SELECTION CHART**



# Fuseology

Understanding how circuit protection works is a key to diagnosing automotive electrical problems. When a fuse blows, that means the fuse is doing its job — sending you a message that something needs to be fixed.

#### WHAT IS THE PURPOSE OF A FUSE?

A fuse is a safety valve. It is designed to stop current from exceeding the rating of the wires or components. Without fuses, excessive current could cause damage to electrical systems, and even result in fires.

In general, a fuse has a simple construction. The key component is the "element" — a short piece of metal wire or strap.

# WHAT CAUSES A FUSE TO BLOW?

The element is designed to melt at a specific temperature, to protect wires and equipment from overcurrents. An overcurrent is any current that exceeds the amperage rating or wiring capacity of equipment or devices under normal conditions of use.



If an overcurrent causes the current in a circuit to rise above a specific level — often the circuit's rating — the heat produced will melt the fuse's element, causing the fuse to "blow." This opens the circuit and immediately stops the flow of current. Fuses are designed to blow at temperatures far below those that would cause damage or hazards.

Once a fuse is blown, it can be replaced to allow the current to flow again. But simply replacing a fuse may not be the solution to the problem. In fact, there is a chance the fuse will just blow again, because the fuse is signaling a problem in the system. Understanding the factors that cause a fuse to blow will help you diagnose automotive electrical problems.

There are two types of overcurrents that can cause a fuse to blow: overloads and short circuits.

#### **Overload**


What: The current exceeds the amperage at which the wires or equipment are rated

Why: Too many devices are connected to one circuit, or a device malfunctions and draws higher than its normal operating current. Sustained overloads cause overheating of circuit components and the fuse blows.

#### **Short Circuit**

What: The current is out of its normal path.

Why: A malfunction creates an unintended path for electricity to flow from the battery or alternator to ground. This can be caused by the touching of any positive wire to a ground wire, e.g. due to frayed wire insulation, or tools laid across the positive and ground wires of a circuit. The uncontrolled current to ground then surpasses the normal resistance of the wire contained in the circuit, forcing higher and higher current to the point of the generating heat which blows the fuse.



#### Bold letter indicates fuse block location.

- A Left fire wall
- **B** Right fire wall
- C Right fender
- **D** Right front
- E Left front
- F Left fender
- G Behind/under dash left
- H Behind/in glove box
- J Behind/under dash right
- K Rear compartment
- IL In-line with device protected (locations may vary from car to car, see vour dealer.)

#### FINDING A FUSE

To be able to address fuse issues, you first must be able to locate the appropriate fuse within the vehicle. In today's vehicles, each individual wire is protected by a circuit protection device.

Fuses are contained in fuse blocks located at various points throughout the vehicle. The diagram above illustrates typical fuse block locations.

### SELECTING THE RIGHT FUSE

Once you have found the fuse that has blown, and solved the problem in the vehicle, you must replace the blown fuse with an appropriate device.

When selecting the right fuse for replacement, you should consider the following:

# **Physical Type**

The replacement fuse must be of the same physical type as the blown fuse being replaced. It must be of the same style and have the same dimensions so that it can fit properly in the fuse block or fuse holder. Check your owner's manual to determine the appropriate fuse type.

Installation Tip: Littelfuse holds patents for the designs on most automotive fuses. It is important to remember that the physical type of the fuse is important, but it is not the only factor affecting the fuse's function. Although some fuses appear to be the same type and dimension as Littelfuse fuses, they do not necessarily have the same performance characteristics.

#### **Look for the Littelfuse OEM Label**

To guarantee the same level of quality in circuit protection that the major automotive manufacturers require for their original equipment fuses, look for the OEM seal on Littelfuse aftermarket products. Only Littelfuse products can guarantee this level of quality.



# Fuseology

#### **Beware of Counterfeit Fuses**

At first glance, it's hard to tell the difference between a genuine Littelfuse blade fuse and a counterfeit. The counterfeit may have the same physical dimensions, but using it can be dangerous because it fails to perform to the stringent performance and safety specifications developed by Littelfuse and the OEMs.

In many cases, the elements in counterfeit fuses do not correspond with the amperage specification stamped on the fuse. This will prevent the elements from opening at the rated or correct amperage, which could result in a fire causing serious damage to the vehicle, its contents and its passengers.

Responding to this growing problem, the United States International Trade Commission and then President Ronald Reagan issued and approved an exclusion order in 1983 prohibiting the importation of the look-alike blade fuses into the United States. This order was initiated because many of these fuses were proven to be totally unsafe. The photos shown here indicate why counterfeit fuses are potentially unsafe and present a fire risk.

To guarantee quality and safety, look for the Littelfuse name on fuses and fuse packaging.



# **Current Rating - Amperage**

The current rating, marked on every fuse, is the maximum current in amperes that the fuse can continuously carry under specified conditions.



**Tip:** When selecting a fuse, make sure the current rating of the fuse is the same amperage as the circuit. You can obtain the current rating of a circuit by looking in the owner's manual of the vehicle or checking to see if it is written on the fuse block.

#### Overfusing and Underfusing

**Overfusing** is when the fuse has a current rating higher than the rating of the circuit. In this case, the fuse will not be able to protect the circuit properly because the circuit could reach overcurrent levels, causing damage and safety hazards, before the fuse would blow.

**Underfusing** is when the fuse is rated at a current too far below the rating of the circuit. In this case the fuse will blow, even though the circuit is functioning normally without an overcurrent. Underfusing almost guarantees that a fuse will blow repeatedly. This is referred to as a nuisance blow.

#### **Voltage Rating**

The voltage rating, marked on every fuse, indicates the maximum voltage at which the fuse is designed to operate safely if an overcurrent occurs.

**Tip:** The fuse voltage rating must equal or exceed this circuit voltage where the fuse is installed. This is not a problem in fuse selection because automotive fuse applications are typically around 12 volts, while the voltage rating of the majority of Littelfuse automotive fuses including ATO Fuse, MINI Fuse, MAXI Fuse and MEGA Fuse is 32 volts.



#### **ADDING A CIRCUIT**

Always use a circuit protection device with a fuse holder or fuse block whenever adding additional circuits to ensure optimal safety. The fastest, easiest option for installers who need to add a circuit for applications such as electronic components, is the Littelfuse Add-A-Circuit Fuse Holder. Add-A-Circuit, available in ATO® and MINI® blade fuse versions, is designed to facilitate installation of fuses for accessories of 10 amps or less. The Add-A-Circuit adapts the fuse block to the installer's needs, quickly turning one slot in the fuse block into two, providing a safe, economical alternative to splicing or fusetaps.

**Caution:** Fusetaps are not a recommended alternative for adding circuits because they can overstress the terminals in the fuse block. This situation can create a loose fitting fuse, which in turn produces excessive heat, which can cause nuisance blows, even melting of the fuse and fuse block and possibly an expensive repair in the future. When a fusetap is used, in many cases there is no fuse protecting the new circuit, a condition which can also present a hazard.

Another alternative to adding a circuit is the Littelfuse Battery Power Feed (BPF1). This device attaches directly to the battery terminal, allowing the addition of up to three circuits. Then use an in-line fuse holder to protect the circuit properly.





# **Retail Information**



# Planogram

Updated brand packaging introduced in 2015 allowing for easy identification of product families in a retail display.

Littelfuse developed the next generation of Retail Circuit Protection with the ease of product selection as a top priority.

#### **EASY IDENTIFICATION**

of product families in color coordinated packages for an easy to use and set up planogram layout.

#### **MORE SPACE**

for higher margin kits and assortments.

# INCREASE MARKET COVERAGE

with the newest Littelfuse MICRO2, MICRO3, MCASE and ZCASE fuses.



#### **OEM SYMBOL**

Prominent on package assures consumers of quality and actual OE replacement.

#### **COLOR CODED**

for easier stocking and consumer selection.

#### **MULTI-LINGUAL**

One SKU covers US, Canadian, German and Latin American markets.

MATERIAL NUMBER	CATALOG NUMBER	DESCRIPTION
00940477Z	094477	Our 87 SKU, 510-piece pre-pack Plan-O-Gram includes full blade-fuse coverage, as well as expanded coverage into newer parts such as Low-Profile MINI, Low-Profile JCASE, MICRO2, MICRO3, MCASE and Emergency Kits. Includes blade fuses, glass fuses, circuit breakers, Assortment and Emergency kits, fuse holders and fuse tester/pullers. Measures approximately 36"x36".
00940478Z	094478	Our 103 SKU, 625-piece pre-pack Plan-O-Gram is our largest retail assortment featuring multiple facings of the most popular items. This assortment expands your line coverage to fill the needs of your DIY and professional dealer/installer customers as well. Measures approximately 48"x32".

# **Retail Information**

# Packaging / Part Numbering



designed to fit on a peg-hook. 'Bubble pack' or 'clamshell' packages are blister packs.

# Fuse Packaging

# Standard Fuse Packaging

BOXED MERCHANDISE	PIECES/BOX	STANDARD PACK	ORDER
ATO, MINI Fuses	5 to a box	100 (twenty 5 packs)	by piece
Glass Ceramic Fuses	5 to a box	50 (ten 5 packs)	by piece
AGU Fuses	10 to a box	10 (one 10 pack)	by piece
MAXI, PAL, MEGA, MIDI	1 to a pack	10	by piece
Flashers, Circuit Breakers, Fuse Holders	1 to a pack	10	by piece
RETAIL PACKAGED MERCHANDISE	FUSES/CARD	STANDARD PACK	ORDER
HETALET ACKAGED WENCHANDISE	TUSES/GAILD	STANDAND FACK	UNDEN
ATO, MINI Fuses, Glass, Ceramic Fuses	5 to a card	5 cards/shelf pack	by card
ATO, MINI Fuses, Glass, Ceramic Fuses	5 to a card	5 cards/shelf pack	by card
ATO, MINI Fuses, Glass, Ceramic Fuses  MAXI, PAL, MEGA, MIDI Fuses	5 to a card 1 to a card	5 cards/shelf pack 5 cards/shelf pack	by card by card

# **Examples of Order Numbers**

Order numbers must have between 9 characters and 15 characters. These are for added description, such as ZXPRO. When you place an order, write or type the characters without a break in the string.

# **0ATO 010. VP**

First set of four "ATO Fuses" Second set of four "10 Amps" "Retail pack of 5"

# OMIN 030. ZXPRO

First set of four "MINI Fuses" Second set of four "30 Amps" "Professional Pack"

# **Mandatory Characters**

#### First set of four

These identify the product group, like LMIN (Low profile MINI fuse) or OMAX (MAXI fuses).

# Second set of four

These identify the product subgroup. In fuses, this usually identifies the amperage.

The decimal point counts as one character,

eg 010. = 10A, 100. = 100A, 01.5 = 1.5A.

#### 9th character

Inner pack quantity. See list of codes below.

Inner Pack Codes

Quantity Code

1 = X	500 = U
5 = V	1,000 = M
10 = T	1,500 = D
20 = S	2,500 = E
50 = L	3,000 =W
100 = H	4,000 = Y
200 = F	5,000 = N
250 = G	10,000 = K

# **Optional Characters**

#### 10th Character

Packaging type. P= Retail pack, B=Blister Pack.

#### Last set of 5

May be used to give additional information such as, MXGLO for SmartGlow fuses

# **Blade Fuses**



# MINI® • 2-30A • Standard and Smart Glow Blade Fuses

The MINI fuse is quickly becoming the new standard for vehicle circuit protection. Its miniature design meets the need for more circuits to be protected while utilizing less space, and its ability to cope with high temperatures in adverse environments makes the MINI fuse the recommended choice for protection. Smart Glow fuses are innovative automotive style fuses that feature an indicator light that glows when the fuse is blown, saving time to troubleshoot an open circuit.

Additional information: littelfuse.com/MINI

Standard: Voltage Rating Characteristics: 32V AC/DC Fast-Acting, Approvals: UL listed, SAE J2077.

Smart Glow: Interrupting Rating: 1000A @ 32V DC, Voltage Rating: 32V DC, Operating Temperature Range: -40°C to +125°C, Terminals: Tin plated zinc

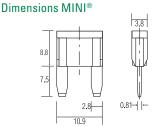
SMART2



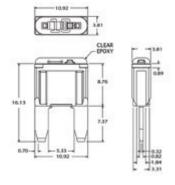




COLO	ENT (A)	BOXED	CARDED	CARDED PLUS PACK	CARDED
CODE	~ ~ ~	MATERIAL NUMBER	PACKAGING MATERIAL NUMBER	PACKAGING MATERIAL NUMBER	PACKAGING MATERIAL NUMBER
Gray	2	0MIN002.V	0MIN002.VP	_	_
Violet	t 3	0MIN003.V	0MIN003.VP	-	0MIN003.VPGL0
Pink	4	0MIN004.V	0MIN004.VP	_	_
Tan	5	0MIN005.V	0MIN005.VP	-	0MIN005.VPGL0
Browi	n 7.5	0MIN07.5V	0MIN07.5VP	-	0MIN07.5VPGL0
Red	10	0MIN010.V	0MIN010.VP	OMIN010.ZXPRO	0MIN010.VPGL0
Blue	15	0MIN015.V	0MIN015.VP	0MIN015.ZXPR0	0MIN015.VPGL0
Yellov	v 20	0MIN020.V	0MIN020.VP	0MIN020.ZXPR0	0MIN020.VPGL0
Clear	25	0MIN025.V	0MIN025.VP	0MIN025.ZXPR0	0MIN025.VPGL0
Greer	30	0MIN030.V	0MIN030.VP	0MIN030.ZXPR0	0MIN030.VPGL0



# Dimensions SMART GLOW MINI®





# Low Profile MINI® • 2-30A • Blade Fuses

The Low Profile MINI fuse is designed to mate with tuning-fork terminals, which provides additional weight and material savings in fuse box designs by eliminating the need for female box terminals.

Additional information: littelfuse.com/LPMINI

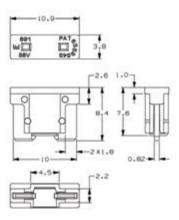
Voltage Rating: 58V DC, Interrupting Rating: 1000A @ 58V DC, Operating Temperature Range: -40°C to +125°C, Terminals: Silver plated zinc, Housing Materials: Nylon composite





COLOR	ENT G (A)	BOXED	CARDED	CARDED PLUS PACK
CODE	CURRENT RATING (A)	MATERIAL NUMBER	PACKAGING MATERIAL NUMBER	PACKAGING MATERIAL NUMBER
Gray	2	LMIN002.V	_	-
Tan	5	LMIN005.V	LMIN005.VP	LMIN005.ZXPR0A
Brown	7.5	LMIN07.5V	_	_
Red	10	LMIN010.V	LMIN010.VP	LMIN010.ZXPROA
Blue	15	LMIN015.V	LMIN015.VP	LMIN015.ZXPROA
Yellow	20	LMIN020.V	LMIN020.VP	LMIN020.ZXPROA
Clear	25	LMIN025.V	LMIN025.VP	LMIN025.ZXPR0A
Green	30	LMIN030.V	LMIN030.VP	LMIN030.ZXPROA

# Dimensions Low Profile MINI®





# ATO® • Autofuse® • 1-40A • Standard and Smart Glow Blade Fuses

The ATO fuse is currently found on most cars, trucks, buses and off the road vehicles worldwide. Features Littelfuse designed industry standard color coding to indicate amp rating. Smart Glow fuses are innovative automotive style fuses that feature an indicator light that glows when the fuse is blown, saving time to troubleshoot an open circuit. Additional information: littelfuse.com/ATO

Standard: Voltage Rating Characteristics: 32V AC/DC Fast-Acting Approvals: UL listed, SAE J2077.

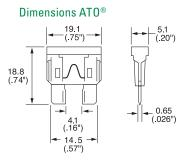
**Smart Glow:** Interrupting Rating: 1000A @ 32V DC Voltage Rating: 32V DC Operating Temperature Range: -40°C to +125°C Terminals: Tin plated zinc



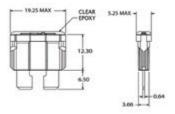








# Dimensions SMART GLOW ATO®





# MAXI • 20-100A • Standard and Smart Glow Blade Fuses

MAXI Fuses are primarily used for under hood applications and are produced with a high temperature polymer and silver plated blades. They replace the commonly used fusible wire or fusible link to protect a high current segment or system of the wiring harness. Features Littelfuse designed industry standard color coding to indicate amp rating. Smart Glow fuses are innovative automotive style fuses that feature an indicator light that glows when the fuse is blown, saving time to troubleshoot an open circuit.

Additional information: littelfuse.com/MAXI

Standard: Voltage Rating: 32V DC, Interrupting Ratings: 1000A @ 32V DC, Operating Temperature Range: -40°C to +125°C,

Terminals: Silver plated

Smart Glow: Voltage Rating: 32V DC, Interrupting Ratings: 1000A @ 32V DC, Operating Temperature Range: -40°C to +125°C, Terminals: Silver plated

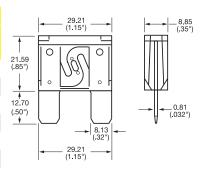
SMARTS ALOWE





	CURRENT ADOO		BOXED	CARDED	CARDED
			MATERIAL NUMBER	PACKAGING MATERIAL NUMBER	PACKAGING MATERIAL NUMBER
	Yellow	20	0MAX020.X	0MAX020.XP	0MAX020.XPGL0
	Green	30	0MAX030.X	0MAX030.XP	0MAX030.XPGL0
	Orange	40	0MAX040.X	0MAX040.XP	0MAX040.XPGL0
	Red	50	0MAX050.X	0MAX050.XP	0MAX050.XPGL0
	Blue	60	0MAX060.X	0MAX060.XP	0MAX060.XPGL0
	Tan	70	0MAX070.X	-	0MAX070.XPGL0
	Clear	80	0MAX080.X	0MAX080.XP	0MAX080.XPGL0
	Purple	100	_	_	0MAX100.XPGL0

#### Dimensions MAXI



# Blade Fuses





# MICRO2® • 5-30A • Blade Fuses

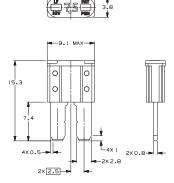
Its sub-miniature design meets the need for more circuits to be protected while utilizing less space and its ability to cope with high temperatures in adverse environments makes the MICRO2 Fuse the recommended choice for protection.

Additional information: littelfuse.com/MICRO2

Voltage Rating: 32V DC, Interrupting Ratings: 1000A @ 32V DC, Operating Temperature Range: -40°C to +125°C

001.00	₽Ŝ	BULK 50-PC	BOXED 5-PC	CARDED 5-PC
COLOR	CURREN <sup>T</sup>	MATERIAL NUMBER	MATERIAL NUMBER	MATERIAL NUMBER
Tan	5	0327005.LXS	MIC2005.V	MIC2005.VP
Brown	7.5	032707.5LXS	MIC207.5V	MIC207.5VP
Red	10	0327010.LXS	MIC2010.V	MIC2010.VP
Blue	15	0327015.LXS	MIC2015.V	MIC2015.VP
Yellow	20	0327020.LXS	MIC2020.V	MIC2020.VP
Clear	25	0327025.LXS	MIC2025.V	MIC2025.VP
Green	30	0327030.LXS	MIC2030.V	MIC2030.VP

# Dimensions MICRO2®











# MICRO3® • 5-15A • Blade Fuses

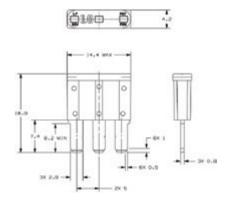
The MICRO3 Fuse is the new standard for vehicle circuit protection. The MICRO3 Fuse has 3 terminals and 2 fuse elements with a common center terminal. Its sub-miniature design meets the need for more circuits to be protected while utilizing less space and its ability to cope with high temperatures in adverse environments makes the MICRO3 Fuse the recommended choice for protection.

Additional information: littelfuse.com/MICRO3

Voltage Rating: 32V DC, Interrupting Ratings: 1000A @ 32V DC, Operating Temperature Range: -40°C to +125°C

001.00	₽§	BULK 50-PC	BOXED 5-PC	CARDED 5-PC
COLOR CODE	CURRENT RATING (A	MATERIAL NUMBER	MATERIAL NUMBER	MATERIAL NUMBER
Tan	5	0337005.LXS	MIC3005.V	MIC3005.VP
Brown	7.5	033707.5LXS	MIC307.5V	MIC307.5VP
Red	10	0337010.LXS	MIC3010.V	MIC3010.VP
Blue	15	0337015.LXS	MIC3015.V	MIC3015.VP

#### Dimensions MICRO3®



# Cartridge Fuses



# JCASE LP JCASE MCASE MCASE

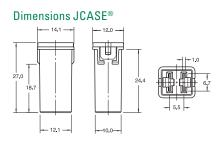


# JCASE® • 20-60A • Cartridge Fuses

Smaller space saving footprint is being designed in by many OEM's. Patented technology provides both increased time delay and low voltage drop. Features ANSI standard OCR-A font for visual inspection systems, double spring-beam box terminal and unique secondary locking feature holds terminal firmly in place. Additional information: littelfuse.com/JCASE

Voltage Rating Characteristics: 32V AC/DC Slo-Blo®, Interrupting Ratings: 1000A @ 32V DC,
Operating Temperature Range: -40°C to +125°C, Insertion Force: 53N max. (12lb), Extraction Force: 9N min. (2lb)

COLOR	DLOR CURRENT BO	BOXED	CARDED	
CODE	E RATING (A) MATERIAL NUMBER		PACKAGING MATERIAL NUMBER	
Blue	20	JCAS020.X	JCAS020.XP	
White	25	JCAS025.X	JCAS025.XPA	
Pink	30	JCAS030.X	JCAS030.XP	
Green	40	JCAS040.X	JCAS040.XP	
Red	50	JCAS050.X	JCAS050.XP	
Yellow	60	JCAS060.X	JCAS060.XP	





# Low Profile JCASE® • 20-60A • Cartridge Fuses

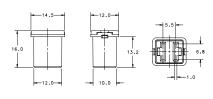
Smaller space saving footprint is being designed in by many OEM's. Patented technology provides both increased time delay and low voltage drop. Features ANSI standard OCR-A font for visual inspection systems, double spring-beam box terminal and unique secondary locking feature holds terminal firmly in place. Additional information: littelfuse.com/LPJCASE

Voltage Rating: 58V DC, Interrupting Rating: 1000A @ 58V DC, Operating Temperature Range: -40°C to + 125°C, Insertion Force: 53N Max. (12 lb.), Extraction Force: 9N Min (2 lb.)



COLOR	CURRENT	BOXED	CARDED
CODE	RATING (A)	MATERIAL NUMBER	PACKAGING MATERIAL NUMBER
Blue	20	LJCA020.X	LJCA020.XP
White	25	LJCA025.X	LJCA025.XPA
Pink	30	LJCA030.X	LJCA030.XP
Green	40	LJCA040.X	LJCA040.XP
Red	50	LJCA050.X	LJCA050.XP
Yellow	60	LJCA060.X	LJCA060.XP

#### Dimensions Low Profile JCASE®





# MCASE+® • 15-60A • Cartridge Fuses

The Unslotted MCASE+ Fuse is a cartridge style fuse up to 40A with female terminals for 2.8 mm male terminals. The Slotted MCASE+ Fuse is available up to 60A and can mate with larger male terminals (e.g., 6.3mm) or even mount directly to onto a busbar. Miniaturized footprint for optimal usage of space, featuring time delay and the ability to handle inrush currents. Additional information: littelfuse.com/MCASE

Voltage Rating: 32V DC, Interrupting Ratings: 1000A @ 32V DC, Operating Temperature Range: -40°C to +125°C Fuse Insertion Force: 50N (11.2lbf) Typical, Extraction Force: 4N Min. (0.9 lb).  $\mid$  24.5N Max. (5.5 lb)





COLOR CODE	COLOR	CURRENT	BULK 500-PC	BOXED 5-PC	CARDED 1-PC
	RATING (A)	MATERIAL NUMBER	MATERIAL NUMBER	MATERIAL NUMBER	
	Gray	15	0695015.U	MCAS015.V	MCAS015.XP
	Blue	20	0695020.U	MCAS020.V	MCAS020.XP
	White	25	0695025.U	MCAS025.V	MCAS025.XP
	Pink	30	0695030.U	MCAS030.V	MCAS030.XP
	Green	40	0695040.U	MCAS040.V	MCAS040.XP

# Dimensions MCASE+® 17.5 17.5 15.0 15.0 15.0 16.2 17.5 17.5 15.0 15.0 16.2 17.5 17.5 17.5 18.6 18.6 19.7 10.7

# **Bolt-Down Fuses**



# MEGA® • 80-500A • Bolt-Down Fuses

Littelfuse patented fuse designed for high current protection up to 500A found on many OEM vehicles. Slo-Blo® feature eliminates nuisance blowing during temporary, short duration overloads. Commonly used for battery and alternator connections and other heavy gauge cables requiring ultra high current protection. Also available with a clear housing, M6 mounting hole, single mounting hole or silver plating. For details, contact Littelfuse or visit: littelfuse.com/MEGA
Voltage Rating Characteristics: 32V AC/DC, Slo-Blo®

# onago nating onaracteriotics ezvivo, z e,

Dimensions MEGA®



50.8 (2.0") 8.64 (.34")
19.05 (.75")
(1.15")— 68.58 (2.70")————————————————————————————————————
10.67 (.42") 1.83 (.072") 300-5004

CURRENT	BOXED 50-PC	BOXED 1-PC	CARDED
RATING (A)	MATERIAL NUMBER	MATERIAL NUMBER	MATERIAL NUMBER
80	-	0MEG080.X	0MEG080.XPA
100	0MEG100.L	0MEG100.X	0MEG100.XP
125	0MEG125.L	0MEG125.X	0MEG125.XP
150	0MEG150.L	0MEG150.X	0MEG150.XP
175	0MEG175.L	0MEG175.X	0MEG175.XP
200	0MEG200.L	0MEG200.X	0MEG200.XP
225	0MEG225.L	0MEG225.X	0MEG225.XP
250	0MEG250.L	0MEG250.X	0MEG250.XP
300	0MEG300.L	0MEG300.X	-
350	0MEG350.L	0MEG350.X	-
400	0MEG400.L	0MEG400.X	-
450	0MEG450.L	0MEG450.X	_
500	0MEG500.L	0MEG500.X	-

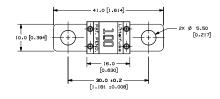
# 2 2 2 2

# MIDI® • 30-200A • Bolt-Down Fuses

Littelfuse patented fuse found on many OEM vehicles. Slo-Blo® feature eliminates nuisance blowing during temporary, short duration overloads. Also available with a clear housing, M6 mounting hole, single mounting hole or silver plating. For details, contact Littelfuse or visit: littelfuse.com/MIDI Voltage Rating Characteristics: 32V AC/DC, Slo-Blo®

# FM Littelfuse SOA MUDI FUST

#### Dimensions MIDI®



CURRENT	BULK 10-PC	BOXED	CARDED
RATING (A)	MATERIAL NUMBER	MATERIAL NUMBER	MATERIAL NUMBER
30	0498030.TXN	_	_
40	0498040.TXN	-	-
50	0498050.TXN	0MID050.X	0MID050.XP
60	0498060.TXN	_	-
70	0498070.TXN	_	_
80	0498080.TXN	0MID080.X	0MID080.XP
100	0498100.TXN	_	_
125	0498125.TXN	-	-
150	0498150.TXN	_	0MID150.XP
200	0498200.TXN	_	_



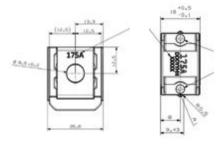
# ZCASE® • 40-600A • Bolt-Down Fuses

Designed for a one bolt connection M6 (125-250A) or M8 (300-600A) and can be used directly on a battery post or busbar connection.

Additional information: littelfuse.com/ZCASE Voltage Rating Characteristics: 32V AC/DC, Slo-Blo®

# Dimensions ZCASE®





CURRENT	BULK 480-PC	BULK 100-PC	CARDED
RATING (A)	MATERIAL NUMBER	MATERIAL NUMBER	MATERIAL NUMBER
40	3298040.Z	3298040.H	_
60	3298060.Z	3298060.H	_
80	3298080.Z	3298080.H	ZCAS080.XP
100	3298100.Z	3298100.H	ZCAS100.XP
125	3298125.Z	3298125.H	ZCAS125.XP
150	3298150.Z	3298150.H	ZCAS150.XP
175	3298175.Z	3298175.H	ZCAS175.XP
200	3298200.Z	3298200.H	ZCAS200.XP
225	3298225.Z	3298225.H	ZCAS225.XP
250	3298250.Z	3298250.H	ZCAS250.XP
300	3298300.ZXSTA	-	-
350	3298350.ZXSTA	_	_
400	3298400.ZXSTA	-	-
500	3298500.ZXSTA	_	_
600	3298600.ZXSTA	_	_

# **Auto Link Fuses**



# PAL Auto Link Fuses

Commonly found on many Japanese and Domestic built vehicles in current ratings up to 140 amperes. Available with female connector, male connector, bent connector and locking female connector. Color coded to indicate amp rating.

Additional information: littelfuse.com/PAL

# **PAL Female Terminal**



	₽€	BOXED	CARDED
COLOR CODE	CURRENT RATING (A)	MATERIAL NUMBER	PACKAGING MATERIAL NUMBER
Blue	20	0PAL020.X	0PAL020.XP
Pink	30	0PAL030.X	0PAL030.XP
Green	40	0PAL040.X	0PAL040.XP
Red	50	0PAL050.X	OPAL050.XP
Yellow	60	0PAL060.X	OPAL060.XP





# PAL MINI® Female Terminal

	COLOR CODE	CURRENT RATING (A)	BOXED	CARDED
			MATERIAL NUMBER	PACKAGING MATERIAL NUMBER
	Pink	30A	0PAL330.X	0PAL330.XP
	Green	40A	OPAL340.X	0PAL340.XP

# **PAL Straight Male Terminal**





	F(E)	BOXED	CARDED
COLOR	CURRENT RATING (A)	MATERIAL NUMBER	PACKAGING MATERIAL NUMBER
Pink	30	0PAL130.X	0PAL130.XP
Yellow	60	0PAL160.X	0PAL160.XP
Black	80	0PAL180.X	0PAL180.XP
Blue	100	0PAL1100X	0PAL1100XP
Gray	120	OPAL1120X	0PAL1120XP





# PAL 9/16" Bent Male Terminal

	₽Ŝ	BOXED	CARDED
COLOR	CURREI	MATERIAL NUMBER	PACKAGING MATERIAL NUMBER
Pink	30	0PAL430.X	0PAL430.XP
Green	40	0PAL440.X	0PAL440.XP
Red	50	0PAL450.X	0PAL450.XP
Black	80	0PAL480.X	0PAL480.XP
Blue	100	0PAL4100X	0PAL4100XP
White	120	_	0PAL4120XP
Purple	140	-	OPAL4140XP
	Pink Green Red Black Blue White	COLOR CODE SINGLE SINGL	COLOR CODE         NEW STATE IN LINUMBER           Pink         30         OPAL430.X           Green         40         OPAL440.X           Red         50         OPAL450.X           Black         80         OPAL480.X           Blue         100         OPAL4100X           White         120         —

# PAL 13/16" Bent Male Terminal









# **PAL Locking Female Terminal**

	CURRENT RATING (A)	BOXED	CARDED
COLOR CODE	CURREI	MATERIAL NUMBER	PACKAGING MATERIAL NUMBER
Brown	25	0PAL525.X	0PAL525.XP
Green	30	0PAL530.X	0PAL530.XP

# Glass Fuses

# AGA (1/4" x 5/8") AGW (1/4" x 7/8")







# AG • Glass Fuses

Originally stood for "all glass." The automotive industry uses the "AG" prefix (AGC, AGW) for most glass fuses. They vary in length, diameter and amperage rating.

Additional information: littelfuse.com/Glass

Voltage Rating: 32V AC/DC, 250V may be substituted

<u> </u>	BOXED	CARDED	
CURREN RATING (	MATERIAL NUMBER	PACKAGING MATERIAL NUMBER	
	AGA (1	AG)	
1	0AGA001.V	0AGA001.VP	
2	0AGA002.V	0AGA002.VP	
3	0AGA003.V	0AGA003.VP	
5	0AGA005.V	0AGA005.VP	
6	0AGA006.V	_	
7.5	0AGA07.5V	-	
10	0AGA010.V	0AGA010.VP	
15	0AGA015.V	0AGA015.VP	
20	0AGA020.V	0AGA020.VP	
25	0AGA025.V	-	
30	0AGA030.V	0AGA030.VP	
	AGW (7	AG)	
1	0AGW001.V	-	
1.5	0AGW01.5V	-	
2.5	0AGW02.5V	_	
3	0AGW003.V	-	
4	0AGW004.V	_	
5	0AGW005.V	0AGW005.VP	
6	0AGW006.V	_	
15	0AGW015.V	0AGW015.VP	
20	0AGW020.V	0AGW020.VP	
30	0AGW030.V	0AGW030.VP	

	DOVED	CARRED	
ΈŒ	BOXED	CARDED	
CURREN RATING (A	MATERIAL NUMBER	PACKAGING MATERIAL NUMBER	
	AGC (3	AG)	
.5	0AGC.500V	-	
1	0AGC001.V	0AGC001.VP	
1.5	0AGC01.5V	0AGC01.5VP	
2	0AGC002.V	0AGC002.VP	
2.5	0AGC02.5V	0AGC02.5VP	
3	0AGC003.V	0AGC003.VP	
4	0AGC004.V	0AGC004.VP	
5	0AGC005.V	0AGC005.VP	
6	0AGC006.V	0AGC006.VP	
7.5	0AGC07.5V	0AGC07.5VP	
8	0AGC008.V	-	
10	0AGC010.V	0AGC010.VP	
15	0AGC015.V	0AGC015.VP	
20	0AGC020.V	0AGC020.VP	
25	0AGC025.V	0AGC025.VP	
30	0AGC030.V	0AGC030.VP	
35	0AGC035.V	0AGC035.VP	

<u>≒</u> €	BOXED	CARDED
CURRENT RATING (A)	MATERIAL NUMBER	PACKAGING MATERIAL NUMBER
	AGU (5	AG)
10	0AGU010.T	_
15	0AGU015.T	-
20	0AGU020.T	-
25	0AGU025.T	-
30	0AGU030.T	_
35	0AGU035.T	-
40	0AGU040.T	0AGU040.VPG
50	0AGU050.T	0AGU050.VPG
60	0AGU060.T	0AGU060.VPG
	AGX (8	AG)
20	_	0AGX020.VP
25	-	0AGX025.VP
30	_	0AGX030.VP





# SFE • Glass Fuses

Glass fuses designed to specifications set by the Society of Fuse Engineers. All are 1/4 inch in diameter, but vary in length according to the ampere rating to ensure accurate fuse replacement.

Voltage Rating: 32V AC/DC, 250V may be substituted

Additional information: littelfuse.com/Glass

	BOXED	CARDED	
CURRENT RATING (A)	MATERIAL NUMBER	PACKAGING MATERIAL NUMBER	
4	OSFE004.V	OSFE004.VP	
6	OSFE006.V	OSFE006.VP	
7.5	0SFE07.5V	OSFE07.5VP	
9	0SFE009.V	OSFE009.VP	
14	0SFE014.V	OSFE014.VP	
20	0SFE020.V	OSFE020.VP	
30	0SFE030.V	OSFE030.VP	





A thermoplastic type, torpedo shaped fuse that can be currently found in many European cars. Consisting of a heat resistant body, the fuse element stretches over the exterior of the body from end to end. The bodies vary in color (by amperage) to ensure proper replacement.

Voltage Rating: 32V AC/DC, 250V may be substituted Additional information: littelfuse.com/Glass

	CURRENT RATING (A)	BOXED	CARDED
		MATERIAL NUMBER	PACKAGING MATERIAL NUMBER
	5	0GBC005.V	_
	8	0GBC008.V	0GBC008.VP
	16	0GBC016.V	0GBC016.VP
	25	0GBC025.V	0GBC025.VP

# Glass and Ceramic Fuses



A complete line of 3AG 1" x 1-1/4" fuses designed for battery chargers, diagnostic equipment, appliances and sophisticated electronic equipment.

Additional information: littelfuse.com/Glass

# 313 Series • Indicating 3AG Slo-Blo® Glass Fuses

Littelfuse patented design indicating fuse instantly shows whether fuse is blown through discoloration of the glass body. Reduces downtime by eliminating time consuming circuit testing and guesswork. This unique design offers the same characteristics as the standard 3AG Slo-Blo 313 fuse.

Approvals: UL listed: 1/2 - 8A, UL Recognized: 10A, CSA Certified: 1/2 - 8A.

CURRENT RATING	VOLTAGE RATING	PART NUMBER 5-PC	DESCRIPTION
1/2A	250V	0313.500VXIDP	Indicating 3AG Slo-Blo
1A	250V	0313001.VXIDP	Indicating 3AG Slo-Blo
1-1/2A	250V	031301.5VXIDP	Indicating 3AG Slo-Blo
2A	250V	0313002.VXIDP	Indicating 3AG Slo-Blo
3A	250V	0313003.VXIDP	Indicating 3AG Slo-Blo
4A	250V	0313004.VXIDP	Indicating 3AG Slo-Blo
5A	250V	0313005.VXIDP	Indicating 3AG Slo-Blo
6-1/4A	250V	03136.25VXIDP	Indicating 3AG Slo-Blo
7A	250V	0313007.VXIDP	Indicating 3AG Slo-Blo
A8	250V	0313008.VXIDP	Indicating 3AG Slo-Blo
10A	32V	0313010.VXIDP	Indicating 3AG Slo-Blo

# 312 Series • Fast-Acting 3AG Glass Fuses

Fast-acting protection of electronic equipment and appliances. The circuit protection standard for cost effective reliability and performance.

Approvals: UL listed: 1/2 – 8A, UL Recognized: 10A, CSA Certified: 1/2 – 8A.

CURRENT RATING	VOLTAGE RATING	PART NUMBER 5-PC	DESCRIPTION
1/4A	250V	0312.250VXP	3AG Fast-Acting
1/2A	250V	0312.500VXP	3AG Fast-Acting
3/4A	250V	0312.750VXP	3AG Fast-Acting
1A	250V	0312001.VXP	3AG Fast-Acting
1-1/4A	250V	03121.25VXP	3AG Fast-Acting
1-1/2A	250V	031201.5VXP	3AG Fast-Acting
2A	250V	0312002.VXP	3AG Fast-Acting
2-1/2A	250V	031202.5VXP	3AG Fast-Acting
3A	250V	0312003.VXP	3AG Fast-Acting
4A	250V	0312004.VXP	3AG Fast-Acting
5A	250V	0312005.VXP	3AG Fast-Acting
6A	250V	0312006.VXP	3AG Fast-Acting
7A	250V	0312007.VXP	3AG Fast-Acting
8A	250V	0312008.VXP	3AG Fast-Acting
10A	250V	0312010.VXP	3AG Fast-Acting

# 313 Series • 3AG Slo-Blo® Glass Fuses

3AG (313) series Slo-Blo® fuses have a time delay in the overload range, which provides superior protection for inductive loads such as motors, transformers and solenoids.

Approvals: UL listed: 1/2 – 8A, UL Recognized: 10A – 30A, CSA, Certified: 1/2 – 8A.

CURRENT RATING	VOLTAGE RATING	PART NUMBER 5-PC	DESCRIPTION
1/4A	250V	0313.250VXP	3AG Slo-Blo
1/2A	250V	0313.500VXP	3AG Slo-Blo
3/4A	250V	0313.750VXP	3AG Slo-Blo
1A	250V	0313001.VXP	3AG Slo-Blo
1-1/2A	250V	031201.5VXP	3AG Slo-Blo
2A	250V	0313002.VXP	3AG Slo-Blo
2-1/2A	250V	031302.5VXP	3AG Slo-Blo
3A	250V	0313003.VXP	3AG Slo-Blo
4A	250V	0313004.VXP	3AG Slo-Blo
5A	250V	0313005.VXP	3AG Slo-Blo
6-1/4A	250V	03136.25VXP	3AG Slo-Blo
8A	250V	0313008.VXP	3AG Slo-Blo
10A	32V	0313010.VXP	3AG Slo-Blo
15A	32V	0313015.VXP	3AG Slo-Blo

# Fast-Acting 3AB Slo-Blo® Ceramic Fuses

Ceramic body construction permits higher interrupting and voltage ratings. Ideal for applications where high current loads are expected.

Approvals: UL listed and CSA Certified: 1/8 - 15A, UL Recognized: 20 - 30A.

CURRENT RATING	VOLTAGE RATING	PART NUMBER 5-PC	DESCRIPTION
10A	250V	0314010.VXP	3AB Fast-Acting
15A	250V	0314015.VXP	3AB Fast-Acting
20A	250V	0314020.VXP	3AB Fast-Acting
15A	250V	0326015.VXP	3AB Slo-Blo

### 8AG Normal-Blo Glass Fuses

8AG (362) series Normal-Blo fuses are smaller in size (1/4"  $\times$  1") and are designed to be used where space limitations prevent the use of 3AG fuses. Approvals: UL listed: 1/8 – 5A, CSA Certified: 1/4 – 5A.

CURRENT RATING	VOLTAGE RATING	PART NUMBER 5-PC	DESCRIPTION
2A	32V	0362002.VXP	8AG Normal-Blo
5A	32V	0362005.VXP	8AG Normal-Blo

# Specialty Fuse Products

# CNNe, CNN, CNL Forklift Type Fuses

CNNe fuses are rated for applications up to 80V DC. As fork lift trucks voltages increase, circuit protection needs to be rated higher to handle the increased voltage. The 80V CNN\_E and 48V CNN are considered very fast-acting for quicker reaction time, the 32V CNL fuses are fast-acting.

Voltage Rating: CNL: 32V DC / 32V AC
 CNN: 40V DC / 135V AC

CNN: 48V DC / 125V AC CNNe: 80V DC / 125V AC

Ampere Range: 10-800AInterrupting Rating: 2,500AMaximum Torque: 90 lbs

Download additional information: littelfuse.com/CNN



PART N	DC	
MATERIAL#	CATALOG #	>
0CNN035E.V	CNN035E	80
OCNN040E.V	CNN040E	80
OCNN050E.V	CNN050E	80
OCNN060E.V	CNN060E	80
OCNN080E.V	CNN080E	80
OCNN090E.V	CNN090E	80
0CNN100E.V	CNN100E	80
0CNN125E.V	CNN125E	80
0CNN150E.V	CNN150E	80
0CNN175E.V	CNN175E	80
OCNN200E.V	CNN200E	80
0CNN225E.V	CNN225E	80
OCNN250E.V	CNN250E	80
OCNN275E.V	CNN275E	80
0CNN300E.V	CNN300E	80
0CNN325E.V	CNN325E	80
0CNN350E.V	CNN350E	80
0CNN400E.V	CNN400E	80
OCNN500E.V	CNN500E	80
OCNN600E.V	CNN600E	80
OCNN700E.V	CNN700E	80
0CNN800E.V	CNN800E	80

PART N	OG					
MATERIAL#	CATALOG#	>				
0CNN010.V	CNN010	48				
0CNN035.V	CNN035	48				
0CNN040.V	CNN040	48				
0CNN050.V	CNN050	48				
0CNN060.V	CNN060	48				
0CNN080.V	CNN080	48				
0CNN090.V	CNN090	48				
0CNN100.V	CNN100	48				
0CNN125.V	CNN125	48				
0CNN150.V	CNN150	48				
0CNN175.V	CNN175	48				
0CNN200.V	CNN200	48				
0CNN225.V	CNN225	48				
0CNN250.V	CNN250	48				
0CNN275.V	CNN275	48				
0CNN300.V	CNN300	48				
0CNN325.V	CNN325	48				
0CNN350.V	CNN350	48				
0CNN400.V	CNN400	48				
0CNN500.V	CNN500	48				
0CNN600.V	CNN600	48				
0CNN700.V	CNN700	48				
0CNN800.V	CNN800	48				

PART N	V DC					
MATERIAL#	CATALOG#	>				
0CNL035.V	CNL035	32				
0CNL040.V	CNL040	32				
0CNL050.V	CNL050	32				
0CNL060.V	CNL060	32				
0CNL080.V	CNL080	32				
0CNL100.V	CNL100	32				
0CNL125.V	CNL125	32				
0CNL150.V	CNL150	32				
0CNL175.V	CNL175	32				
0CNL200.V	CNL200	32				
0CNL250.V	CNL250	32				
0CNL275.V	CNL275	32				
0CNL300.V	CNL300	32				
0CNL325.V	CNL325	32				
0CNL350.V	CNL350	32				
0CNL400.V	CNL400	32				
0CNL500.V	CNL500	32				



# 160/300V DC • 1-1200A • UL Class T • JLLN & JLLS Series Fuses

• Voltage Rating: JLLN: 160V DC (1-60A) • 125V DC (70-1200A except 900A)

JLLS: 300V DC (1-1200A)

Download technical information at: littelfuse.com/JLLN or littelfuse.com/JLLS



CURRENT	JLLN JLLS		PACK	CURRENT	JLLN		JLLS		PACK		
RATING (A)	V DC	MATERIAL NUMBER	V DC	MATERIAL NUMBER	SIZE	RATING (A)	V DC	MATERIAL NUMBER	V DC	MATERIAL NUMBER	SIZE
1	160	JLLN001.T	300	JLLS001.T	10	125	125	JLLN125.X	300	JLLS125.X	1
2	160	JLLN002.T	300	JLLS002.T	10	150	125	JLLN150.X	300	JLLS150.X	1
3	160	JLLN003.T	300	JLLS003.T	10	175	125	JLLN175.X	300	JLLS175.X	1
6	160	JLLN006.T	300	JLLS006.T	10	200	125	JLLN200.X	300	JLLS200.X	1
10	160	JLLN010.T	300	JLLS010.T	10	225	125	JLLN225.X	300	JLLS225.X	1
15	160	JLLN015.T	300	JLLS015.T	10	250	125	JLLN250.X	300	JLLS250.X	1
20	160	JLLN020.T	300	JLLS020.T	10	300	125	JLLN300.X	300	JLLS300.X	1
25	160	JLLN025.T	300	JLLS025.T	10	350	125	JLLN350.X	300	JLLS350.X	1
30	160	JLLN030.T	300	JLLS030.T	10	400	125	JLLN400.X	300	JLLS400.X	1
35	160	JLLN035.T	300	JLLS035.T	10	450	125	JLLN450.X	300	JLLS450.X	1
40	160	JLLN040.T	300	JLLS040.T	10	500	125	JLLN500.X	300	JLLS500.X	1
45	160	JLLN045.T	300	JLLS045.T	10	600	125	JLLN600.X	300	JLLS600.X	1
50	160	JLLN050.T	300	JLLS050.T	10	700	125	JLLN700.X	300	JLLS700.X	1
60	160	JLLN060.T	300	JLLS060.T	10	800	125	JLLN800.X	300	JLLS800.X	1
70	125	JLLN070.V	300	JLLS070.V	5	900	_	_	300	JLLS900.X	1
80	125	JLLN080.V	300	JLLS080.V	5	1000	125	JLLN1000X	300	JLLS1000X	1
90	125	JLLN090.V	300	JLLS090.V	5	1100	125	JLLN1100X	300	JLLS1100X	1
100	125	JLLN100.V	300	JLLS100.V	5	1200	125	JLLN1200X	300	JLLS1200X	1
110	125	JLLN110.X	300	JLLS110.X	1						







# Honda, Volkswagen and Universal Fusible Links

**Honda** fusible links are OEM replacement fusible link bar for Honda Civics. Available in

Volkswagen
Universal

45, 55 & 65A. Carded merchandise only available in 3 piece assortment 094413.

fusible links available in 30, 40, 50, 60, 80, 110, 150 & 175 amp fuse bars.

fusible links are OEM replacement fusible link bars. Available in 30, 50, 80 & 100A.

CARDED P.	ART NUMBER	DESCRIPTION
MATERIAL NUMBER	CATALOG NUMBER	DESCRIPTION
00940413ZP	094413	Honda Fusible Link Assortment
00940402ZP	0940402	Volkswagen Fusible Link Assortment
0FLC014.XP	FLC14BP	Fusible Link 14 AWG
0FLW014.XP	FLW14BP	Fusible Link 14 AWG with Terminals
0FLW016.XP	FLW16BP	Fusible Link 16 AWG with Terminals

# Value Pack Kits

The Littelfuse Value Packs contain a complete assortment of OEM fuses. Value Packs give you the tools for the protection you need — when and where you need it! The Ultimate fuse kit for home and repair shop comes in a clear plastic, reusable package.







MATERIAL NUMBER	CATALOG NUMBER	DESCRIPTION
00940400Z	094400	ATO Super Value Pack 40pc
00940462Z	094462	MINI Super Value Pack 40pc
00940475Z	094475	ATO , MINI, MAXI Super Value Pack 21pc
00940550Z	094550	MINI/JCASE Super Value Pack 29pc
00940554Z	-	Low Profile MINI / Low Profile JCASE Super Value Pack 30pc
00940557ZXA	-	AGC Glass Super Value Pack 40pc
00940566ZXA	-	MICRO2/MICRO3 Super Value Pack 60pc

# **Fuse Assortment Kits**

Littelfuse assortments contain a variety of a specific fuse type in assorted amperages.





MATERIAL NUMBER	CATALOG NUMBER	DESCRIPTION	CONTENTS
00940133ZP	94133	European Fuse Assortment	2 each: GBC 8A, 16A Fuses & 1 each: GBC 25 A
00940134ZP	94134	British Fuse Assortment	1 each: AGC 7.5A, 15A, 20A (SFE 20) 1 each: 03000128M Amp Fuses
00940135ZP	94135	Japanese Fuse Assortment	1 each: AGC 5A, 10A, 15A, 20A (SFE 20), 30A Fuses
00940154ZP	94154	American Fuse Assortment	1 each: AGC 10A, 15A, 30A & 1 each: SFE 9A, 14A, 20A Fuses
00940189ZP	94189	Cellular Fuse Assortment	1 each: AGC 1.5A, 3A Fuses & 3 each: AGC 2A Fuses
00940202ZP	94202	ATO Fuse Assortment 6pc	1 each: ATO 5A, 10A, 15A, 20A, 25A, 30A Fuses
00940301ZP	94301	Japanese ATO Fuse Assortment	1 each: ATO 5A, 7.5A, 10A, 15A, 20A Fuses
00940362ZP	94362	MINI Fuse Assortment	1 each: MINI 3A, 5A, 7.5A, 10A, 15A, 20A, 25A, 30A
00940408ZP	94408	Computer Fuse Assortment	1 each: AGC .5A Fuses & 2 each: AGC 1A, 2A Fuses
00940506ZP	94506	Low Profile MINI Fuse Assortment	1 each: LMIN 7.5A, 10A, 15A, 20A, 25A, 30A Fuses
00940558ZPA	94558	MICRO2 Fuse Assortment	1 each: MICRO2 5A, 10A, 15A, 20A, 25A Fuses
00940559ZPA	94559	MCASE Fuse Assortment	1 each: 15A, 20A, 25A, 30A, 40A Fuses
0AGA0001ZP	AGA1ZP	AGA Glass Fuse Assortment	1 each: AGA 1A, 2A, 3A, 5A, 7.5A, 10A, 15A, 20A, 25A, 30A Fuses
0AGC0001ZP	AGC1ZP	AGC Glass Fuse Assortment	1 each: AGC 1A, 2A, 2.5A, 3A, 4A, 5A, 6A, 7.5A, 8A, 10A, 15A, 20A, 25A, 30A, 35A Fuses
0AGW0001ZP	AGW1ZP	AGW/AGX Glass Fuse Assortment	1 each: AGW 3A, 4A, 5A, 15A, 20A, 30A Fuses 1 each: AGX 3A, 20A, 25A, 30A Fuses
OSFE0001ZP	SFE1ZP	SFE Glass Fuse Assortment	1 each: SFE 4A, 6A, 7.5A, 9A Fuses & 2 each: 14A, 20A, 30A Fuses
MATERIAL NUMBER	CATALOG NUMBER	DESCRIPTION	CONTENTS
00940202ZPGL0	10-1008	ATO SmartGlow Assortment 5 pack	1 each: ATO 10A, 15A, 20A, 25A, 30A Fuses
00940362ZPGL0	11-1008	MINI SmartGlow Assortment 5 pack	1 each: MINI 10A, 15A, 20A, 25A, 30A Fuses
00940400ZGL0	14-0000	ATO SmartGlow Assortment 42 pack	7 each: ATO GLO 5A, 10A, 15A, 20A, 25A, 30A Fuses
00940462ZGL0	15-0000	MINI SmartGlow Assortment 36 pack	6 each: MINI GLO 5A, 10A, 15A, 20A, 25A, 30A Fuses
00940555ZPGL0	-	ATO SmartGlow Assortment 5 pack w/ Flashlight	1 each: ATO GLO 10A, 15A, 20A, 25A, 30A Fuses & (1) MINI Keychain LED Flashlight
00940556ZPGL0	094556	MINI SmartGlow Assortment 5 Pack w/ Flashlight	1 each: MINI GLO 10A, 15A, 20A, 25A, 30A Fuses & (1) MINI Keychain LED Flashlight
0AGC0001ZPGL0	16-1008	AGC Glass Assortment 5 pack	1 each: AGC 5A, 10A, 15A, 20A, 30A Fuses



OSFE0001ZPGLO



# **Emergency Kits**

Available in OEM ATO and MINI fuse versions. The Littelfuse Emergency Diagnostic Fuse Kits are ideal for the glove box or trunk offering instant protection in the garage or on the road. Contains the most popular amperages.

Includes roadside tester/puller that tests, removes and installs fuses. Has its own power source that allows it to operate with or without voltage to a maximum of 24V DC.



MATERIAL NUMBER	CATALOG NUMBER	DESCRIPTION	CONTENTS
00940363ZP	094363	MINI Emergency Fuse Kit	1 each: MINI 3A, 5A, 7.5A, 10A, 15A, 20A, 25A, 30A Fuses (1) Puller
00940365ZP	094365	Motorcycle Glass Emergency Kit	1 each: AGX 5A, 10A, 15A, 20A Fuses 2 each: AGX 8A Fuses (1) Puller
00940366ZP	094366	Motorcycle ATO Emergency Kit	1 each: ATO 5A, 7.5A, 10A, 15A, 20A Fuses (1) Puller
00940367ZP	094367	American Glass Emergency Kit	1 each: SFE 9A, 14A, 20A 1 each: AGC 5A, 15A, 30A Fuses (1) Puller
00940368ZP	094368	European GBC Emergency Kit	1 each: GBC 5A, 16A, 25A Fuses 2 each: GBC 8A Fuses (1) Puller
00940369ZP	094369	Japanese Glass Emergency Kit	1 each: AGC 5A, 10A, 15A, 20A, 30A Fuses (1) Puller
00940370ZP	094370	ATO Emergency Kit	1 each: ATO 5A, 10A, 15A, 20A, 25A, 30A Fuses (1) Puller
00940418ZP	094418	ATO Emergency Diagnostic Kit	1 each: ATO 5A, 10A, 15A, 20A, 25A, 30A Fuses (1) ATO Puller
00940419ZP	094419	Glass Emergency Fuse Kit	1 each: AGC 7.5, 15A, 20A, 25A, 30A (1) Glass Puller
00940461ZP	094461	MINI Emergency Diagnostic Kit	1 each: MINI 3A, 4A, 7.5A, 10A, 15A, 20A, 25A, 30A Fuses (1) ATO/MINI Tester/Puller
00940479ZP	094479	ATO/MINI Emergency Diagnostic Kit	1 each: ATO 5A, 10A, 15A, 20A, 25A, 30A Fuses 1 each: MINI 3A, 5A, 7.5A, 10A, 15A, 20A, 25A, 30A Fuses (1) Puller
00940441ZP	094441	LP MINI Emergency Fuse Kit	1 each: LP MINI 2A, 5A, 7.5A, 10A, 15A, 20A, 25A, 30A Fuses, (1) Puller
00940442ZP	094442	MCASE, MICRO2, MICRO3 Emergency Kit	1 each: MCASE 15A, 20A, 25A, 30A, 40A Fuses, (1) MCase Puller 1 each: MICRO2 5A, 7.5A, 10A, 15A, 20A, 25A, 30A Fuses 1 each: MICRO3 5A, 7.5A, 10A, 15A Fuses, (1) MICRO Puller
00940561ZPA	094561	OEM Emergency Kit - GM	1 each: MINI 7.5A, 25A, 30A Fuses 1 each: LP MINI 10A, 15A Fuses 1 each: JCASE 20A, 30A, 40A, 50A Fuses 1 each: LPJCASE 30A, 40A Fuses 2 each: MINI 20A Fuses 3 each: MINI 10A, 15A Fuses
00940562ZPA	094562	OEM Emergency Kit - Ford	1 each: MINI 7.5A, 25A, 30A Fuses 1 each: LP MINI 10A, 15A Fuses 1 each: JCASE 20A, 30A, 40A, 50A Fuses 1 each: LPJCASE 30A, 40A Fuses 2 each: MINI 20A Fuses 3 each: MINI 10A, 15A Fuses
00940563ZPA	094563	OEM Emergency Kit - Chrysler/Dodge/Jeep	1 each: MINI 7.5A, 25A, 30A Fuses 1 each: JCASE 20A, 30A, 40A, 50A Fuses 2 each: MINI 20A Fuses 3 each: MINI 10A, 15A Fuses





# **Commercial Assortments**

Littelfuse Commercial Assortments cover all of the professional technician's circuit protection needs. Littelfuse offers the most comprehensive circuit protection kits on the market today addressing the needs of the Professional Service Center and Road Service Operation with genuine Littelfuse OEM fuses. Littelfuse Commercial Assortments are designed for the professional installer who needs a larger quantity and variety of fuses at the point of installation. Assortments are packaged in tough plastic storage containers perfect for the parts drawer, tool box, under counter or road service vehicle.

Additional information: littelfuse.com/KitAssortments





ATO® Fuse **80 Piece Commercial Assortment** 

ŒD	MATERIAL NUMBER	CATALOG NUMBER	CONTENT
CARI	00940409Z	094409	ATO (10-pc): 3A, 5A, 7.5A, 10A, 15A, 20A, 25A, 30A



	MATERIAL NUMBER	CATALOG NUMBER	CONTENT
CARDED	00940422Z	094422	ATO (10-pc): 15A, 20A, 25A, 30A MINI (10-pc): 15A, 20A, 25A, 30A (1) Puller



ED	MATERIAL NUMBER	CATALOG NUMBER	CONTENT
CARDE	00940551Z	094551	MINI (10-pc): 3A, 5A, 7.5A, 10A, 15A, 20A, 25A, 30A



e	MATERIAL NUMBER	CATALOG NUMBER	CONTENT
CARDE	00940552Z	094552	LPMINI (10-pc): 3A, 5A, 7.5A, 10A, 15A, 20A, 25A, 30A



# JCASE® Fuse **10 Piece Commercial Assortment**

-			
	MATERIAL NUMBER	CATALOG NUMBER	CONTENT
CARDED	00940480Z	094480	JCASE (2-pc): 20A, 40A, 50A JCASE (3-pc): 30A - JCASE (1-pc): 60A (1) Puller



# MICRO2® Fuse **70 Piece Commercial Assortment**

Ω	MATERIAL NUMBER	CATALOG NUMBER	CONTENT
CARDE	00940560ZXA	00940560	MICRO2 (10): 5A, 7.5A, 10A, 15A, 20A, 25A, 30A







# MICRO2® MICRO3® MCASE® Fuse 135 Piece Commercial Assortment

_	MATERIAL NUMBER	CATALOG NUMBER	CONTENT
CARDED	00940570ZXA	00940570	MICRO2 (10): 5A, 7.5A, 10A, 15A, 20A, 25A, 30A MICRO3 (10): 5A, 7.5A, 10, 15A MCASE (5): 15A, 20A, 25A, 30A, 40A



# **MCASE®** Fuse **80 Piece Commercial Assortment**

Ω	MATERIAL NUMBER	CATALOG NUMBER	CONTENT
CARDE	00940565ZXA	00940565	MCASE (20): 15A, 20A, 25A, 30A, 40A



# **Low Profile JCASE® Fuse 16 Piece Commercial Assortment**

0	MATERIAL NUMBER	CATALOG NUMBER	CONTENT
CARDE	00940553Z	094553	LPJCASE (4-pc): 20A, 30A, 40A LPJCASE (2-pc): 50A, 60A (1) Puller



# **Smart Glow Commercial Assortments**

Littelfuse Commercial Assortments cover the professional technician's circuit protection needs including Smart Glow style fuses. Available in ATO and MINI fuse styles the assortments are packaged in tough plastic storage containers perfect for the parts drawer, tool box, under counter or road service vehicle.

Additional information: littelfuse.com/KitAssortments





# **Smart Glow ATO® Blade Fuse 80 Piece Commercial Assortment**

	MATERIAL NUMBER	CONTENT
CARDED	00940509ZXGL0A	ATO (10-pc): 3A, 5A, 7.5A, 10A, 15A, 20A, 25A, 30A



# Smart Glow MINI® Blade Fuse **80 Piece Commercial Assortment**

	MATERIAL NUMBER	CONTENT
CARDED	00940510ZXGLOA	MINI (10-pc): 3A, 5A, 7.5A, 10A, 15A, 20A, 25A, 30A



# **Professional Fuse Caddy**

Provides a complete assortment designed to meet the professional installer's on-the-road fuse needs. Contains 180 of the most popular fuses and installation tools (includes ATO®/ MINI® Tester/ Puller) needed to service passenger cars and light trucks, heavy and medium trucks and buses.

Comes in compact handy storage box perfect for the on-the-road vehicle.

Additional information: littelfuse.com/KitAssortments

	MATERIAL NUMBER	CATALOG NUMBER	CONTENT
CARDED	00940396Z	094396	ATO (5-pc): 3A, 5A, 7.5A - ATO (10-pc): 10A, 25A - ATO (15-pc): 15A, 20A, 20A MINI (5-pc): 2A, 3A, 4A, 5A, 7.5A, 10A, 15A, 20A, 25A, 30A AGC (5-pc): 5A, 10A, 15A, 20A, 25A, 30A SFE (5-pc): 14A, 20A, 30A MAXI (1-pc): 20A, 30A, 40A, 50A, 60A (1) Fuse Tester and Puller (1) Tri-puller™ (1) MAXI Fuse Puller



# Red Box™

Designed by Littelfuse, the kit features the exact OEM parts used for the glass, ATO, MINI, LP MINI, MAXI, PAL, JCASE, LP JCASE, MCASE, MICRO2 and MICRO3 fuses installed on over 98% of the cars, vans, light trucks and SUV's on the road today. All come packed inside one compact, portable, organized carrying case. With Red Box, your days of wasting valuable shelf space on redundant part numbers is over. Over 500 fuses inside Red Box meet over 98% of the market's circuit protection needs, giving you more coverage and more profit with a lot less inventory.

Additional information: littelfuse.com/RedBox

#### KIT Professional Installer Case

MATERIAL

NUMBER 0RB0X001Z

LMIN005.V

LMIN07.5V

LMIN010.V

LMIN015.V

LMIN020.V

LMIN025.V

LMIN030.V

00970038Z

# KIT Professional Installer Case (no Glass with Module 5)

# KIT Professional Installer Case (no Glass with Module 6)

# MATERIAL NUMBER

# Glass Module (Module 5)

MATERIAL NUMBER	CATALOG NUMBER	MATERIAL NUMBER	CATALOG NUMBER
0RED0B0XZ	REDBOX	0RED0B0XZXNG	REDBOXNG

CATALOG NUMBER

RB0X1

5A LOW PROFILE MINI FUSE

7.5A LOW PROFILE MINI FUSE

10A LOW PROFILE MINI FUSE

15A LOW PROFILE MINI FUSE

20A LOW PROFILE MINI FUSE

25A LOW PROFILE MINI FUSE

30A LOW PROFILE MINI FUSE

ATO/MINI PULLER (WHITE)

Low Profile MINI® Module (Module 1)

ır	ASF® Module (	Modulo 2\
	REDBOXNG	OREDOBOXZXNGA

	JCASE® IVIOQUIE (Module 2)				
		MATERIAL NUMBER	CATALOG NUMBER		
		0RB0X002Z	RB0X2		
	5	JCAS020.V	JCASE 32V S/B BOX 20A	2	
	10	JCAS030.V	JCASE 32V S/B BOX 30A	2	
	10	JCAS040.V	JCASE 32V S/B BOX 40A	2	
	10	JCAS050.V	JCASE 32V S/B BOX 50A	2	
	5	JCAS060.V	JCASE 32V S/B BOX 60A	2	
	5	00970053Z	JCASE PULLER	1	
	10				

MATERIAL NUMBER	CATALOG NUMBER	
ORBOX005Z	RB0X5	
0AGC001.V	AGC GLASS BOX 1A	10
0AGC002.V	AGC GLASS BOX 2A	10
0AGC003.V	AGC GLASS BOX 3A	10
0AGC004.V	AGC GLASS BOX 4A	10
0AGC005.V	AGC GLASS BOX 5A	10
0AGC006.V	AGC GLASS BOX 6A	10
0AGC007.5V	AGC GLASS BOX 7.5A	10
0AGC010.V	AGC GLASS BOX 10A	10
0AGC015.V	AGC GLASS BOX 15A	10
0AGC020.V	AGC GLASS BOX 20A	10
0AGC025.V	AGC GLASS BOX 25A	10
0AGC030.V	AGC GLASS BOX 30A	10
0AGW030.V	AGW GLASS BOX 30A	10
0AGX030.V	AGX GLASS BOX 30A	10
0SFE004.V	SFE GLASS BOX 4A	10
0SFE009.V	SFE GLASS BOX 9A	10
0SFE014.V	SFE GLASS BOX 14A	10
0SFE020.V	SFE GLASS BOX 20A	10
0SFE030.V	SFE GLASS BOX 30A	10
	Puller Tester	1

#### Blade Fuse Module (Module 3)

# PAL Module (Module 4)

0PAL530.X

MATERIAL NUMBER	CATALOG NUMBER	
0RB0X003Z	RBOX3	
0AT0005.V	ATO BLADE FUSE BOX 5A	10
0AT007.5V	ATO BLADE FUSE BOX 7.5A	10
0AT0010.V	ATO BLADE FUSE BOX 10A	25
0AT0015.V	ATO BLADE FUSE BOX 15A	25
0AT0020.V	ATO BLADE FUSE BOX 20A	25
0AT0025.V	ATO BLADE FUSE BOX 25A	25
0AT0030.V	ATO BLADE FUSE BOX 30A	25
0AT0040.V	ATO BLADE FUSE BOX 40A	10
0MIN005.V	MINI BLADE FUSE BOX 5A	10
0MIN07.5V	MINI BLADE FUSE BOX 7.5A	10
0MIN010.V	MINI BLADE FUSE BOX 10A	20
0MIN015.V	MINI BLADE FUSE BOX 15A	20
0MIN020.V	MINI BLADE FUSE BOX 20A	20
0MIN025.V	MINI BLADE FUSE BOX 25A	10
0MIN030.V	MINI BLADE FUSE BOX 30A	10
0MAX020.V	MAXI BLADE BOX 20A	2
0MAX030.V	MAXI BLADE BOX 30A	2
0MAX040.V	MAXI BLADE BOX 40A	2
0MAX050.V	MAXI BLADE BOX 50A	2
0MAX060.V	MAXI BLADE BOX 60A	2
0MAX070.V	MAXI BLADE BOX 70A	1
0MAX080.V	MAXI BLADE BOX 80A	1
00970019X	FUSE TESTER AND PULLER BOX	1
00970038Z	ATO/MINI PULLER ( WHITE )	1
00970026N	MAXI FUSE PULLER BOX	1
FHAC0002Z	ATO HD INLINE FUSE HOLDER BOX	1

MATERIAL NUMBER	CATALOG NUMBER	
ORBOX004Z	RB0X4	
OPAL020.X	FEMALE TERM BOX 20A	1
0PAL030.X	FEMALE TERM BOX 30A	1
0PAL040.X	FEMALE TERM BOX 40A	1
0PAL050.X	FEMALE TERM BOX 50A	1
0PAL060.X	FEMALE TERM BOX 60A	1
0PAL130.X	STRAIGHT MALE TERM BOX 30A	1
0PAL160.X	STRAIGHT MALE TERM BOX 60A	1
0PAL180.X	STRAIGHT MALE TERM BOX 80A	1
0PAL1100.X	STRAIGHT MALE TERM BOX 100A	1
0PAL1120.X	STRAIGHT MALE TERM BOX 120A	1
0PAL230.X	13/16" BENT MALE TERM BOX 30A	1
0PAL240.X	13/16" BENT MALE TERM BOX 40A	1
0PAL250.X	13/16" BENT MALE TERM BOX 50A	1
0PAL260.X	13/16" BENT MALE TERM BOX 60A	1
0PAL270.X	13/16" BENT MALE TERM BOX 70A	1
0PAL280.X	13/16" BENT MALE TERM BOX 80A	1
0PAL2100.X	13/16" BENT MALE TERM BOX 100A	1
0PAL2120.X	13/16" BENT MALE TERM BOX 120A	1
0PAL330.X	MINI FEMALE TERM BOX 30A	1
0PAL340.X	MINI FEMALE TERM BOX 40A	1
0PAL430.X	9/16" BENT MALE TERM BOX 30A	1
OPAL440.X	9/16" BENT MALE TERM BOX 40A	1
0PAL450.X	9/16" BENT MALE TERM BOX 50A	1
OPAL480.X	9/16" BENT MALE TERM BOX 80A	1
0PAL4100.X	9/16" BENT MALE TERM BOX 100A	1
0PAL525.X	LOCKING FEMALE TERM BOX 25A	1

LOCKING FEMALE TERM BOX 30A

# MICRO2®, MICRO3®, MCase®, Low Profile JCASE® Module (Module 6)

MATERIAL NUMBER	CATALOG NUMBER	
ORBOX006Z	RBOX6	
MIC2005.V	MICRO2 Fuse 5A	10
MIC207.5V	MICRO2 Fuse 7.5A	10
MIC2010.V	MICRO2 Fuse 10A	10
MIC2015.V	MICRO2 Fuse 15A	10
MIC2020.V	MICRO2 Fuse 20A	10
MIC2025.V	MICRO2 Fuse 25A	10
MIC3005.V	MICRO3 Fuse 5A	10
MIC307.5V	MICRO3 Fuse 7.5A	10
MIC3010.V	MICRO3 Fuse 10A	10
MCAS020.V	MCASE Fuse 20A	10
MCAS025.V	MCASE Fuse 25A	10
MCAS030.V	MCASE Fuse 30A	10
MCAS040.V	MCASE Fuse 40A	10
LJCA020.V	LOW PROFILE JCASE 20A	10
LJCA025.V	LOW PROFILE JCASE 25A	10
LJCA030.V	LOW PROFILE JCASE 30A	10
LJCA040.V	LOW PROFILE JCASE 40A	10
LJCA050.V	LOW PROFILE JCASE 50A	10
LJCA060.V	LOW PROFILE JCASE 60A	10

MINI HD INLINE FUSE HOLDER BOX

0FHM0002Z

# Modular Rack Systems

The new MRS Modular Rack System is a flexible offering of fuses that can be ordered based on your needs. Each rack is sold individually and can be locked together to sit on a counter, or wall mounted. They are also available as a complete kit. Size charts, and color identification charts are included to serve as a guide for easy identification and replacement.





OMRS0007ZXA

MATERIAL NUMBER	CATALOG NUMBER	DESCRIPTION	CONTENTS				
0MRS0001Z	MRS1	ATO Modular Rack System	See Table Below				
0MRS0002Z	MRS2	MINI-MAXI Modular Rack System	See Table Below				
0MRS0003Z	MRS3	Glass Modular Rack System	See Table Below				
0MRS0004Z	MRS4	PAL / MEGA Modular Rack System	See Table Below				
0MRS0005Z	MRS5	PAL / JCASE Modular Rack System	See Table Below				
0MRS0006Z	MRS6	ATO / MINI Assortments Modular Rack System	See Table Below				
0MRS0007Z	MRS7	Complete Modular Rack System - 6 Racks	MRS 1, 2, 3, 4, 5 & 6 - See Table Below				
0MRS0007ZXA	MRS7A	Complete Modular Rack System - 7 Racks	MRS 1, 2, 3, 4, 5, 6 & 9 - See Table Below				
0MRS0009ZXA	MRS9	ACS / MICRO2 / MICRO3 / MCASE Modular Rack System	See Table Below				
0MRS0200Z	MRS200	ATO / MINI / MAXI Modular Rack System	MRS Racks 1 & 2 (Assembled)				
0MRS0300Z MRS300		ATO / MINI / MAXI / Glass Modular Rack System	MRS Racks 1, 2 & 3 (Assembled)				

# Modular Rack Systems Part Number Contents

MATERIAL NUMBER	0MRS0001Z	0MRS0002Z	0MRS	0003Z	0MRS0004Z	0MRS	0005Z	0MRS0006Z	0MRS0009ZXA					
CATALOG NUMBER	MRS1	MRS2	MR	S3	MRS4	MF	RS5	MRS6	MRS9					
FUSE TYPE	AT0	MINI / MAXI	GLASS/0	CERAMIC	PAL / MEGA	PAL/JCASE		PAL / JCASE		PAL / JCASE		ATO / MINI ASSORTMENTS	MICRO2/MIC	RO3 / MCASE
	(5) ATO1	(5) MIN2	(5) AGC1	(10) SFE4	(2) PAL20	(1) PAL1120	(1) PAL430	(12) 094202B	MIC2 5	MIC3 10				
	(5) ATO2	(5) MIN3	(5) AGC2	(10) SFE7.5	(4) PAL30	(1) PAL230	(1) PAL440	(12) 094362B	MIC2 7.5	MIC3 15				
	(5) ATO3	(5) MIN4	(10) AGC3	(10) SFE9	(3) PAL40	(1) PAL240	(1) PAL450		MIC2 10	MCAS 15				
	(5) ATO4	(10) MIN5	(5) AGC5	(10) SFE14	(3) PAL50	(1) PAL250	(1) PAL480		MIC2 15	MCAS 20				
	(10) AT05	(10) MIN7.5	(5) AGC7.5	(30) SFE20	(2) PAL60	(1) PAL260	(1) PAL4100		MIC2 20	MCAS 25				
	(10) AT07.5	(15) MIN10	(10) AGC10	(10) SFE30	(1) PAL130	(1) PAL270	(1) PAL525		MIC2 25	MCAS 30				
ZL Z	(15) ATO10	(20) MIN15	(20) AGC15	(10) GBC8	(2) PAL160	(1) PAL280	(1) PAL530		MIC2 30A	MCAS 40				
CONTENTS	(15) ATO15	(20) MIN20	(20) AGC20	(10) GBC16	(3) PAL180	(1) PAL2100	(1) JCAS40		MIC3 5					
22	(20) ATO20	(15) MIN25	(10) AGC25	(10) GBC25	(2) PAL1100	(1) PAL2120	(1) JCAS50		MIC3 7.5					
	(10) ATO25	(15) MIN30	(30) AGC30		(2) MEG 175	(1) JCAS20	(1) JCAS60							
	(15) ATO30	(2) MAX20	(5) AGW15			(2) JCAS30								
	(5) ATO40	(3) MAX30	(5) AGW20			(1) PAL330								
		(2) MAX40				(1) PAL340								
		(2) MAX50												
		(3) MAX60												

# Type 1 • Automatic Reset

Cycles or continuously resets until the fault is corrected. Type I circuit breakers are typically used to protect circuits which occasionally experience momentary overloads such as wiper motor and headlamp circuits where a self resetting device is preferred.

# Type II • Modified Reset

Non-cycling, remains in open position while there is power to the circuit. Resets when ignition is turned off. Type II circuit breakers are typically used in applications where fuse replacement is objectionable, such as power window, seat and sunroof circuits.

# Type III • Manual Reset

Manually resettable circuit breakers remain in the open position until a button, lever or other external reset device is manually depressed. Type III circuit breakers are typically used in applications where a manual reset is desired for safe diagnosis of a circuit fault.

#### Additional information: littelfuse.com/CircuitBreakers



# MINI® Footprint Circuit Breakers

Designed to fit in a MINI Blade fuse block or panel. SAE Type II used primarily as a wiring harness protector in 12V DC automotive systems. Conforms to SAE J553C standard.

CURRENT	PART NUMBERS						
RATING (A)	BULK	BOXED					
10	30419-10	-					
15	30419-15	30419-15-BX					
20	30419-20	30419-20-BX					
25	30419-25	30419-25-BX					



# Wide MINI® Footprint Circuit Breakers

Direct factory replacement for many domestic OEM applications. Designed to fit either in an ATO or MINI blade fuse block or panel. Their blade configuration is of the MINI design and fit in a standard ATO fuse slot or across two MINI slots. Available in either SAE Type I cycling or SAE Type II non-cycling used primarily as a wiring harness protector in 12V DC automotive systems. Conforms to SAE J553C standard.

CURRENT	BOXED	APPLICATION	CYCLING	NON-CYCLING
RATING (A)	MATERIAL NUMBER	711 - 2107111011	01021110	HOIT OTOLING
15	0MMB015.X	Heavy Truck Headlamp	•	
20	0MMB020.X	Automotive Headlamp	•	
10	0MNB010.X	Heavy Duty Truck		•
15	0MNB015.X	Heavy Duty Truck		•
20	0MNB020.X	Automotive/Heavy Truck		•
25	0MNB025.X	Automotive/Heavy Truck		•
30	0MNB030.X	Automotive/Heavy Truck		•



# Specialty OEM ATO® Footprint Circuit Breakers

Direct factory replacement for many domestic OEM vehicles. SAE Type I and Type II modified reset used primarily as a wiring harness protector in 12V DC automotive systems. Conforms to SAE J553C standard. Designed to mount in ATO style fuse blocks and panels.



	BOXED	CARDED					
CURRENT RATING (A)	MATERIAL NUMBER	MATERIAL NUMBER	APPLICATION	OEM PART NUMBER			
20	-	0ACB020.XP	Automotive Headlamp	GM# 12040816			
30	-	0ACB030.XP	Power Windows, & Locks	GM# 01252240			
20	0FCB020.X	0FCB020.XP	Power Windows	Ford# 83507005			
25	0CCB025.X	0CCB025.XP	Windows, Seats & Locks	Ford# D9AB-14526-BA Chrysler# 4527053			



Universal Circuit Breakers function identically and have same internal components as OEM breakers but offer the versatility of snap off terminals for greater flexibility. SAE Type II modified reset used primarily as a wiring harness protector in 12V DC automotive systems. Meets OEM requirements. Conforms to SAE J553C standard. Designed to mount in ATO style fuse blocks and panels.



CURRENT	BOXED	BOXED BULK	CARDED		
RATING (A)	MATERIAL NUMBER	MATERIAL NUMBER	PACKAGING MATERIAL NUMBER		
5	0UCB005.X	BUCB005.Z	OUCB005.XP		
10	0UCB010.X	OUCB010.X BUCB010.Z			
15	0UCB015.X	BUCB015.Z	OUCB015.XP		
20	0UCB020.X	BUCB020.Z	OUCB020.XP		
25	0UCB025.X	BUCB025.Z	OUCB025.XP		
30	0UCB030.X	BUCB030.Z	OUCB030.XP		



# MAXI Style Circuit Breakers

Direct factory replacement for many domestic OEM applications. Designed to fit a MAXI Blade fuse block or panel. Available in either SAE Type I cycling or SAE Type II non-cycling. Used primarily as a wiring harness protector in 12V DC automotive systems. Meet OEM requirements. Conforms to SAE J553C standard.

	BOXED				
CURRENT RATING (A)	MATERIAL NUMBER	APPLICATION	0EM	CYCLING	NON-CYCLING
20	0MCB020.X	Automotive Headlamp	GM# 12065132	•	
30	0MCB030.X	Automotive Headlamp, Seats & Wipers	GM# 12088553	•	
40	0MCB040.X	-	-	•	
10	0MXB020.X	Automotive Power Devices Heavy Truck & Auto Cooling Fan	GM# 12077842 Ford# FGHT-14526-KA		•
15	0MXB020.X	Automotive Power Window Heavy Truck & Auto Cooling Fan & Power Window	GM# 12077843 Ford# F6HT-14526-LA		•



# Fuse Clip Circuit Breakers

Direct replacement for many OEM applications. Designed for glass fuses without physical alteration in the system. Fits 1-1/4" fuse clips. SAE Type II non-cycling used primarily as a wiring harness protector in 12V DC automotive systems. Conforms to SAE J553C standard.

CURRENT	PART NUMBERS						
RATING (A)	BULK	BOXED					
10	30410-10	30410-10-BX					
15	30410-15	30410-15-BX					
20	30410-20	30410-20-BX					
25	30410-25	30410-25-BX					
30	3041030	3041030-BX					
40	30410-40	30410-40-BX					



# **Box Style Circuit Breakers**

Steel or plastic housing. Steel box type is approximately 1 ¼" x ¾" x 2/3" and comes with integral brackets (to be directly affixed with screws or bolts) or without (needs a mounting bracket). Breakers have 10-32 studs, blades or wire leads. Wire lead type has a 10" wire loop connected to studs and PVC-coated. Loop is intended to be cut, stripped and spliced into a circuit.

Additional information: littelfuse.com/CircuitBreakers



30056, 30137, 30171 - with studs, no bracket



30055, 30138, 30172 - with studs and bracket



300128 - with studs and cross-bracket



3088, 30507 - double breaker assembly

# Type I Steel Case with Stud Terminals

PA	RT NUMBE	RS	VOLT	AMPS	SEALED	NOTES	PA	RT NUMBE	RS	VOLT	AMPS	SEALED	NOTES	PA	RT NUMBE	RS	VOLT	AMPS	Œ	NOTES
BULK	BOXED	RETAIL	0 \	AM	SEA	NOTES	BULK	BOXED	RETAIL	0	AM	SEA	NUTES	BULK	BOXED	RETAIL	7	AM	SEALED	NUTES
30056-8	30056-8-BX	-		8	-		30055-8	-	-		8	-		30171-10	30171-10-BX	-		10	-	
30056-10	30056-10-BX			10	_		30055-10	30055-10-BX	-		10	-		30171-15	30171-15-BX	_		15	_	
30030-10	30030-10-DV	_		10	_		30055-15	30055-15-BX	30055-15-BP		15	-					24			Type I
30056-15	30056-15-BX	-		15	-		30055-20	30055-20-BX	30055-20-BP	12	20	-	Type I	30171-20	30171-20-BX	-		20	-	
30056-20	30056-20-BX	_		20	_		30055-25	30055-25-BX	-	12	25	-	with bracket	30171-30	30171-30-BX	-		30	-	
00000 20	00000 20 B/(		12	20		Type I	30055-30	30055-30-BX	30055-30-BP		30	-		30172-10	_	_		10	_	
30056-25	30056-25-BX	-		25	-		30055-40	30055-40-BX	30055-40-BP		40	-		00470.45	00470 45 004			4-		
30056-30	30056-30-BX	_		30	_		30055-50	30055-50-BX	30055-50-BP		50 -		30172-15	30172-15-BX	-	24	15	-	Type I	
							30138-10	-	_		10	•		30172-20	30172-20-BX	-		20	-	with bracket
30056-40	30056-40-BX	-		40	-		30138-15	-	-	12	15	•	Type I sealed	30172-30	30172-30-BX	-		30	_	
30056-50	30056-50-BX	-		50	_		30138-30	30138-30-BX	-	12	30	•	with bracket	2000 F0				F0		
20127.10				10			30138-40	-	-		40	•		3088-50	_	-		50	-	Type I
30137-10	_	_		10	•		30128-10	30128-10-BX	_		10	-		3088-60	3088-60-BX	-	12	60	-	double breaker
30137-15	30137-15-BX	-	15 • Type I	Type I	30128-15	30128-15-BX	-		15	-	- L 50	3088-80	3088-80-BX	-		80	_	assembly		
30137-20	30137-20-BX	_	12	12 sealed	30128-20	30128-20-BX	-	12	12 20	-	Type I with cross-bracket	30507-60	30507-60-BX	_		60		Torological		
	22.2. 20 27.		= -	30128-30-BX	-		30 -				-	12	00	,	Type I sealed double breaker					
30137-30	-	-		30	•		30128-40	30128-40-BX	_		40	-		30507-80	30507-80-BX	-		80	•	assembly



30062 with wire leads,



30063 with wire leads, without bracket



30401 - steel case with blades

#### **PVC-Coated Steel Case with Wire Terminals**

F	PART NUMBERS	3	VOLT	AMPS	SEALED	NOTES
BULK	BOXED	RETAIL	0	AN	SEA	NOTES
30062-20	30062-20-BX	-	12	20	•	Typo Lwith Procket
30062-30	30062-30-BX	-	12	30	•	Type I with Bracket
30063-10	-	-		10	•	
30063-20	30063-20-BX	-	12	10	•	Type I
30063-30	-	-		30	•	

# Steel Case with Blade Terminals

i	PART NUMBERS	3	5	PS	ALED	NOTES
BULK	BOXED	RETAIL	10/	AMP	SEA	NOTES
30401-15	-	-	12	15	_	Tuna I
30401-20	_	_	12	20	-	Type I



# Stud Type Low Voltage (6-12 V DC) Circuit Breakers

SAE Type I automatic reset provides protection in installations where it is not possible to manually reset a breaker because of location or safety requirements. Used primarily as a wiring harness protector in 12V DC automotive systems. Conforms to SAE J553C standard. Available with or without mounting bracket.

CURRENT	BOXED W/O BRACKET	BOXED W/ BRACKET	CARDED
RATING (A)	MATERIAL NUMBER	MATERIAL NUMBER	MATERIAL NUMBER
5	0812005.ZXST	0813005.ZXST	_
6	0812006.ZXST	-	-
8	-	0813008.ZXST	_
10	0812010.ZXST	0813010.ZXST	-
15	0812015.ZXST	0813015.ZXST	_
20	0812020.ZXST	0813020.ZXST	0813020.XP
25	0812025.ZXST	0813025.ZXST	_
30	0812030.ZXST	0813030.ZXST	0813030.XP
4	0812040.ZXST	0813040.ZXST	0813040.XP
50	0812050.ZXST	0813050.ZXST	0813050.XP

# Circuit Breaker Mounting Brackets & Bus Bars

Mounting brackets available in steel or nylon and accept 30056 and 30137 series breakers.

Bus bars are made from heavy solid brass or copper, with holes or slots that make it easy to connect box-type circuit breakers with studs, in order to feed a number of protected circuits.







87128-4 Nylon bracket



86099-5 brass busbar with holes



86126-4 copper busbar with slots

PART NUMBERS		DESCRIPTION	PTION NUMBER M		DIMENSIONS	MOUNTING HOLE	NOTES
BULK	BOXED	DESCRIPTION	OF GANGS	MATERIAL	DIMENSIONS		NOTES
30090-2	30090-2-BX		2		.81" x 1.29" (122.2 x 32.8 mm)	4.00" (101.6mm) on centers	
30090-3	30090-3-BX		3		5.71" x 1.29" (145.0 x 32.8mm)	1.90" (124.5mm) on centers	For all steel breakers without a bracket.
30090-4	30090-4-BX	Mounting Bracket	4	Steel	6.62" x 1.29" (160.1 x 32.8mm)	5.81" (147.6mm) on centers	Breakers snap into position, engaging
30090-6	30090-6-BX		6		8.43" x 1.29" (214.1 x 32.8mm)	7.62" (193.5mm) on centers	with dimples in the case of the breaker.
30090-8	30090-8-BX		8		10.25" x 1.29" (260.4 x 32.8mm)	9.43" (239.5mm) on centers	
87128-4	87128-4-BX		4		5.69" long (114.5mm)	4.89" (124.2mm) on centers	
87128-6	87128-6-BX		6		7.51" long (190.8mm)	6.71" (170.4mm) on centers	Secure stud-type breakers by tightening
87128-8	87128-8-BX	Mounting Bracket	8	Nylon	9.33" long (237.0mm)	8.53" (216.7mm) on centers	the nuts on the breaker studs. Slots: .910" (23.1mm) on centers,
87128-10	87128-10-BX		10		11.15" long (283.2mm)	10.35" (262.9mm) on centers	.210" (5.3mm) wide
87128-13	87128-13-BX		13		13.88" long (352.6mm)	13.08" (332.2mm) on centers	
86099-2	86099-2-BX		2		1.53" long (38.9mm)	-	
86099-3	86099-3-BX	Busbar	3	Brass	2.43" long (61.7mm)	_	Holes: .910" (23.1mm) on centers,
86099-4	86099-4-BX	Dusbai	4	Diass	3.34" long (84.8mm)	-	0.21" (5.3mm) dia.
86099-5	86099-5-BX		5		4.24" long (197.7mm)	-	
86126-2	86126-2-BX		2		1.41" x .560" (35.8 x 14.2mm)	.910" (23.11mm) on centers	
86126-4	86126-4-BX		4		3.23" x .560" (82.1 x 14.2mm)	2.73" (69.34mm) on centers	Recommended for use
86126-6	86126-6-BX	Busbar	6	Copper	5.05" x .560" (128.3 x 14.2mm)	4.55" (115.57mm) on centers	with brackets 87128-X Slots: .910" on centers.
86126-8	86126-8-BX		8		6.87" x .560" (174.5 x 14.2mm)	6.37" (161.79mm) on centers	.210" (5.3mm) wide
86126-12	86126-12-BX		12		10.51" x .560" (267.0 x 14.2mm)	10.01" (254.25mm) on centers	



# 50-150A • 32V DC • Hi-Amp Type III • Circuit Breakers

These high amp circuit breakers are typically used in auxiliary and accessory circuits for trucks, buses, RVs and marine applications in battery charger systems and DC audio systems. All high amp circuit breakers comply with the SAE J1117 and J1625 standard for ignition protection.

- Agency Approvals: UL Approved for all amp ratings at 32V DC
- Interrupting Rating: 3000A @30V DC
- Ignition Protection: SAE J1625 and J1171
- Material: Thermoset Plastic UL Rating 94VO
- Temperature Range: -32C to 92C
- RoHS Compliant
- Waterproof

CURRENT	BOXED PAR	T NUMBERS	CARDED PAR	RT NUMBERS	INTERRUPTING	
RATING (A)	MATERIAL NUMBER	CATALOG NUMBER	MATERIAL NUMBER	CATALOG NUMBER	RATING	RoHS
50	0185050.X	185050	-	-	3000A @ 30V DC	•
60	0185060.X	185060	_	_	3000A @ 30V DC	•
70	0185070.X	185070	-	-	3000A @ 30V DC	•
80	0185080.X	185080	_	_	3000A @ 30V DC	•
100	-	-	0185100.XP	185100BP	3000A @ 30V DC	•
120	_	_	0185120.XP	185120BP	3000A @ 30V DC	•
150	-	-	0185150.XP	185150BP	3000A @ 30V DC	•



# MINI® Type I Circuit Breakers

Designed to fit in a MINI blade fuse block or panel. Conforms to SAE J553. Cycles or continuously resets until the fault is corrected. Type I circuit breakers are typically used to protect circuits which occasionally experience momentary overloads such as wiper motor and headlamp circuits where a self resetting device is preferred.

CURRENT	CARDED PAR	RT NUMBERS				
RATING (A)	MATERIAL NUMBER	CATALOG NUMBER				
10	0211010.XP	211010BP				
15	0211015.XP	211015BP				
20	0211020.XP	211020BP				
25	0211025.XP	211025BP				
30	0211030.XP	211030BP				



# Long terminals, as supplied

One segment

Two segments

# ATO® Circuit Breakers Series - Type I Automatic Reset

Circuit breakers and fuses are a cost-effective solution to protecting wiring, equipment and subsystems. Terminals are grooved so that they can be easily snapped off with pliers to fit the electrical blocks of different vehicles. Use as is (long terminals) for Kenworth trucks. Use with one segment snapped off each terminal for: Dodge trucks, Ford heavy trucks, Navistar trucks. Use with two segments snapped off (short terminals) for Ford pickup trucks.

Color-coded housings with rating marked on the top: 10A red, 15A blue, 20A yellow, 25A silver, 30A green.

CURRENT		PART NUMBERS	COLOR	
RATING (A)	BULK	BOXED	RETAIL CLAMSHELL	COLON
10	30409-10	30409-10-BX	-	Red
15	30409-15	30409-15-BX	-	Blue
20	30409-20	30409-20-BX	30409-20-BP	Yellow
25	30409-25	30409-25-BX	-	Silver
30	30409-30	30409-30-BX	30409-30-BP	Green

# Cross-Reference-Guide

COMPETITOR	LITTELFUSE
15600-06-20	350417
15600-06-20	350418
BP/15600-06-20	350417BP
BP/15600-06-20	340418BP
BP/A-5	094294
ACB 20	ACB20
BP/ACB 20	ACB20BP
AGA(Amp)	AGA(Amp)
BP/AGA(Amp)	AGA(Amp)BP
AGC(Amp)	AGC(Amp)
BP/AGC(Amp)	AGC(Amp)BP
AGU(Amp)	AGU(Amp)
AGW(Amp)	AGW(Amp)
BP/AGW(Amp)	AGW(Amp)BP
AGX(Amp)	AGX(Amp)
BP/AGX(Amp)	AGX(Amp)BP
AGY 50	AGY 50
AK-6	094202
ANL (BY AMPERE)	CNL (BY AMPERE)
ANN (BY AMPERE)	CNN (BY AMPERE)
AT-7	094370
ATC(Amp)	ATO(Amp)
BP/ATC(Amp)	ATO(Amp)BP
VP/ATC(Amp)	ATO(Amp)PRO
ATM(Amp)	MIN(Amp)
BP/ATM(Amp)	MIN(Amp)BP
VP/ATM(Amp)	MIN(Amp)PRO
CB1911-(Amp)	MCB(Amp)
CB1921-(Amp)	MXB(Amp)
CB212-(Amp)	MIB(Amp)
CB2221-(Amp)	MNB(Amp)
CB-5	094189
CBC(Amp)	8120(Amp)ST
CBC(Amp)B	8130(Amp)ST
BP/CBC-(Amp)B	8130(Amp)BP
CBF(Amp)	CBF(Amp)
BP/CBF(Amp)	CBF(Amp)BP
CCB 25	CCB25
BP/CCB 25	CCB25BP
· ·	ACB30
CCB 30	
BP/CCB 30	ACB30BP
EF-5	094412
EK-7	094367
FCB 20	FCB20
BP/FCB 20	FCB20BP
FP-A3	097023
FT-2	097019
FT-3	097019

COMPETITOR	LITTELFUSE
UK-6	094154
FLF(Amp)	PAL0(Amp)
BP/FLF(Amp)	PAL0(Amp)BP
FLM(Amp)	PAL1(Amp)
BP/FLM(Amp)	PAL1(Amp)BP
FLB(Amp)	PAL2(Amp)
BP/FLB(Amp)	PAL2(Amp)BP
FLS(Amp)	PAL3(Amp)
BP/FLS(Amp)	PAL3(Amp)BP
FLD(Amp)	PAL4(Amp)
BP/FLD(Amp)	PAL4(Amp)BP
FLN(Amp)	PAL5(Amp)
BP/FLN(Amp)	PAL5(Amp)BP
FMX(Amp)	JCAS(Amp)
BP/FMX(Amp)	JCAS(Amp)BP
BP/FP-A3	097023BP
BP/FT-2	097019BP
BP/FT-3	097019BP
GBC(Amp)	GBC(Amp)
BP/GBC(Amp)	GBC(Amp)BP
BP/HHA	FHA200BP
HHC	FHA1
HHD	FHA2
HHD-12	094303
HHD-30	FHA30
HHF	FHAC1
HHG	FHAC2
HHK	FNY1
HHL	FHM1
HHM	FHM2
HHN	FNY30
HHX	MAH1
HKP-CC	3453LF2A
HKP-HH	3453LF8A
HMK	FNY30
BP/HHC	FHA1BP
BP/HHD	FHA2BP
BP/HHD 30	FHA30BP
BP/HHF	FHAC1BP
BP/HHG	FHAC2BP
BP/HHH	FHM200BP
BP/HHK	FNY1BP
BP/HHL	FHM1BP
BP/HHM	FHM2BP
BP/HHN	FNY30BP
BP/HKP-CC	3453LF2C
BP/HKP-HH	3453LF8C
BP/HI	094413

COMPETITOR	LITTELFUSE
BP/HMK	FNY30BP
HRK	FHP1
HTB-22M	3453LF2A
HTB-261	3453LF8A
KB-7	094419
KE-5	094134
KG-5	094133
KG-7	094368
KJ-5	094135
KJ-7	094369
KJA-6	094301
KJA-7	094370
KM-8	094362
KM-9	094363
MAX(Amp)	MAX(Amp)
BP/MAX(Amp)	MAX(Amp)BP
MDL(Amp)	313(Amp)
MKA-5	094366
MKA-6	094366
MKG-6	094365
MKG-7	094365
NO. 18	094292
NO. 26	094263
NO. 42	094400
NO. 45	094375
NO. 70	094374
NO. 95BK	094422
NO. 100BK	094409
NO. 150(EMPTY)	MRS300E
NO. 160BK	094410
NO. 200(EMPTY)	MRS300E
NO. 201	097396
NO. 204(EMPTY)	MRS300E
NO. 245	094360
NO. 245(EMPTY)	MRS300E
NO. 500(EMPTY)	MRS300E
S-8202-(Amp)	035408(Amp)ZXGY
BP/S-8202-2	OMN2BP
BP/S-8202-4	OMN4BP
S-8301-(# of poles)	3460(# of poles)
UCB(Amp)	UCB(Amp)
BP/UCB(Amp)	UCB(Amp)BP
SFE(Amp)	SFE(Amp)
BPSFE(Amp)	SFE(Amp)BP

# **NOTES**



# Fuse Blocks, Holders & Terminal Blocks

Fuse Holders accept fuses to provide electrical protection on circuits. In the following section, there is a wide range of fuse holders from lower current to higher current ratings and in various levels of sealing from moisture and dust. These are all single fuse products. For products accepting multiple fuses, refer to our Power Distribution Module (PDM) product offerings, in the next section of this catalog.

# Where Do I Need a Fuse Holder?

Fuse holders allow you to install a fuse into an electrical circuit to protect the wiring from the harmful effects of excessive amount of electricity flowing through the cables. The fuse is a replaceable element that will 'blow' to stop the flow of an overload of electricity. If a fuse blows in a circuit, it is important to understand what caused the issue before replacing the fuse, otherwise there is a risk of repeated failures.

Fuses (in fuse holders) should be placed on every wire, as close to the point of the source of power (the battery) as possible. Every time a wire is split or spliced into smaller wires, each of those should be fused. Single fuse holders protect a single wire. A fuse (holder) should be properly sized. Larger diameter wires require larger fuses and smaller diameter wires get smaller rated fuses. Refer to best practices for proper selection fuses for your system

# **Sealed or Unsealed**

Depending where on the vehicle a fuse holder is placed, it may be wise to utilize sealed fuse holders. In all instances, it is wise to try to have the most amount of physical protection of the fuse/fuse holder combination that makes sense. Fuse holders may have simple coverings (to prevent accidental shorting), all the way to completely sealing the fuse and cable to provide protection from moisture and dust in the electrical system. The more exposure to impurities the more risk to the safe and efficient performance of the electrical system as these elements can cause corrosion, and even electrical faults and failures. Some environments however are protected and it may not be necessary to use a sealed fuse holder. Littelfuse offers a wide variety of fuse holders that range from open to fully sealed.





# **FUSE HOLDER SELECTION CHART**

GLASS			FNY2	In-Line	30A	Orange	•	Heavy Duty				FLEX-MEGA	Bolt-Down	500A	1		usbars Available
9			FNY1	In-Line	20A	Black	•	Standard	MEGA®			SN-MEGA	Bolt-Down	500A	ı	•	AssureLatch & IP69K Busbars Available
MAXI		No.	MAH1	In-Line	60A	Black or Red	•	Standard				298	Bolt-Down	500A	I		Standard Assu
	851H 2400 8745 8745		FHM-GL0	In-Line	30A	Red	•	Smart-Glow			H	FLEX-MIDI	Bolt-Down	200A	ı		AssureLatch & IP69K   Busbars Available
MINI®		**	1 FHM2	In-Line	30A	k Orange	•	ırd Heavy Duty				SN-MIDI	Bolt-Down	200A	ı	•	reLatch & IP69K
			FHM1		20A	Black	•	y Standard	MIDI®		7	861					
		D	AFH1	In-Line Panel Mount	30A	Red		Heavy Duty			1	Compact-498	In-Line	200A	I	with heat shrink	Compact
		A Par	AFH1	In-Line P	20A	Black		v Standard			A STATE OF THE STA	498	In-Line	200A	I		Standard
	issu William		FHA-GL0	In-Line	30A	Red	•	Smart-Glow									
AT0®		(6)	FHA2	e.	30A	Orange		Heavy Duty	ASE®		95	FHJ2	In-Line	60A	Red		Heavy Duty
			FHA1	In-Line	20A	Black		Standard	/ Profile JC			FHJ1	=	40A	Red		Standard
		77	FHAC2	In-Line	30A	Orange	•	Heavy Duty	JCASE® and Low Profile JCASE®			FHJC2	In-Line	60A	Red	•	Heavy Duty
		-0/-0	FHAC1	l-nl	20A	Black	•	Standard	7			FHJC1	n	40A	Red	•	Standard
FUSE TYPE	ACTUAL FUSE SIZE	PH0T0	Series Name	Holder Type	Max Amperage	Wire Color	Weatherproof	Notes	FUSE TYPE	ACTUAL FUSE SIZE	PH0T0	Series Name	Holder Type	Max Amperage	Wire Color	Weatherproof	Notes

# Bolt-Down Fuse Blocks



# MEGA® Bolt-Down Fuse Block

Use with MEGA fuses up to 500A. Ideal for battery and alternator connections and other heavy gauge cables requiring ultra high current protection. Includes protective cover. Features interconnecting pins on side of fuse block for multiple block configurations. Includes M8 threaded studs and hex nuts with lock washers. Fuse not included. Additional information: littelfuse.com/298

	PART NUMBERS			AMPERAGE	HARDWARE	STUD TORQUE	
BULK 70-PC	BULK 20-PC	BULK 10-PC	VOLTAGE	AWIPENAGE	MATERIAL	STOD TORQUE	
02980900Z	02980900S	02980900TXN	32V DC	500A	Zinc-Plated Steel	12-18 Nm	



# MEGA® SN Series Assure-Latch™ Fuse Block

The SN Series is a high amperage in-line MEGA fuse block with sealed positive latching technology. The fuse holder base and cover are secured together with AssureLatch™ technology to form a water resistant and ignition protected assembly. Fuse not included. Additional information: littelfuse.com/SN

•	PART NU	JMBERS	VOLTAGE	AMPERAGE	INGRESS	HARDWARE	STUD	NOTES	
	BULK	BOXED	VULIAGE	AWITLINAGE	INGILOS	MATERIAL	TORQUE	NOTES	
	880014	880014S	32V DC	500A	IP66 & IP69K	Tin-Plated Steel	20 Nm	Ignition Protected	



# Flex-MEGA® Fuse Block

For use with MEGA bolt-down fuses, up to 500A. The Flex holder offers a flexible cover, which allows cable entry from virtually any direction, large wire size, and ring terminal stack up. Busbars are available for multiple holder applications and a dovetail feature allows interlocking of multiple Flex-MIDI and Flex-MEGA fuse holders together for a power distribution block. Fuse not included. Additional information at: littelfuse.com/FLEX-MEGA

PART NUMBERS	VOLTAGE	AMPERAGE	HARDWARE MATERIAL	STUD TORQUE	NOTES
02981028HXFC-SS	32V DC	500A	Stainless Steel	12-18 Nm	-
02981028HXFC	32V DC	500A	Zinc-Plated Steel	12-18 Nm	_
<b>BUSBAR PART NUMBERS</b>	DESCR	IPTION	HARDWARE MATERIAL	-	NOTES
882-839-2	2 Positio	n Bus Bar	Tin-Plated Copper	_	For use 2 Fuse Holders
882-839-3	3 Position Bus Bar		Tin-Plated Copper	-	For use 3 Fuse Holders
882-839-4	4 Position	n Bus Bar	Tin-Plated Copper	_	For use 4 Fuse Holders
882-839-5	5 Position Bus Bar		Tin-Plated Copper	-	For use 5 Fuse Holders



# MIDI® SN Series Assure-Latch™ Fuse Block

The SN Series is a high amperage in-line MEGA fuse block with sealed positive latching technology. The fuse holder base and cover are secured together with AssureLatch™ technology to form a water resistant and ignition protected assembly. Fuse not included. Additional information: littelfuse.com/SN

PART NUMBERS		VOLTAGE	AMPERAGE	INGRESS	HARDWARE	STUD	NOTES
BULK	BOXED	VULIAGE	AIVIFENAGE	INUNESS	MATERIAL	TORQUE	NUTES
880015	880015S	32V DC	200A	IP66 & IP69K	Tin-Plated Steel	20 Nm	Ignition Protected



# Flex-MIDI® Fuse Block

For use with MIDI bolt-down fuses, up to 200A. The Flex holder offers a flexible cover, which allows cable entry from virtually any direction, large wire size, and ring terminal stack up. Busbars are available for multiple holder applications and a dovetail feature allows interlocking of multiple Flex-MIDI and Flex-MEGA fuse holders together for a power distribution block. Fuse not included. Additional information: littelfuse.com/FLEX-MIDI

PART NUMBERS	VOLTAGE	AMPERAGE	HARDWARE MATERIAL	STUD TORQUE	NOTES
04981038HXFC	32V DC	200A	Zinc-Plated Steel	3.0-5.0 Nm	-
04982001ZXFC	32V DC	200A	Zinc-Plated Steel	3.0-5.0 Nm	2 Holders with Busbar
BUSBAR PART NUMBERS	DESCRIPTION		HARDWARE MATERIAL	_	NOTES
882-267-002	2 Positio	n Bus Bar	Tin-Plated Copper	_	For use 2 Fuse Holders
882-267-003	3 Positio	n Bus Bar	Tin-Plated Copper	-	For use 3 Fuse Holders
882-267-004	4 Position Bus Bar		Tin-Plated Copper	_	For use 4 Fuse Holders
882-267-005	5 Positio	n Bus Bar	Tin-Plated Copper	-	For use 5 Fuse Holders

### In-Line Fuse Holders



### MIDI® Compact In-line Fuse Holder

Designed for use with bolt-down MIDI style fuses. It can be conveniently installed directly in-line with the cables and no mounting required. The fuse holder is easy to shrinkwrap for environmental protection and the corners of the cover are curved so that shrinkwrap will not be split.

Download additional technical information at: littelfuse.com/498-IL

PART NUMBERS	DETAILS	AMPERAGE	HARDWARF MATERIAI	
BULK 500-PC	DETAILS	AWIFENAUE	HANDWANE WATERIAL	
04980921GXM5	Complete Assembly	200A	Zinc-Plated Steel	



### MIDI® In-Line Fuse Holder

Use with MIDI fuses up to 200 amps. Includes protective cover. Features interconnecting pins on side of fuse block for multiple block configurations. Includes M5 threaded studs and hex nuts with lock washers. Fuse not included.

Download additional technical information at: littelfuse.com/498

	PART NUMBERS		DETAILS	AMPERAGE	HARDWARE	
BULK 10-PC	BULK 10-PC BULK 20-PC BULK 330-PC		DETAILS	AWIFERAGE	MATERIAL	
0498900.TXN	04980900S	04980900ZXT	Complete Assembly	200A	Zinc-Plated Steel	



#### MAXI In-line Blade Fuse Holders with Covers - MAH Series

Use with MAXI Fuse up to 60 amps. Supplied with two 6" wire leads of 6 gauge black wire. Includes protective cover for harsh environment and mounting hole for easy firewall installation.

Download additional technical information at: littelfuse.com/MAH

BOXED PART	BOXED PART NUMBERS				W	LS			
MATERIAL NUMBER	CATALOG NUMBER	DETAILS	AMPERAGE	INGRESS	GAUGE	LENGTH	COLOR	COVER	
MAHC0001ZXJ	MAH1	Standard	up to 60A	IP67	6	5"	Black	•	
MAHC0001ZXJA	MAH1	Standard	up to 60A	IP67	6	5"	Red	•	



### MAXI In-line Blade Splash Resistant Fuse Holders with Covers - 152 Series

The In-line Splash Resistant Fuse Holder provides an efficient, simple installation method for MAXI fuse applications in harsh under-the-hood environments

Download additional technical information at: littelfuse.com/152

PART NUMBERS	DETAILS A	AMPERAGE	INGRESS	KIT CONTENTS		
BULK 10-PC	DETAILS	AWITLINAGE	INGILOS	SEALS	TERMINALS	COVER
01520003TXN	Holder only	60A	IP54			
01520003TXN941	for 4-6mm <sup>2</sup> wire	60A	IP54	•	•	•
01520003TXN942	for 6-10mm <sup>2</sup> wire	60A	IP54	•	•	•



### MAXI In-Line Fuse Holders with Optional Covers - MAB Series

Use with MAXI fuses up to 60 amps. Safe/easy replacement for hard to replace fusible link wire. Perfect for high amp audio applications. Interlocking block feature permits two pole position installation. Contains screw terminals. Optional dust cover available (Part Number: 01520007Z).

Download additional technical information at: littelfuse.com/MAB

BOXED PART NUMBERS		CARDED PART NUMBERS				001/50	
MATERIAL NUMBER	CATALOG NUMBER	MATERIAL NUMBER	CATALOG NUMBER	DETAILS	AMPERAGE	COVER	
0MAB0001F	MAB1	0MAB0001XP	MAB1BP	High Amp	up to 60A	Sold Separately	

### In-Line Blade Fuse Holders



#### MINI® In-line Blade Fuse Holders with Covers - FHM Series

Use with MINI 2 to 20A fuses. Supplied with two 4" wire leads of 14 gauge black wire. Includes protective cover for harsh environment.

### Heavy Duty MINI® In-line Blade Fuse Holders with Covers - FHM Series

Use with MINI 25 and 30A fuses. Supplied with two 4" wire leads of 12 gauge orange wire. Includes protective cover for harsh environment.

Download additional technical information at: littelfuse.com/FHM



PART NUMBERS						WI	11 C	COVER	
	CARDED		DETAILS	AMPERAGE	INGRESS	VVI			
BULK 20-PC	MATERIAL NUMBER	CATALOG NUMBER				GAUGE	LENGTH	COLOR	
0FHM0001SXJ	0FHM0001XP	FHM1BP	Standard	2-20A	IP67	14	4"	Black	•
0FHM0002SXJ 0FHM0002XP FHM2BP		Heavy Duty	25-30A	IP67	12	4"	Orange	•	
_	0FHM0001XPGL0	20-1020	Smart Glow	_	IP67	-	4"	Red	•

### ATO® In-line Blade Fuse Holders with Covers - FHAC Series

Use with ATO 1 to 20A fuses. Supplied with two 4" wire leads of 16 gauge black wire. Includes protective cover for harsh environment.

### Heavy Duty ATO® In-line Blade Fuse Holders with Covers - FHAC Series

Use with ATO 25 and 30A fuses for air conditioner or other heavy duty applications. Supplied with two 4" wire leads of 12 gauge orange wire. Includes protective cover for harsh environment.

Download additional technical information at: littelfuse.com/FHAC



PART NUMBERS						WI	11 6		
	CARDED		DETAILS	AMPERAGE	INGRESS		COVER		
BULK 20-PC	MATERIAL NUMBER	CATALOG NUMBER				GAUGE	LENGTH	COLOR	
FHAC0001SXJ	FHAC0001XP	FHAC1BP	Standard	2-20A	IP67	16	4"	Black	•
FHAC0002SXJ	FHAC0002SXJ FHAC0002XP		Heavy Duty	25-30A	IP67	12	4"	Orange	•

### ATO® In-line Blade Fuse Holders - FHA Series

Use with ATO 1 to 20A fuses. Supplied with two 4" wire leads of 16 gauge black wire.

### Heavy Duty ATO® In-line Blade Fuse Holders - FHA Series

Use with ATO 25 and 30A fuses for air conditioner or other heavy duty applications. Supplied with two 4" wire leads of 12 gauge orange wire. FHA30BP includes 30 amp fuse.

Download additional technical information at: littelfuse.com/FHA



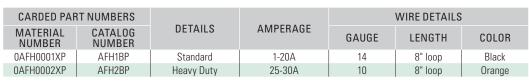
	PART	NUMBERS				WIRE DETAILS				
		CARDED		BOXED		AMPERAGE				
BULK 20-PC	MATERIAL NUMBER	CATALOG NUMBER	MATERIAL NUMBER	CATALOG NUMBER			GAUGE	LENGTH	COLOR	
0FHA0001SXJ	0FHA0001XP	FHA1BP	_	_	Standard	1-20A	16	4"	Black	
0FHA0002SXJ	OFHA0002XP	FHA2BP	_	-	Heavy Duty	25-30A	12	4"	Orange	
-	0FHA0030XP	FHA30BP	0FHA0030Z	FHA30	Heavy Duty with 30A Fuse	25-30A	12	4"	Orange	
-	0FHA0001XPGL0	20-1010	-	-	Smart Glow	-	-	4"	Red	

#### ATO® In-line Panel Mount Blade Fuse Holders - AFH Series

Versatile fuse holder for in-line or snap mount panel applications. Interlock body design allows fuse holders to be snapped together. Supplied with 8" loop of 14 gauge black wire.



Use with ATO 25 and 30A fuses. Supplied with 8" loop of 10 gauge orange wire. Download additional technical information at: littelfuse.com/AFH





33

### JCASE & Glass Fuse Holders



### JCASE® In-Line Cartridge Fuse Holders - FHJC & FHJ Series

In-line fuse holders for JCASE fuses available with brackets covers or wire sizes 10AWG (up to 40A) or 8AWG (up to 60A). Additional information: littelfuse.com/FHJC

PART NUMBERS		DETAILS	AMPERAGE	INGRESS	W	IRE DETAI	LS	BRACKET	COVER
BULK 250-PC	BULK 50-PC	DETAILS	AWIFENAUE	INUNESS	GAUGE	LENGTH	COLOR	DNAUKET	COVEN
FHJC1001G	-	Standard	up to 40A	IP67	10AWG	4"	Red	-	•
FHJC1002G	FHJC1002L	Heavy Duty	up to 60A	IP67	8AWG	4"	Red	_	•
FHJC2002G	FHJC2002L	Heavy Duty	up to 60A	IP67	8AWG	4"	Red	•	•
0FHJ1001G	_	Standard	up to 40A	_	10AWG	4"	Red	-	-
0FHJ1002G	-	Heavy Duty	up to 60A	_	8AWG	4"	Red	-	-
0FHJ2001G	_	Standard	up to 40A	_	10AWG	4"	Red	•	_
0FHJ2002G	-	Heavy Duty	up to 60A	-	8AWG	4"	Red	•	-



#### Glass Fuse In-line Twist-Lock Fuse Holders • FNY Series

Constructed of weather resistant nylon. Simple "twist-lock" allows easy fuse removal and replacement. Supplied with 8" loop of 14 gauge black wire and one spring. Use with Glass SFE 4, 6, 71/2, 9, 14, 20, AGA, AGC, AGW and AGX Fuses up to 20 amps. Additional information: littelfuse.com/FNY

CARDED P.	ART NUMBERS	DETAILS	AMPERAGE		WIRE DETAILS		
MATERIAL	CATALOG	DETAILS	AWIFERAGE	GAUGE	LENGTH	COLOR	
0FNY0001XP	FNY1BP	Holder Only	up to 20A	14	8" loop	Black	



### Glass Fuse In-Line Heavy Duty Fuse Holders • FNY Series

Spring loaded heavy duty glass fuse holder includes AGC 20A or 30A fuse for GM air conditioner, heater blower motors or other heavy duty applications. Supplied with two 4" wire leads of 12 gauge orange wire. FNY20BP includes 20A fuse. FNY30BP includes 30A fuse. Additional information: littleffuse.com/FNY

CARDED PART NUMBERS		DETAILS	AMPERAGE		WIRE DETAILS		
MATERIAL	CATALOG	DETAILS	AWIFLIAGE	GAUGE	LENGTH	COLOR	
0FNY0020XP	FNY20BP	With 20A Fuse	20A	12	4"	Orange	
0FNY0030XP FNY30BP		With 30A Fuse	30A	12	4"	Orange	



### Glass Fuse In-Line Bayonet Knob Fuse Holders • FHP Series

Constructed of tough black thermoset (UL94V0). Includes 3 springs for various fuse sizes and spring-locked, bayonet type knob. Supplied with 15" loop of 14 gauge red wire. Use with Glass SFE 71/2, 9, 14, 20, AGA, AGC, AGW and AGX Fuses up to 20 amps. Additional information: littelfuse.com/FHP

BOXED PA	RT NUMBERS	DETAILS	AMPERAGE			
MATERIAL	CATALOG	DETAILS	AWIPERAGE	GAUGE	LENGTH	COLOR
0FHP0001Z FHP1		Holder Only	up to 20A	14	15" loop	Red



### Glass Fuse In-line Fuse Holders

Holders accept SFE and AGC fuses through 30A. Supplied with wire loop which can be cut and spliced. Holder twist-locks the fuse in place. Available with the fuse. Additional information: littelfuse.com/3031

PART NUMBERS		S	DETAILS	AMPERAGE	WIRE DETAILS			
BULK	BOXED	RETAIL	DETAILS	AWIFENAUE	GAUGE	LENGTH	COLOR	
3031-0	3031-0-BX	3031-0-BP	Holder Only	up to 30A	14	8" loop	Black	
3031-20	3031-20-BX	3031-20-BP	With 20A Fuse	20A	14	8" loop	Black	
3031-30	3031-30-BX	_	With 30A Fuse	30A	14	8" loop	Black	



#### 3AG Shock-Safe Panel Mount Fuse Holders

Designed to eliminate the possibility of electrical shock, as defined in IEC standards 65 and 257. Shock-Safe fuse holders feature a low profile body, finger-grip knob and anti-tease feature that eliminates circuit interruption when knob is accidentally depressed.

CARDED MATERIAL NUMBER	VOLTAGE	AMPERAGE	TERMINALS
03453LF2XP	250V	20A	¼" straight NEMA/DIN quick connect
03453LF8XP	250V	20A	3/16" straight dual purpose solder

### Add-A-Circuit® & Power Feed



### ATO® Add-A-Circuit® Kit

Allows easy installation of additional circuits without cutting or splicing. Turns one fuse slot into two while providing protection for both circuits. Maintains new car warranty. Use with ATO Fuses up to 10 amps. Includes ATO 3, 5, 7.5 and 10 amp fuses.

BOXED PAR	T NUMBERS	CARDED PAR	T NUMBERS
MATERIAL NUMBER CATALOG NUMBER		MATERIAL NUMBER	CATALOG NUMBER
0FHA0200Z FHA200		0FHA0200ZP	FHA200BP



#### MINI® Add-A-Circuit® Kit

Same as ATO Add-A-Circuit except for use with MINI Fuses up to 10 amps. Includes MINI 3, 5, 7.5 and 10 amp fuses.

BOXED PAR	T NUMBERS	CARDED PAR	T NUMBERS
MATERIAL NUMBER CATALOG NUMBER		MATERIAL NUMBER	CATALOG NUMBER
0FHM0200Z FHM200		0FHM0200ZP	FHM200BP



#### LP MINI® Add-A-Circuit® Kit

Same as ATO Add-A-Circuit except for use with LPMINI Fuses up to 10 amps. Includes LPMINI 3, 5, 7.5 and 10 amp fuses.

BOXED PART NUMBERS	CARDED PART NUMBERS
MATERIAL NUMBER	MATERIAL NUMBER
FHLM0200Z	FHLM0200ZPA



### MICRO2® Add-A-Circuit® Kit

Same as ATO Add-A-Circuit except for use with MICRO2 Fuses up to 10 amps. Includes MICRO2 3, 5, 7.5 and 10 amp fuses.

BOXED PART NUMBERS	CARDED PART NUMBERS
MATERIAL NUMBER	MATERIAL NUMBER
FHM20200Z	FHM20200ZPA



### **Battery Power Feed Kit**

Attaches directly to battery terminal. Allows the addition of up to 3 circuits. Includes MINI fuse in-line fuse holder with protective cap. Also can be used as a frame ground. Constructed of durable brass for optimal conductivity...

CARDED PART NUMBERS					
MATERIAL NUMBER CATALOG NUMBER					
0BPF0001ZP	BPF1BP				

Caution: Fusetaps are not a recommended alternative for adding circuits because they can stress the terminals in the fuse block. This situation can create a loose fitting fuse, which in turn produces excessive heat, which can cause nuisance blows, even melting of the fuse and fuse block and possibly an expensive repair in the future. When a fusetap is used, in many cases there is no fuse protecting the new circuit, a condition which can also present a hazard.

### Fuse Pullers and Battery Accessories



#### **Fuse Tester and Puller**

Conveniently and easily tests ATO and MINI blade fuses either in or out of the fuse block, with or without vehicle battery power. Indicator light on tester glows bright green when fuse is good. Fuse puller end allows for easy fuse removal and replacement. 24V maximum.

#### Fuse Pullers

Fuse puller allows for easy fuse removal and replacement.



BOXED PAR	T NUMBERS	CARDED PAR	RT NUMBERS	
MATERIAL NUMBER	CATALOG NUMBER	MATERIAL NUMBER	CATALOG NUMBER	DESCRIPTION
00970019X	097019	00970019XP	097019BP	ATO & MINI Fuse Puller / Tester
00970023Z	097023	00970023XP	097023BP	Tri-Puller™ — Glass Fuses, Ceramic Type Fuses, ATO and MINI Blade Fuse Puller
-	097026	00970026XP	097026BP	MAXI Blade Fuse Puller
00970038M	097038	00970038XPA	_	ATO and MINI Fuse Puller
-	-	00970053XP	-	JCASE Fuse Puller
00970025N	_	00970025XPA	-	MICRO2 / MICRO3 Fuse Puller
00970054N	_	00970054XPA	_	MCASE Fuse Puller



### Anti-Theft Battery Master Switch

- Available in two versions, Fused and Detachable.
- Fused version maintains current to all electrical circuits such as the alarm, on-board computer, central locking system and radio memory presets.
- Detachable version features a special disconnect that allows the battery to easily be removed for antitheft protection. Perfect for seasonal storage needs or easy off vehicle battery charging for Autos, Motorcycles, RV's, Boats, etc.
- Generate sales with the lowest cost anti-theft devices available on the market today.
- A simple turn of the knob isolates the battery and makes the vehicle unable to start.
- Makes anti-theft protection affordable when compared to expensive alarm systems.
- Eliminates complicated installation no special electrical or mechanical expertise required.
- Fits all standard Top Mount Post batteries. Can be used with Side Mount Post batteries by using a Top Mount Adapter Post (not included).
- Works on 12 to 24 volt systems up to 135 amperes.

CARDED PAR	RT NUMBERS	DECORPORTION
MATERIAL NUMBER CATALOG NUMBER		DESCRIPTION
0ATD0200XBP ATD200BP		Anti-theft Battery Master Switch – Detachable
0ATD0300ZBP ATD300BP		Anti-theft Battery Master Switch – Fused

### Multiple Position Fuse Blocks







### BMZ Series • Battery Mount ZCASE® Fuse Holder

The BMZ fuse holder allows you to mount fusing directly to a post style battery without any special hardware. The isolated bolts eliminate the traditional need for nylon nuts and fuses can be assembled using standard M8 threaded hardware.

- Mounts directly to a post style of battery
- Available in 2 or 3 outputs
- Fusing directly at the battery allows location of larger power distribution boxes outside of the engine compartment while assuring protection of the supply cable

Download additional technical information at: littelfuse.com/BMZ

F	PART NUMBERS		POSITIONS	DESCRIPTION
BULK	BOXED	RETAIL	POSITIONS	DESCRIPTION
882-854	_	_	2	2 Way Bus Bar & Stud Assembly
882-853	-	- 3	3	3 Way Bus Bar & Stud Assembly
876-199	_	_	_	Battery Terminal
901-325	-	-	-	Red Rubber 2 or 3 Way Cover
-	0FHZ00853-BX	-	2	Kit: 876-199 (terminal mount), 882-854 (2 way bus bar) 901-325 (red cover), 1X M8 Bolt, 3x M8 Nuts
-	0FHZ00854-BX	-	3	Kit: 876-199 (terminal mount), 882-853 (3 way bus bar) 901-325 (red cover), 3x M8 Nuts




#### ATO® Fuse Blocks with Common Feed

Multi-position black thermoplastic fuse block for ATO fuses. Contacts are recessed for additional safety and a recession in the center of the block accepts a label.

- Common hot feed stud terminal is10-32 with hexnut, flat washer and lockwasher
- Blade terminals are .25" wide (6.4mm)
- Four .218" (5.5mm) diameter mounting holes take #10 screws
- Size: 3.375" wide x .812" high (85.7 x 20.6mm)
- Mounting holes 1.06" (27.0mm) on centers, widthwise.

Download additional technical information at: littelfuse.com/Fuseholders

P	PART NUMBERS		VOLTAGE	MAX	MAX FUSE	FUSE	DIMENSIONS	MOUNTING HOLES
BULK	BOXED	RETAIL	VOLTAGE	CONTINUOUS CURRENT	RATING PER CIRCUIT	POSITIONS	DIMENSIONS	ON CENTERS
46377-6	46377-6-BX	46377-6-BP	12-24V DC	150A	25A	6	2.47"L x 3.375"W x .812"H	.625"
46377-8	46377-8-BX	-	12-24V DC	150A	25A	8	3.09"L x 3.375"W x .812"H	1.25"
46377-10	46377-10-BX	-	12-24V DC	150A	25A	10	3.72"L x 3.375"W x .812"H	1.875"
46377-12	46377-12-BX	-	12-24V DC	150A	25A	12	4.34"L x 3.375"W x .812"H	2.5"
46377-18	46377-18-BX	-	12-24V DC	150A	25A	18	6.22"L x 3.375"W x .812"H	4.375"
46379-6	46379-6-BX	-	12-24V DC	150A	25A	6	_	_
46379-8	46379-8-BX	-	12-24V DC	150A	25A	8	_	_



### ATO® Fuse Blocks with 1/4" Quick Connect Terminals

Use with ATO fuses up to 15 amps. Available in 5 pole unit with removable clear protective cover. Available in side or bottom positioned 1/4" Q.C. terminal configurations. Unit with bottom Q.C. terminals includes detachable side mounting brackets.

Download additional technical information at: littelfuse.com/Fuseholders



	PART NUMBERS				PROTECTIVE
		CATALOG NUMBER	DETAILS	AMPERAGE	COVER
03500417TXN	03500417XP	350417BP	1/4" Q.C. side position	2-20A	•
03500418TXN	03500418XP	350418BP	¼" Q.C. bottom position (includes mounting brackets)	25-30A	•

### Multiple Position Glass Fuse Blocks





### Omni-Blok® Fuse Blocks with 1/4" Quick Connect Terminals

For 1/4" x 1-1/4" glass fuses. Available in one through twelve pole units. Units may be easily broken apart as needed to obtain the desired number of poles. Rated at 20A, 300 V

Download additional technical information at: littelfuse.com/Fuseholders

PART NU	MBERS	DUI EC	VOLTAGE	AMP	
BULK	CARDED	FULLS	VULIAGE		
03540801ZXGY	_	1	300V	20A	
03540802ZXGY	00MN0002XP	2	300V	20A	
03540803ZXGY	-	3	300V	20A	
03540804ZXGY	00MN0004XP	4	300V	20A	
03540805ZXGY	-	5	300V	20A	
03540806ZXGY	-	6	300V	20A	

PART NU	MBERS	DUI ES	VOLTAGE	AMP	
BULK	CARDED	FULES	VULIAGE	AIVIF	
03540807ZXGY	-	7	300V	20A	
03540808ZXGY	-	8	300V	20A	
03540809ZXGY	-	9	300V	20A	
03540810ZXGY	-	10	300V	20A	
03540811ZXGY	_	11	300V	20A	
03540812ZXGY	-	12	300V	20A	

#### Common Hot Feed Glass Fuse Block

Fiber base with 11/64" (4.4mm) diameter mounting holes. Solid brass busbar, phosphor-bronze fuse clips. Brass terminals and screws.

Download additional technical information at: littelfuse.com/Fuseholders



5	PART NUMBERS			MAX FUSE RATING	FUSE	D.1.451/0/01/0	DUODAD	
	BULK	BOXED	RETAIL	PER CIRCUIT	POSITIONS	DIMENSIONS	BUSBAR	
	M-414-01	-	M-414-01-BP	20A	4	2.75"L x 2.24"W x .625"H	•	
	M-415-01	_	_	20A	5	3.50"L x 2.24"W x .625"H	•	
	M-641-01	M-641-01-BX	M-641-01-BP	20A	6	4.25"L x 2.24"W x .625"H	•	
	M-643-01	M-643-01-BX	M-643-01-BP	20A	8	5.75"L x 2.24"W x .625"H	•	
	M-647-01	-	-	20A	12	8.75"L x 2.24"W x .625"H	•	

#### M-674 • Combination Glass Fuse Block and Terminal Block

Combination Fuse Block & Terminal Block For SFE 20A or 3AG (AGC) fuses. Common hot feed to four independently-fused circuits, and common ground strip for four circuits. Solid brass busbars, terminals and terminal screws. Nickel-plated phosphor-bronze fuse clips. Two eyelet holes for mounting with 3/16" (4.8mm) screws, 2.25" (57.2mm) on centers.

Download additional technical information at: littelfuse.com/Fuseholders



F	PART NUMBER	S	MAX FUSE RATING	FUSE		
BULK	BOXED	RETAIL	PER CIRCUIT	POSITIONS	DIMENSIONS	BUSBAR
M-674	M-674-BX	M-674-BP	20A	4	3.50"L x 2.75"W x .781"H	•

### Laminated Base Fuse Block with Screw Terminals

For 1/4" x 1-1/4" glass fuses. Available in one through twelve pole units. Rated at 20A, 300V. Download additional technical information at: littelfuse.com/Fuseholders



PART NU	PART NUMBERS		VOLTAGE	AMP	PART NU	PART NUMBERS		VOLTAGE	AMP
BULK	BOXED	POLES	VULIAGE	AIVIP	BULK	BOXED	POLES	VULIAGE	AIVIP
03560001Z	_	1	300V	20A	03560007Z	-	7	300V	20A
03560002Z	-	2	300V	20A	03560008Z	-	8	300V	20A
03560003Z	_	3	300V	20A	03560009Z	-	9	300V	20A
03560004Z	-	4	300V	20A	03560010Z	-	10	300V	20A
03560005Z	-	5	300V	20A	03560011Z	_	11	300V	20A
03560006Z	-	6	300V	20A	03560012Z	-	12	300V	20A

### Terminal Blocks



### M-42X Individual Feed Screw Terminal Blocks

Moisture-resistant molded Bakelite insulator base with barrier strips. Nickel-plated brass terminal links and 8-32 binding head screws.

Download additional technical information at: littelfuse.com/TerminalBlocks

P.	PART NUMBERS		NUMBER OF	TERM	INALS		MOUNTING HOLE	
BULK	BOXED	RETAIL	POSITIONS	MATERIAL	SIZE	DIMENSIONS	DIMENSION	
M-426	M-426-BX	M-426-BP	4	Nickel-Plated Brass	8-32	3.22"L x 1.31"W x .67"H	2.81" (71.4mm) on centers	
M-427	M-427-BX	M-427-BP	6	Nickel-Plated Brass	8-32	4.33"L x 1.31"W x .67"H	3.93" (99.9mm) on centers	
M-428	M-428-BX	M-428-BP	8	Nickel-Plated Brass	8-32	5.46"L x 1.31"W x .67"H	5.06" (128.5mm) on centers	
M-429	M-429-BX	M-429-BP	10	Nickel-Plated Brass	8-32	6.59"L x 1.31"W x .67"H	6.19" (157.2mm) on centers	
M-456	M-456-BX	-	14	Nickel-Plated Brass	8-32	8.84"L x 1.31"W x .67"H	8.44" (214.4mm) on centers	



### 4721 Individual Feed Stud Terminal Blocks

Moisture-repellent phenolic insulator base with brass stud terminals. Hexnuts, flat washers and lockwashers included. Two mounting holes accept 3/16" (4.8mm) screws (not included).

Download additional technical information at: littelfuse.com/TerminalBlocks

PART NUMBERS		NUMBER OF TE		INALS	D.11.45.11.01.01.10	MOUNTING HOLE	
BULK	BOXED	RETAIL	POSITIONS	MATERIAL	SIZE	DIMENSIONS	DIMENSION
4721-P2	4721-P2-BX	-	2	Brass	10-32	2.68"L x .5/8"W x 27/32"H	1.87" (47.5mm) on centers
4721-P3	4721-P3-BX	-	3	Brass	10-32	3.25"L x .5/8"W x 27/32"H	2.50" (63.5mm) on centers
4721-P4	4721-P4-BX	-	4	Brass	10-32	3.87"L x .5/8"W x 27/32"H	3.12" (79.2mm) on centers
4721-P5	4721-P5-BX	-	5	Brass	10-32	4.5"L x .5/8"W x 27/32"H	3.75" (95.3mm) on centers
4721-P6	4721-P6-BX	-	6	Brass	10-32	5.12"L x .5/8"W x 27/32"H	4.38" (111.3mm) on centers
4721-P8	4721-P8-BX	-	8	Brass	10-32	6.37"L x .5/8"W x 27/32"H	5.62" (142.7mm) on centers
4721-P10	4721-P10-BX	-	10	Brass	10-32	7.62"L x .5/8"W x 27/32"H	6.87" (174.5mm) on centers
4721-P12	4721-P12-BX	_	12	Brass	10-32	8.87"L x .5/8"W x 27/32"H	8.12" (206.2mm) on centers
4721-P14	4721-P14-BX	-	14	Brass	10-32	10.12"L x .5/8"W x 27/32"H	9.37" (238.0mm) on centers



### 4758 & 4755 Individual Feed Stud Terminal Blocks

Moisture-repellent molded insulator base with barrier strips. Two mounting holes accept 1/4" (6.3mm) screws. Hardware sold separately.

Download additional technical information at: littelfuse.com/TerminalBlocks

PART NUMBERS		NUMBER OF TERMINALS				MOUNTING HOLE		
BULK	BOXED	RETAIL	POSITIONS	MATERIAL	SIZE	DIMENSIONS	DIMENSION	
4758	4758-BX	-	4	Steel	10-24	4.5"L x .5/8"W x 27/32"H	3.75" (95.3mm) on centers	
4755	4755-BX	-	5	Steel	10-24	5.25"L x .5/8"W x 27/32"H	4.5" (114.3mm) on centers	

### Terminal Blocks



### M-449 & M-448 Common Busbar Terminal Blocks

Moisture-resistant molded thermoplastic insulator base with solid brass busbar that safely carries up to 150A. Two 1/4-20 brass studs with hexnuts. 8-32 round head screws for attachment of wires. Two mounting holes accept No. 10 countersink flathead screws that are 5.19" (131.5mm) on centers for 10-gang version.

Download additional technical information at: littelfuse.com/TerminalBlocks

	PART NUMBER	S	NUMBER OF	TERMINALS		D.I. 4511010110		
BULK	BOXED	RETAIL	POSITIONS	MATERIAL	SIZE	DIMENSIONS	BUSBAR	
M-449	M-449-BX	M-449-BP	10	Brass	8-32	5.75"L x 1.25"W x 1.031"H	•	
M-448	M-448-BX	_	20	Brass	8-32	5.75"L x 1.25"W x 1.031"H	•	
M-448-02	-	-	20	Tin-Plated Brass	8-32	8.875"L x 1.25"W x 1.031"H	•	



### 46206-04 Common Busbar Terminal Blocks

Moisture-repellent thermoset plastic insulator base with 3/16" (4.76m) diameter mounting holes. Eyelets are 3.125" (79.4mm) on centers.

Download additional technical information at: littelfuse.com/TerminalBlocks

F	PART NUMBERS	3	NUMBER OF	TERMINALS			
BULK	BOXED	RETAIL	POSITIONS	MATERIAL	SIZE	DIMENSIONS	BUSBAR
46206-04	46206-04-BX	-	4	Brass	10-32	3 7/8"L x 5/8"W x 27/32"H	•





P.	PART NUMBERS				D.I. 451/0/01/0	MOUNTING HOLE	
BULK	BOXED	RETAIL	NUMBER OF POSITIONS	MATERIAL	DIMENSIONS	DIMENSION	
86099-2	86099-2-BX	_	2	Brass	1.53" long (38.9mm)		
86099-3	86099-3-BX	-	3	Brass	2.43" long (61.7mm)	910" (23.1mm) on centers,	
86099-4	86099-4-BX	_	4	Brass	3.34" long (84.8mm)	0.21" (5.3mm) dia.	
86099-5	86099-5-BX	-	5	Brass	4.24" long (197.7mm)		

### 86126 Copper Busbars



P	PART NUMBERS				D.1.4511010110	MOUNTING HOLE
BULK	BOXED	RETAIL	NUMBER OF POSITIONS	MATERIAL	DIMENSIONS	DIMENSION
86126-2	86126-2-BX	-	2	Copper	1.41" x .560" (35.8 x 14.2mm)	.910" (23.11mm) on centers
86126-4	86126-4-BX	_	4	Copper	3.23" x .560" (82.1 x 14.2mm)	2.73" (69.34mm) on centers
86126-6	86126-6-BX	-	6	Copper	5.05" x .560" (128.3 x 14.2mm)	4.55" (115.57mm) on centers
86126-8	86126-8-BX	-	8	Copper	6.87" x .560" (174.5 x 14.2mm)	6.37" (161.79mm) on centers
86126-12	86126-12- BX	-	12	Copper	10.51" x .560" (267.0 x 14.2mm)	10.01" (254.25mm) on centers



## Power Distribution Modules

Power Distribution Modules (PDMs) are devices that accept electrical power from one or more wires (inputs) and then distribute it to multiple cables (outputs). The PDMs also accept power protection and control devices from one or more fuse, circuit breaker, relay, diode, or even solid state and electronic circuitry and distribute to multiple outputs.

### **Blade or Bolt-Down Fuse?**

DC (automotive) fuses are offered in two basic forms: Blade or Bolt Down.

**Blade & Cartridge** fuses can be hand inserted into a fuse holder. These fuses provide protection for several amperage ratings up to 70A. They are well suited to protect smaller to medium diameter wires that are usually some distance from the battery. Single blade fuse holders are often called 'In-Line' fuse holders as they are spliced into the wiring. Remember to place the fuse holder as close to the battery and as far away from the load as possible, so that it protects the wire from a short anywhere along its length. Any short between the power source and the fuse is not protected. Littelfuse blade fuses include: MICRO2®, MICRO3®, MINI®, LP MINI®, ATO®, MAXI, MCASE®, MCASE\*, JCASE® and LP JCASE®.

**Bolt Down** fuses need to be secured to the fuse holder with a screw or nut/bolt. These fuses provide protection from 30A to 600A. They are well suited to protect medium to large diameter wires that are usually closer to the battery. Ring terminals are crimped onto cables that are connected to these holders and spliced into the wiring. Remember to place the fuse holder as close to the battery and as far away from the load as possible, so that it protects the wire from a short anywhere along its length. Any short between the power source and the fuse is not protected which is why you should have master fusing as close the battery as possible. Littelfuse bolt-down fuses include: MIDI®, MEGA®, CF8 and ZCASE®.

Also, there are still a wide variety of applications that use glass tube fuses. These are typically lower current values and are becoming less popular for most automotive applications due to their size, form factors, and lack of color coding.





### Hard-Wired Boxes

### HWB Series - Compact Sealed Hard-Wired Boxes for 2.8mm Style Fuses & Relays

The HWB series hard-wired boxes are sealed units that accept any 2.8mm style fuses, relays, circuit breakers or diodes depending on which HWB model is selected. The HWB series is the perfect fit for accessory circuits and overflow circuits from your main power distribution module.

The series features durable construction, IP67 & IP69K ratings, compact sizes, gasket sealed covers and multiple mounting types. See chart below for specific details. The HWB series eliminates the use of internal bussing allowing the user or design engineer to customize the circuitry utilizing direct wire-to-component connections. TPAs (terminal position assurance locks) give secondary locking protection of the wire leads, which aid in prevention of leads from being pulled out and snap onto the back after wires are installed.

- · Accepts a combination of 2.8mm components MINI® fuses, relays, circuit breakers or diodes. (sold separately)
- Cover tethers available to prevent loss of component during service.
- HWB60 series are modular and can be dovetailed together to expand circuit protection capacity. They can also be interlocked to other PDMs and fuse holders (FLEC Flexible Electrical Control Center and MEGA/MIDI Flex fuse holder)
- HWB60 and HWB18 series uses Delphi Metri-Pack 280 terminals, cable seals and cavity plugs. Download datasheet for specific details.
- HWB12 and HWB6 series are available with black or clear covers for easy component status identification.
- HWB12 and HWB6 series use TYCO MCP terminals, cable seals and cavity plugs. See datasheet for specific details.

Datasheet, 3D Models, 2D Prints and additional information: littelfuse.com/HWB











	PART NUME	BERS	BAAV	144V FUOF					TERMI (sold sep		k	KIT CO	ONTE	NTS	
SERIES	BULK	RETAIL	MAX CONTINUOUS CURRENT	MAX FUSE RATING PER CIRCUIT	NUMBER OF CAVITIES	MOUNTING TORQUE	INGRESS PROTECTION	DIMENSIONS	DELPHI METRI-PACK	TYCO MCP	COVER	AssureLatch	GASKET	TPAs	BRACKET
HWB60-AL	PDM71001ZXM	-	250A	30A	60	4-6 Nm	IP67 & IP69K	113x52x82mm	•		Black	•	•	•	
HWB60	PDM21001LXM	-	250A	30A	60	4-6 Nm	IP67 & IP69K	113x52x82mm	•		Black		•	•	
HWB18	PDM31001ZXM	-	200A	30A	18	5.5-6.5 Nm	IP67 & IP69K	60x38x74mm	•		Black		•	•	•
HWB18	PDM31002ZXM	-	200A	30A	18	5.5-6.5 Nm	IP67 & IP69K	60x38x74mm	•		Black		•	•	
HWB12	PDM33001ZXM	_	130A	30A	12	5.5-6.5 Nm	IP67 & IP69K	83x70x44mm		•	Clear	•	•	•	
HWB12	PDM33003ZXM	-	130A	30A	12	5.5-6.5 Nm	IP67 & IP69K	83x70x44mm		•	Clear	•	•	•	•
HWB6	PDM32001ZXM	_	68A	30A	6	5.5-6.5 Nm	IP67 & IP69K	71x64x36mm		•	Clear	•	•	•	
HWB6	PDM32003ZXM	-	68A	30A	6	5.5-6.5 Nm	IP67 & IP69K	71x64x36mm		•	Clear	•	•	•	•

### Hard-Wired Boxes & Power Distribution Modules



### HWA20 Series • ATO® Fuse Hard-Wired Box

Compact hard-wired fuse holder holds up to 10 ATO blade fuses, with a combined amperage up to 210A. Perfect for accessory circuits, overflow circuits from main power distribution module, or as a main module on smaller vehicles.

- Without internal bussing: enables the user to customize the circuitry.
- Dovetail slots on the sides of the box interlock with other units.
- Easy to connect wires plug into the back of the unit using industry-standard Tyco sealed power terminals.

Download additional technical information at: littelfuse.com/HWA20

	PART NUMB	ERS	MAX	MAX FUSE	FUSE	MOUNTING	INGRESS		C	CONTENT	S
SERIES	BULK	RETAIL	CONTINUOUS CURRENT	RATING PER CIRCUIT	POSITIONS	TORQUE	PROTECTION	DIMENSIONS	COVER	GASKET	TPAs
HWA20	PDM61001ZXM	-	210A	40A	10	4-6 Nm	IP67	161x40x52mm	•	•	•



### MTR Series • (2+2) MINI® & JCASE® Fuse Hard-Wired Box

Sealed low to medium current fuse holder houses two JCASE cartridge fuses and two MINI bladed fuses. Holder is gasket-sealed to protect fuses from moisture and contamination. Fuses are internally bussed to a single main power stud – one input powers four fuse circuits. Utilizes the MINI fuse for fast-acting 2-30A circuit protection and the JCASE cartridge style fuse with increased time delay for 20-60A medium current circuits. Output circuits are designed for use with Delphi terminals.

Download additional technical information at: littelfuse.com/MTR

	PART NUMB	ERS	MAX	MAX INPUT	FUSE	MOUNTING	INGRESS		C	ONTENT	S	l
SERIES	BULK	RETAIL	CONTINUOUS CURRENT	CURRENT	POSITIONS	TORQUE	PROTECTION	DIMENSIONS	COVER	GASKET	TPAs	
MTR	BPDMA104HXF1	-	100A	2-60A	4	6-8 Nm	IP67	86x34x77mm	•	•	•	



### LTX Series • 4 position MEGA® & 2 position MINI® Fuse Box

The LTX Power Distribution Module is a high current sealed primary fuse box that can be placed in the battery box, or near the battery box to fuse major feeder cables. Featuring bussed input to all 6 MEGA and 2 MIDI fuses. All bolt down connections are made inside of the seals which enhances the environmental protection of the box.

Download additional technical information at: littelfuse.com/LTX

	PART NUME	BERS		MAX	FUSE	MOUNTING	INGRESS		(	CONTENTS	S	
SERIES	BULK	RETAIL	VOLTAGE	CONTINUOUS CURRENT	POSITIONS	TORQUE	PROTECTION	DIMENSIONS	COVER	GASKET	BUSBAR	
LTX	07981002ZXS	-	6-32V DC	240A	6	10-12 Nm	IP66	231x312x60mm	•	•	•	



#### MDB Series • MIDI® Fuse Distribution Box

Internally bussed, water-proof and dust-proof fuse holder developed for high current loads, and harsh conditions. The unit is well-suited for near-the-battery applications and can be mounted in exposed locations to fit your design. Available for 2 or 3 MIDI fuses and includes the cover seal and M5 thread bolts for a fuse installation. Kits include seals, plugs and caps. Fuses are sold separately.

- AssureLatch™ Technology keeps the cover securely in place while allowing for fast service.
- Included tether connects cover to base preventing misplacement.
- The module is internally bussed allowing for high current power distribution.
- Sealed to IP67 and IP69K for maximum flexibility in mounting location.

Download additional technical information at: littelfuse.com/MDB

PART NU	JMBERS	ES	VOLTAGE	MAX	MAX FUSE	MOUNTING	INGRESS	DINAFNIOLONIO		CONTENTO
BULK	BOXED	POL	VULIAGE	CONTINUOUS CURRENT	RATING PER CIRCUIT	TORQUE	PROTECTION	DIMENSIONS		CONTENTS
04980932ZXT	_	2	6-58V DC	200A	200A	6-8 Nm	IP67 & IP69K	131x68x38mm	2-pole box with	busbar and nuts
04980933ZXT	-	3	6-58V DC	200A	200A	6-8 Nm	IP67 & IP69K	131x68x38mm	3-pole fuse box	with busbar and nuts
-	04980932.X	2	6-58V DC	200A	200A	6-8 Nm	IP67 & IP69K	131x68x38mm	Input: 1x 25 mm² cap	Output: 2x 6-10 mm² seal
-	04980933.X	3	6-58V DC	200A	200A	6-8 Nm	IP67 & IP69K	131x68x38mm	1x 25 mm² seal	3x 10-16 mm <sup>2</sup> seal 1x plug & 1x 6-16 mm <sup>2</sup> cap

### Power Distribution Modules



### LX Series • 200A & 600A • ATO® & MIDI® Fuse PDM

Protect high and low-amp circuits while providing a collection point for ground returns, and eliminate battery box clutter and damage to battery terminals when adding circuits. Combines an ignition protected fuse block with screw termination. Holds four 30A-200A MIDI fuses and six 1A-30A ATO fuse locations. Negative bus provides common location for ground returns.

• The 880094 provides one fused input feeding the unit and other fuses while, the 880089 has an unfused input feeding the fuse circuits.

Download additional technical information at: littelfuse.com/LX

SERIE	S	PART NUMB	ERS	MAX CONT.	MAX FUS PER CI	E RATING IRCUIT	FUSE	TERMINAL	INGRESS	DIMENSIONS	C	CONTENT	S
022		BULK	RETAIL	CURRENT	MIDI	AT0	POSITIONS	STUD TORQUE	PROTECTION	22.10.0.10	COVER	GASKET	PULLER
LX		880089	_	600A	170A	30A	10	20 Nm	IP59K	165x127x51mm	•	•	•
LA		880094	-	200A	170A	30A	10	20 Nm	IP59K	165x127x51mm	•	•	•



#### XT Series • 350A • ATO® & MIDI® Fuse PDM

The XT combines an ATO fuse block that has integrated sealed plug outputs (FCI APEX 2.8mm female 4-way connector p/n 54200409) and a MIDI fuse block that consolidates up to seven circuits from 1–200A. Three 30–200A MIDI fuse locations are ideal for high-amp circuits and four 1–40A ATO fuse locations for low-amp circuits. Tin-plated copper busbar and stainless steel studs and hardware provides superior corrosion resistance.

Download additional technical information at: littelfuse.com/XT

SERIES	PART NUMB	ERS	MAX CONTINUOUS	MAX FUS PER C	E RATING IRCUIT	FUSE POSITIONS	TERMINAL	INGRESS	DIMENSIONS	CONT	ENTS	
	BULK	RETAIL	CURRENT	MIDI	AT0		STUD TORQUE	PROTECTION		COVER	GASKET	
XT	880073	-	350A	170A	30A	7	20 Nm	IP59K	152x102x45mm	•	•	



### HPDM Series • 600A • High Power MEGA® Fuse PDM

The 2-Pole High Power Distribution Module (HPDM) provides two high current MEGA fuse protected circuit outputs as well as an un-fused output that can optionally be used to parallel multiple modules or deliver power to circuits which do not require circuit protection or to daisy chain multiple devices. Output studs feature a poka-yoke design to aid in installation.

Download additional technical information at: littelfuse.com/HPDM

SERIES	PART NUME	K RETAIL CURR		MAX FUSE RATING	FUSE POSITIONS	MOUNTING	INGRESS	DIMENSIONS	CONT	TENTS
	BULK	RETAIL	CURRENT	PER CIRCUIT		TORQUE	PROTECTION		COVER	GASKET
HPDM	880195400	-	600A	300A	2	30 Nm	IP67 & IP69K	129x125x45mm	•	•



### FLEC® Series • Configurable Flexible Electrical Center

The Flexible Electrical Center (FLEC) is a power distribution module for the commercial vehicle market. It accommodates circuit protection components in a compact, sealed footprint. The PCB accepts active and passive devices. Part number below is a standard market version but FLEC is configurable to your custom electrical schematic and can be programmed to create a simple "plug-and play" system.

- · High component density maximizes available space and limits the number of additional units required.
- The versatile nature of the FLEC unit means it can accept a large number of component types.
- Rugged and sealed, the unit boasts an IP67 rating which allows it to be mounted in locations susceptible to moisture and dirt without any adverse effects
- Input stud caps prevent accidental short circuit while performing maintenance to and around the box.

Download additional technical information at: littelfuse.com/FLEC

SERIES	PART NUMBER	DESCRIPTION	VOLTAGE	MAX LOAD	MAX FUSE RATING	FUSE CAPACITY	RELAY CAPACITY	INGRESS PROTECTION	OUTPUT CONNECTORS
FLEC	FLEC3000Z-0	With MINI Fuses & Relays	12-24V DC	300A	30A	28	18	IP67	Delphi GT
FLEC	FLEC3000Z-0U	No Fuses or Relays	12-24V DC	300A	30A	28	18	IP67	Delphi GT



## Battery Management



### **Isolators or Combiners?**

Battery Isolators are passive (not intelligent) devices. They are a basic technology that prevents current from draining from one battery into the other. As current passes through the internal diodes there's a loss of efficiency, that equates to a voltage loss of 10-15%. Another problem arises when battery isolators are used with the more recent 'smart alternators'. Such alternators incorporate sensors which 'read' the state of the battery, but the isolator's diodes interfere with the alternator's sensors. It is therefore important to use a battery combiner in such application.

Battery combiners provide the same function as isolators, but without the substantial voltage loss, and they work in harmony with smart alternators. They also may have additional useful features, such as boost; they are smaller and lighter; and since they are installed between the battery banks, there is no need to cut the original OEM heavy cable from alternator to battery.



### **No More Dead Batteries!**

If you leave a fully charged battery connected in an inactive vehicle, it could be dead in as little as two months. Vehicles have electronics that continue to draw small quiescent currents to maintain their memory, even when the vehicle is off. Over an extended period of time this small current can drain the battery. Complete discharge of the battery can cause permanent damage and prevent proper battery recharging.

If your vehicle requires short or long term storage and has a lot of electronics (computer, TV, stereo, etc) a Low Voltage Disconnect can be installed to automatically disconnect these components when battery voltage falls below a critical threshold and automatically reconnects when the battery is recharged. This lengthens the storage life of your battery.



### Battery Isolators





#### 85-200A Smart Battery Isolators

Battery Combiners are hybrid electronic/electromechanical relays that prevent loads on the auxiliary battery from draining the starting battery. This type is more flexible than Diode Battery Isolators: works with all types of alternator; it is smaller and lighter; no efficiency loss due to diodes; allows bi-directional charging from the alternator or from shore power; reduces the load on the charging system by not connecting the auxiliary battery until the primary battery is charged to 13.2V.

- Works with most types of alternators
- Smaller and lighter than traditional isolators
- No efficiency losses due to diodes
- · Allows bi-directional charging from the alternator or from shore power
- Reduces the load on the charging system by not connecting the auxiliary battery until the primary battery is charged to 13.2V extending the life of expensive charging components.

Datasheet, wiring diagram, and 2D prints: littelfuse.com/BatteryManagement

PART NI	UMBERS			TERMINAL	INGRESS				
BULK	BOXED	AMPS	VOLTAGE	STUDS	PROTECTION	CONNECT VOLTAGE	DISCONNECT VOLTAGE	QUIESCENT CURRENT	TERMINAL STUD TORQUE
48525	48525-BX	85A	9-16V DC	5/16-24"	IP66	13.2V typical after 2min	12.7V after 1min	5mA typical, 8mA max	35 in-lbs (3.95Nm)
48530	48530-BX	200A	9-16V DC	5/16-24"	IP66	13.2V typical after 2min	12.7V after 1min	5mA typical, 8mA max	35 in-lbs (3.95Nm)

### 3 & 4 Stud Diode Battery Isolators

For vehicles with two batteries, these devices electrically isolate the batteries to prevent the battery with the higher charge from draining into that with the lower charge. In addition, both batteries can be charged simultaneously from one source.

The solid-state components are embedded to give excellent protection from adverse conditions, such as contamination and vibration. The integral heat sink provides efficient heat dissipation. The amp rating of each item is the maximum alternator rating.

Some alternators on vehicles have an integral electronic voltage regulator that requires the use of the 4-stud battery isolator. The small 4th stud is for connection to a circuit switched by the ignition switch. These alternators were first introduced by Delco and are therefore sometimes called 'Delcotron-type alternators'. Battery Isolators have a 'per leg' rating which indicates the maximum current that it can deliver to each battery. All Battery Isolators have a per leg rating equal to half the alternator rating. Thus a 48122 battery isolator with an alternator rating of 140A has a per leg rating of 70A per leg.

Additional information: littelfuse.com/BatteryManagement Schottky Diode - Comply to KKK-A-1822B spec for Ambulances



48122



48162



48070





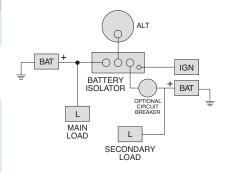




48051 48161

PART NUMBERS **TERMINALS** ALTERNATOR AMPS VOLTAGE **DIMENSIONS** NUMBER **TYPE** BULK BOXED THREADS OF STUDS 48051 48051-BX 75A 12V DC Only 2 2x 1/4" 3-1/2" x 4-15/16" x 3-11/32" 48161 48161-BX 250A 12-36V DC 3 3x 5/16" 8-½" x 4-3/16" x 3-13/32" 48092-BX 12-36V DC 3x 1/4" & 1x #10 6-½" x 3-¼" x 2-13/16" 48092 90A 4 12-36V DC 3x 5/16" & 1 #10 6" x 4-3/16" x 3-11/32" 48122 48122-BX 1404 4 Delcotron-Type 12-36V DC 3x 5/16" & 1 #10 8-1/2" x 4-3/16" x 3-13/32" 48162 48162-BX 200A 4 48070 48070-BX 70A 12-36V DC 3 3x 1/4" 5" x 3-1/4" x 2-3/16" Without Integral 48090 48090-BX 90A 12-36V DC 3 3x 1/4" 6-1/2" x 3-1/4" x 2-13/16" Electronic Voltage 48120 48120-BX 140A 12-36V DC 3 3x 5/16" 6" x 4-3/16" x 3-11/32" Regulator 48160 48160-BX 200A 12-36V DC 3 3x 5/16" 8-1/2" x 4-3/16" x 3-13/32"

### 3- Stud Wiring Diagram 48070, 48080, 48090, 48160 and 48161



### Battery Combiners & FlexMod™ Devices



#### HD Series • 300A Bi-Stable Battery Combiner

- Intelligent relay shares charge voltage between two battery banks.
- · Combines battery banks when one is being actively charged
- Disconnects them when charge voltage is removed.
- Use with high amperage smart alternators supplied in many full size pick-up trucks

Additional technical information: littelfuse.com/BatteryCombiners

PART NUMBERS	AMPS	VOLTAGE	TERMINAL STUDS	SEALING
BULK	AIVIFS	VOLIAGE	TENIVIIINAL STUDS	SEALING
880051	300A Max	12V DC	3/8"	IP67 & IP69K
880055	300A Max	24V DC	3/8"	IP67 & IP69K



#### FlexMod™ Electronic Devices

The FlexMod Series of products are compact, robust electronic modules with two inputs (one analog and one digital) and two solid state outputs (one 10A, one 200 mA) that can be programmed to do almost any job. Littelfuse offers standard units listed below to meet the most common application needs.

Additional technical information: Littelfuse.com/FlexMod

- Auto-ranging to automatically senses the voltage of the system (12 or 24V) and selects the presets appropriate to that voltage.
- Ultra low 1mA standby current means minimal battery drain especially valuable when vehicle is in storage or not in use.
- Factory programmable unit is versatile with a broad range of presets available for special applications.
- Rated for more than 1,000,000 on-off cycles unit operates for the lifetime of the vehicle. Solid state technology gives long life and low maintenance.
- Provides overvoltage and overcurrent protection to every direct load in that circuit

  for extra protection.
- Small lightweight sealed design Uses less space; mounts outside or inside. Saves money by eliminating other hardware, and provides better wire routing

PART	NUMBERS	77/05	HARNESS
BULK	BOXED	ТҮРЕ	INCLUDED
48636	48636-BX	Timer for Trailer Lighting	
-	48636-01-BX	Timer for Trailer Lighting	•
48736	48736-BX	Timer for Interior Lighting	
48610	48610-BX	Low Voltage Disconnect	
48541	48541-BX	Voltage Sensing Relay & Timer	
-	48541-01-BX	Voltage Sensing Relay & Timer	•
48540	48540-BX	Smart Battery Isolator Controller	
-	48540-01-BX	Smart Battery Isolator Controller	•

Low Voltage Disconnect - 48610: Preserves battery charge and protects battery banks by automatically disconnecting loads when battery voltage drops to a critical level.

Timer for Interior Lighting - 48636: Prevents the internal lights inside a trailer from being left on and draining the battery. Vehicle operator turns lights on with a momentary switch, allowing safe operation inside the cargo compartment. After 20 minutes the FlexMod flashes the lights and gives increasingly urgent warnings to exit the cargo compartment or reactivate the timer before the lights go out.

Smart Battery Isolator Controller - 48540: Monitors two battery banks and controls one relay or contactor to make sure starting power is protected by isolating the starting and auxiliary battery banks.

Voltage Sensing Relay & Timer - 48541: Monitors both battery voltage and ignition status, shutting down non-critical loads when the cutoff voltage is reached, or at the set time after the ignition is turned off. It is a timer and voltage sensor in one easy-to-connect unit.

### Low Voltage Disconnects





48513

### 100A • SureStart™ Compact Low Voltage Disconnects

SureStart<sup>TM</sup> Low Voltage Disconnects (LVD) electronically senses battery voltage and conserves starting power, by automatically disconnecting and reconnecting loads based on battery condition. When battery voltage falls below the programmed voltage setting for 2 minutes, non-critical loads are automatically disconnected. This operation prolongs battery life by preventing damage due to excessive discharge.

Small size and lightweight design means easier and more discrete mounting, to use space more efficiently, eliminate hardware, and give better routing of wires.

- Auto-sensing 12-24 voltage range
- Compact size and lightweight for discrete mounting
- Waterproof and dustproof to IP67
- · Convenient kits offer sealed harness, rocker or toggle switch for easy ordering and installation


Additional information: littelfuse.com/BatteryManagement





55088

58326-06	
30320-00	





48514 (12804 harness sold separately)

### 250A • SureStart™ Compact Magnum Low Voltage Disconnects

Electronically senses battery voltage and conserves starting power, by automatically disconnecting and reconnecting loads based on battery condition. When battery voltage falls below the programmed voltage setting for 2 minutes, non-critical loads are automatically disconnected. This operation prolongs battery life by preventing damage due to excessive discharge.

**12V Disconnect Voltage:** 12.05V min, 12.1V typical, 12.15V max.

When voltage drops below 12.1V, system activates the alarm for one minute and then disconnects loads.

**24V Disconnect Voltage:** 24.1V min, 24.2V typical, 24.3V max.

When voltage drops below 24.2V, system activates the alarm for one minute and then disconnects loads. **Overcurrent:** 260A - System will disconnect load and sound alarm after 3 seconds of excessive current. **Key-Off Timer:** 15 minutes typical - Optional feature, after key-off unit will wait a set time before activating alarm. One minute later, loads are shut off.

Additional information: littelfuse.com/BatteryManagement

PART NU	JMBERS	AMPS	VOLTAGE	DIMENSIONS	CONNECTOR	SEALING	HARNESS PART NUMBER	
BULK	BOXED	AIVIFS	VULIAGE	DIIVIENSIUNS	CONNECTOR	SEALING	HANNESS FART NOWIDER	
48514	48514-BX	250A at 85°C	12 to 24V DC auto-ranging	6.57" x 4.33" x 2.36"	Deutsch Type DT06-4S	IP67	12804	

### Low Voltage Disconnect Accessories

Accessories for 48513 and 48514 series low voltage disconnects.



58326-06



55088



12804

PART NU	JMBERS	DETAILS	NOTES
BULK	BOXED	DETAILS	NOTES
58326-06		Rocker Switch	SPDT • On-Off-Mom On • 5 Blade Terminals • Red LED
55088	55088-BX	Toggle Switch	SPDT • On-Off-Mom On • 3 Screw Terminals
12804	B04 12804-BX Harness		Deutsch DT06-4S connector ● 0462-201-1641 terminal ● W4S wedge and wiring



# Relays & Solenoids

DC solenoids are relays used for remote switching of electrical currents from 20A to 600A. Littelfuse offers a variety of DC solenoids and relays, such as solid state relays, plug-in relays, compact relays among others.



The terms solenoid and relay are interchangeable and refer to a type of remote switch. In the automotive context, solenoid refers to the metal can device. A relay refers to all other such devices including the small micro relays referenced later in this section. The word solenoid actually refers to the helical windings that create the magnetic force which pulls the plunger in the core. Littelfuse manufactures a very broad range of remote switches.

### **Intermittent or Continuous?**

Relays are rated for Intermittent Duty or Continuous Duty. Intermittent duty relays are rated with maximum On times and minimum Off times, which is a workable situation in many applications. Exceed those specs and you run the risk of burning out the coil windings. You cannot use an Intermittent Duty relay for continuous service, but you can use a Continuous Duty relay for intermittent service – although you would be purchasing a relay that is in excess of your needs.

### **Bistable & Latching?**

When it comes to solenoids or relays, both bi-stable and latching refer to the same function. A bi-stable state is one in which a moving contact is at rest in two configurations, either the On or Off position. This is achieved by a mechanical or magnetic latching mechanism which maintains contact in the ON of OFF position while device is not energized. A more well-known example of the mechanical style is the mechanism of a retractable ballpoint pen, where the user pushes to move the ballpoint out of the housing, and pushes again to retract the ballpoint. The point remains in either of two stable states until the user presses the actuator.

In standard solenoids or relays, a control current has to be maintained in order to keep the plunger in the On position; in a bi-stable relay, control current is only applied when changing between the two states of Off and On. This provides many advantages – no current is used in the On or Off states, and bi-stable relays generate less heat.





### Bi-Stable Latching Relays

### HD Series • 300A General Purpose Bi-Stable Relays

- · Very low current draw to maintain closed circuit
- Remotely-operated 300A disconnect for high-amperage circuits
- Small control wires: eliminates the cost and weight of routing large copper cables
- Bi-stable (latched) operation draws no current in On or Off: eliminates a continuous demand on batteries.
- LED output wire enables remote indication of relay status Open or Closed.
- · Silver alloy contacts assure the lowest voltage drop / resistance and extends cycling life of the device.
- Stainless steel hardware and tin-plated copper contacts maximize resistance in harsh environments.

Download additional technical information at: littelfuse.com/HD-Relay

	PART NUMBERS		VOLTAGE	AMPERAGE	INGRESS	NOTES
BULK	BOXED	RETAIL	VULIAGE	AIVIPENAGE	IINUNESS	MOTES
880086	880086S	-	12V DC	300A	IP66/IP69k	_
880088	-	-	24V DC	300A	IP66/IP69k	_

### SD Series • 300-600A Bi-Stable Relay



- Small control wires: eliminates the cost and weight of routing large copper cables to an accessible switch
- Dedicated 24-hour output, thermally protected, for tachograph or other keep-alive functions.
- Supports multiple Off switch control applications.
- Ignition protected to SAE J1171 and ISO 8846 for installation in battery box or with hazardous loads.
- Auxiliary relay contacts (normally open & normally closed) for Alternator Field Disconnect (AFD) or for additional vehicle system control

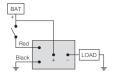
Download additional technical information at: littelfuse.com/SD-Relay

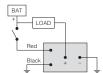
	PART NUMBERS		VOLTAGE	AMPERAGE	CIRCUITRY	INGRESS	NOTES
BULK	BOXED RETAIL		VULIAGE	AIVIFENAUE	GINCUITIT	INUNESS	INUTES
880103	880103S	_	12V DC	600A	Single Pole	IP66/IP69k	4/0 input/output cables
880107	880107S	-	12V DC	300A	Dual Pole	IP66/IP69k	4/0 input/output cables

### 48785 • 85A Electronic Relay/Switch

Fully solid-state with no moving parts to wear out that is completely sealed, ignition protected and designed to withstand vibration for harsh environments. Relays can be used in both high side and low side switching application and are suitable for high inrush demand circuits.

Resistance: .005 Ω
 Control Current: .02A max
 Temperature Range: -40°C to +85°C
 On-Off Cycles: 20 million





High side switching application

Low side switching application

	PART NUMBERS		VOLTAGE	AMI	PERAGE	INGRESS	DIMENSIONS	
BULK	BOXED	RETAIL	VULIAGE	CONTINUOUS	INTERMITTENT	IINUNESS	DIINENSIONS	
48785	48785-BX	_	9-31V DC	85A	175A	IP67	3.0 x 5.0 x 2.9 in	



### 6-36V DC • 35-200A • Continuous Duty Solenoids

- Hex nuts and lock washers are included
- Steel housing mounting holes: 5/16 x 19/32," 2 13/64" on centers (7.9 x 15.1, 56.0mm)
- Plated steel housing available with optional PVC coating available to protect critical components from environmental hazards

Datasheet, wiring diagram, and additional pack sizes: littelfuse.com/ContinuousDutySPST







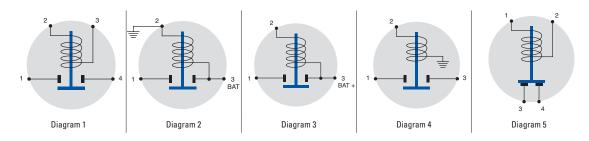






	PART NUMBERS	3	Щ			RY	, TS	5	TERM	INALS	0	ED		Σ	
BULK	BOXED	RETAIL	VOLTAGE	AMPS	INSULATED / GROUNDED	CIRCUITRY	FORM / CONTACTS	CONTACT	LARGE	SMALL	PVC COATED	UL LISTED	IMAGE	DIAGRAM	NOTES
24080	24080-BX	-	36	85	Insulated	SPST	NO	Copper					Α	1	
24063	24063-BX	-		85	Insulated	SPST	NO	Copper					Α	1	
24063-08	24063-08-BX	_		85	Insulated	SPST	NO	Copper			•	•	В	1	
24214	24214-BX	-	24	200	Insulated	SPST	NO	Silver					Α	1	
24107	24107-BX	_		85	Insulated	SPST	NO	Copper					D	2	
24124	24124-BX	-		85	Grounded	SPST	NO	Copper					D	4	
24115	24115-BX	_		85	Insulated	SPST	NO	Copper					D	3	
24059	24059-BX	24059-BP		85	Insulated	SPST	NO	Copper	24				Α	1	
24059-08	24059-08-BX	24059-08-BP		65	Insulated	SPST	NO	Copper	5/16"-24	10-32"		•	Α	1	Intermittent rating: 750A Make, 100A Break 10 sec on, 30 min off
24117	24117-BX	-		85	Insulated	SPST	NO	Copper	Copper	Steel	•		В	1	
24117-01	24117-01-BX	24117-01-BP	12	65	Insulated	qSPST	NO	Copper	Cop	\S	•	•	В	1	Intermittent rating: 750A Make, 100A Break 10 sec on, 30 min off
24213	24213-BX	-		200	Insulated	SPST	NO	Silver					Α	1	
24213-01	_	-		200	Insulated	SPST	NO	Silver					Α	1	Potted Coil - IP66
24213-03	-	-		200	Insulated	SPST	NO	Silver			•		С	1	Black Coating
24106	24106-BX	-		85	Grounded	SPST	NO	Copper					D	4	
24082	24082-BX	-		85	Grounded	SPST	NO	Copper					Ε	4	Curved Bracket
24420	24420-BX	-		35	Insulated	SPST	NC	Copper					F	5	
24097	24097-BX	_	6	85	Grounded	SPST	NO	Copper					Α	1	

### Continuous Duty Solenoid Wiring Diagrams



### Standard High Current Relays



### 12V DC • Intermittent Duty Solenoids

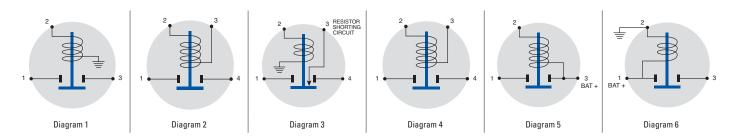
- Hex nuts and lock washers are included
- Steel housing mounting holes: 5/16 x 19/32," 2 13/64" on centers (7.9 x 15.1, 56.0mm)
- Phenolic housing mounting holes: 9/32 x 25/64," 2 7/64" on centers (7.1 x 9.9, 53.6mm)
- · Solenoids available in phenolic, plated steel or PVC coated housings to protect critical components from environmental hazards
- Resistor shorting circuit solenoids (p/n 24103/24021) feature a 3 that is normally open and becomes common with 1 and 4 when the solenoid is energized. Commonly used in engine starting applications.

Datasheet, wiring diagram, and additional information: littelfuse.com/IntermittentDutySPST



P	ART NUMBER	S	GE	AN	1PS	DUTY	INIONII ATED /	ΙŖ	L/ STS		CT	.L ALS	ш	M		
BULK	BOXED	RETAIL	VOLTAGE	MAKE	BREAK	DUTY CYCLE	INSULATED / GROUNDED	CIRCUITRY	FORM / CONTACTS	HOUSING MATERIAL	CONTACT	SMALL	IMAGE	DIAGRAM	NOTES	
24037	24037-BX	_								Plated Steel			А	1		
24071	24071-BX	-								PVC Coated			В	1		
24044	24044-BX	-					Grounded			Plated Steel			С	1	Curved Bracket	
24022	24022-BX	_					diodilded			Phenolic	S		D	1		
24103	24103-BX	-								Plated Steel	Copper "-24 threads	10-32	Е	3	Resistor Shorting Circuit	
24021	24021-BX	_	12	750A	100A	On: 10 sec Off: 20 min			SPST	N0	Phenolic	Coppe -24 th	per 10	D	3	Resistor Shorting Circuit
24047	24047-BX	-								Plated Steel	5/16	Сор	Е	4		
24076	24076-BX	_								PVC Coated			F	4		
24060	24060-BX	-					Insulated			Plated Steel			А	5		
24046	24046-BX	_								Plated Steel			Α	6		
24023	24023-BX	-								Phenolic			D	2		

### Intermittent Duty Solenoid Wiring Diagrams



### Standard High Current Relays



### Continuous Duty Two Circuit Solenoids

Special applications: Forward and reverse systems in electric golf carts, garden tractors, fork lift trucks, winches, etc.

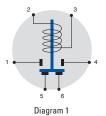
- Hex nuts and lock washers are included
- Mounting holes: 5/16 x 19/32," 2 13/64" on centers (7.9 x 15.1, 56.0mm)

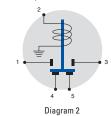
Datasheet, wiring diagram, and additional information: littelfuse.com/ContinuousDutyDPST



24401-01







PART NUMBERS **AMPS** CONTACTS COIL TYPE **CIRCUITRY PVC COATED TERMINALS** DIAGRAM BULK **BOXED** RETAIL NC NO MATERIAL THREADS 24402-BX 24402 24 35 85 Insulated DPST 5/16"-24 Steel 10-32" Copper 1 24401 24401-BX 12 35 85 Insulated **DPST** 5/16"-24 Steel 10-32" Copper 24401-04 24401-04-BX 12 35 85 Insulated DPST Copper 5/16"-24 Steel 10-32" 24401-01 24401-01-BX 12 35 85 Grounded DPST Copper 5/16"-24 Steel 10-32"

### 100-225A • Heavy Service Plastic Body Solenoids

For starting small engines, including lawn tractors, golf carts and sweepers.

- Small ignition and ground terminals are 10-32 thread
- Large contact terminals are 5/16" -24 thread.

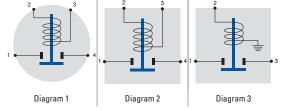
Additional information: littelfuse.com/PlasticBodyRelays







24624-10 - F-Bracket









24512-10 - Bracket

	PART NUMBER	IS	ш	IGE	×	AN	1PS	TYPE	ITRY	A/ CTS	MOUNTING		COIL	AM	
BULK	BOXED	RETAIL	TYPE	VOLTAGE	MAX VOLTAGE	MAKE/ BREAK	INRUSH	COILT	CIRCUITRY	FORM / CONTACTS	BRACKET	CONTACTS	TERMINALS	DIAGRAM	SEALED
24848	-	-		48	48	225	600	Insulated	SPST	N0	L-Bracket	Silver 5/16"-24	10-32 studs	1	
24824-01	24824-01-BX	_	>	24	-	225	600	Insulated	SPST	N0	L-Bracket	Silver 5/16"-24	10-32 studs	1	
24812	24812-BX	-	: Duty	12	14	225	600	Insulated	SPST	N0	L-Bracket	Copper 5/16"-24	10-32 studs	1	
24812-01	24812-01-BX	_	Continuous	12	14	225	600	Insulated	SPST	N0	L-Bracket	Silver 5/16"-24	10-32 studs	1	
24624-10	24624-10-BX	-	ontir	24	27	100	400	Insulated	SPST	N0	F-Bracket	Silver 5/16"-24	10-32 studs	2	
24512-10	24512-10-BX	_	0	12	14	100	400	Insulated	SPST	N0	F-Bracket	Silver 5/16"-24	Blade	2	
24612-10	24612-10-BX	-		12	14	100	400	Grounded	SPST	N0	F-Bracket	Silver 5/16"-24	10-32 stud	3	
24612-03	24612-03-BX	-	Intermittent Duty	12	-	200	300	Insulated	SPST	NO	L-Bracket	Copper 5/16"-24	10-32 studs	2	
24712-GS7	-	-	Interm	12	-	200	500	Grounded	SPST	NO	F-Bracket	Copper ¼"-20	8-32 stud	3	•

### Reversing & Latching Solenoids



### 70A • Forward & Reverse Relay Module

Ideal for tarp or lift applications. Also use on hoists, hatches, winches, snowplows, intake/exhaust fans, vehicle outriggers and other reversing applications. Module automatically reverses the direction of the motor when the appropriate control circuit is energized with a pulse from a control switch. Dynamic braking stops the motor when the switch returns to Off.

• Dimensions: 2.91" × 3.51" × 1.86" H (73.9 × 91.7 × 47.2mm

Download additional technical information at: littelfuse.com/24450

	PART NUMBERS		VOLTAGE	AMPERAGE		INRUSH	SEALING	CONTACTO	
BULK	BOXED	RETAIL	VULIAGE	INTERMITTENT	CONTINUOUS	шупоэп	SEALING	CONTACTS	
24452	24452-BX	-	12V DC	70A (On: 5 min max, Off: 3 min)	50A	150A	IP67	Silver	



### 12-24V DC • 150A Motor Reversing Intermittent Duty Solenoid

A combination of two solenoids in one package to reduce cost and maximize space savings while also providing simpler wiring.

- 75A Make/Break: 5 min On, 5 min Off
- 125A Make/Break: 30 sec On, 5 min Off
- 150A Make/Break: 0.5 sec On, 5 min Off

Download additional technical information at: littelfuse.com/24450

	PART NUMBERS		VOLTAGE	AMPS	COIL TYPE	CIRCUITRY	CONTACTS	TED	MINALS	
BULK	BOXED RETAIL		VULIAGE	AIVIPS	COILTIPE	CINCUITNY	CUNTACTS	TEHWIIVAES		
24450	24450-BX	_	12V DC (14.5 max)	75-150A	Common Ground	DPDT	Copper	Two Blade Coil	5/16"-24 Large Studs	
24450-02			24V DC	75-150A	Common Ground	DPDT	Copper	Two Blade Coil	5/16"-24 Large Studs	



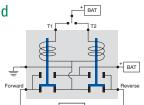
### 24200 • 110A Standard High Current Latching Solenoid

Requires only a momentary application of coil power to operate Minimal heat is generated, because the coil is de-energized when the solenoid is On.

• Continuous Duty Style (Rated at 110A carry only)

Download additional technical information at: littelfuse.com/24200

	PART NUMBERS		VOLTAGE	AMPS	COIL TYPE	CIRCUITRY	FORM /	HOUSING	CONTACTS	TERMINALS	
BULK	BOXED	RETAIL	VULIAGE	AIVIFS	COILITFE	CINCUINT	CONTACTS	MATERIAL	CUNTACTS	TEHIVIIIVALS	
24200	24200-BX	-	12V DC	110A	Insulated	SPST	NO	Plated Steel	Copper 5/16"-24	Steel 10-32"	



### Plug-In Relays



00 = No Bracket

01 = Snap-In Bracket



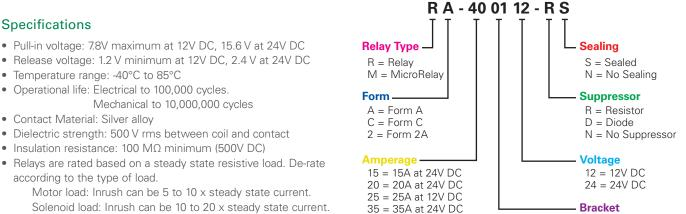
### Heavy Duty High Power and Micro Plug-In Relays

General purpose relays fit many vehicles and applications. Typical applications include: lighting, starting, horn, heating and cooling.

Standard ISO terminal footprint for Form A, Form C and Form 2A. Relays are available sealed and unsealed (unsealed 40 & 70A relays are supplied with snap-in brackets.)

Datasheet, wiring diagram, and additional information: littelfuse.com/Plugin-Relays

### Part Numbering System



- Contact Material: Silver alloy
- Dielectric strength: 500 V rms between coil and contact
- Relays are rated based on a steady state resistive load. De-rate according to the type of load.

Solenoid load: Inrush can be 10 to 20 x steady state current. Incandescent lamp load: Inrush can be 10 to 15 x steady state current

• Available with PCB terminals, contact Littelfuse for details.

#### Heavy Duty Relays • 40A at 12V DC

- Contact rating (Resistive load) at 20°C:
  - 12V DC: Normally Open 40A, Normally Closed 30A 24V DC: Normally Open 20A, Normally Closed 15A
- Contact arrangement: Available as Form A (SPST), Form C (SPDT) and Form 2A (SPST, 2 terminals)
- Vibration resistance: 10-40Hz double amplitude 1.5mm

#### High Power Relays • 70A at 12V DC

- Contact rating (Resistive load) at 20°C:
  - 12V DC: Normally Open 70A, Normally Closed 60A 24V DC: Normally Open 35A, Normally Closed 30A
- Contact arrangement: Available as Form A (SPST) and Form C (SPDT)
- Vibration resistance: 10-40Hz double amplitude 1.5m

#### Micro Relays • 25A at 12V DC

- Contact rating (Resistive load) at 20°C: 12V DC: Normally Open 25A, Normally Closed 20A Contact arrangement: Available as Form A (SPST), and Form C (SPDT).
- Vibration resistance: 10-40Hz double amplitude 1.27mm

#### **Relay Part Numbers**

40 = 40A at 12V DC

70 = 70A at 12V DC

PART NU	JMBERS	VOLTAGE	AMPS	RELAY	F	ORM	BRACKET	SUPPRESSOR	SEALED
BULK	BOXED	VOL	AN	TYPE		OTTIVI	BRA	TYPE	SEA
R2-400112-RN	-	12	40	Relay	2	SPST	•	Resistor	
RA-200024-DS	-	24	20	Relay	А	SPST		Diode	•
RA-400012-DS	-	12	40	Relay	А	SPST		Diode	•
RA-400112-DN	RA-400112-DN-BX	12	40	Relay	А	SPST	•	Diode	
RA-400112-NN	RA-400112-NN-BX	12	40	Relay	А	SPST	•	None	
RA-400112-RN	RA-400112-RN-BX	12	40	Relay	А	SPST	•	Resistor	
RA-700112-DN	RA-700112-DN-BX	12	70	Relay	А	SPST	•	Diode	
RA-700112-NN	RA-700112-NN-BX	12	70	Relay	А	SPST	•	None	
RC-200024-DS	-	24	20	Relay	С	SPDT		Diode	•
RC-200124-DN	RC-200124-DN-BX	24	20	Relay	С	SPDT	•	Diode	
RC-200124-NN	RC-200124-NN-BX	24	20	Relay	С	SPDT	•	None	
RC-200124-RN	RC-200124-RN-BX	24	20	Relay	С	SPDT	•	Resistor	
RC-400012-DS	RC-400012-DS-BX	12	40	Relay	С	SPDT		Diode	•
RC-400112-DN	RC-400112-DN-BX	12	40	Relay	С	SPDT	•	Diode	
RC-400112-NN	RC-400112-NN-BX	12	40	Relay	С	SPDT	•	None	
RC-400112-RN	RC-400112-RN-BX	12	40	Relay	С	SPDT	•	Resistor	
RC-700112-DN	RC-700112-DN-BX	12	70	Relay	С	SPDT	•	Diode	
RC-700112-NN	RC-700112-NN-BX	12	70	Relay	С	SPDT	•	None	
RC-700112-RN	RC-700112-RN-BX	12	70	Relay	С	SPDT	•	Resistor	
MC-250012-DN	-	12	25	Micro	С	SPDT		Diode	
MC-250012-NN	-	12	25	Micro	С	SPDT		None	
MC-250012-RN	_	12	25	Micro	С	SPDT		Resistor	

### Plug-In Relays



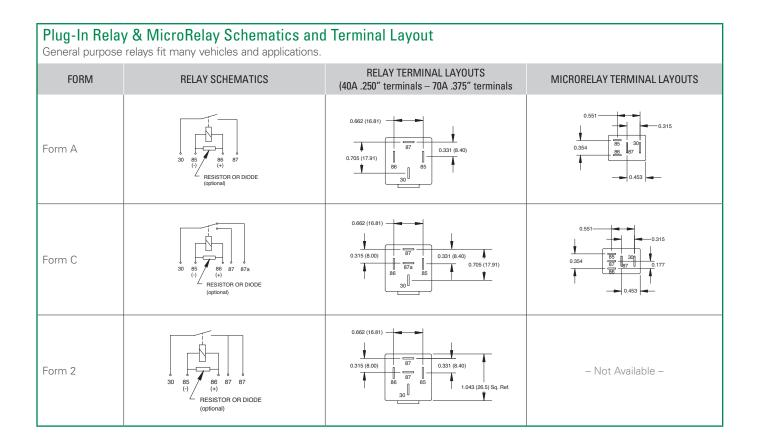


Accepts Littelfuse brand relays and standard ISO relays.

- Modular sockets dovetail together
- Accepts standard quick-connect terminals
- Easy mount bracket
- Constructed of rugged glass-filled polyamide
- Temperature range: -40°C to 85°C



	PART NUMBERS		REL	AY TYPE	FORM	NOTES
BULK	BOXED	RETAIL CLAMSHELL	AMPERAGE	TERMINAL WIDTH	FUNIVI	INOTES
99025	99025-BX	_	70A	.375″	А	Use with Tyco (AMP) terminals 280756 or 280755 (consult terminal manufacturers for full specs)
99026	99026-BX	-	40A	.250"	A or C	Use with Tyco (AMP) terminals 42281 or Ark-Les 3000H112A series (consult terminal manufacturers for full specs)





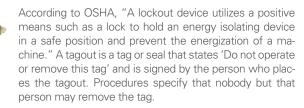
# Battery & Master Disconnect Switches

Master Disconnect Switches are available for any application and suitable for 12V to 48V and up to 500A continuous (at 12V). Other features include: single or dual pole configurations, stem or flange mount, with lockout/tagout and lever or keyed actuators.

### **Lockouts & Tagouts**



Lockouts and tagouts prevent operators, technicians and maintenance personnel from unanticipated power-ups that might cause injury or death.



A lockout on a battery switch not only keeps a vehicle safe, but also immobilizes it. A locked out vehicle is less vulnerable to battery drain or theft.







Hencol is a Cole Hersee brand name used to describe our nonbitted common keys. Hencol keys are often used for ignition switches installed in forklifts or equipment that will have multiple operators. The non-bitted key allows any authorized user with a Hencol key to start and operator the vehicle.

The term Hencol is named after one of the Cole Hersee founders and is a mash-up of their name, Henry Cole.





#### TR Series • 500A Dual Pole Battery Disconnect Switch

Cuts all battery power from vehicle electrical system, or for applications needing switching of two circuits, or both positive and negative.

- 500A continuous current rating for each of the two circuits (2x 4/0 input and 2x 4/0 output cables)
- Can be used to switch two vehicle voltage circuit simultaneously (12 & 24V DC)
- Built-in lockout satisfies OSHA requirements for an energy isolation device
- Ignition protected to SAE J1171 and ISO8846 for installation in a battery box or on vehicles carrying hazardous loads
- Ingress protection to IP67 and IP69k means that the switch can be mounted in exposed locations.

For datasheet, wiring diagram, and additional pack sizes visit: littelfuse.com/TRswitch



PART NUMBERS								
BULK	BOXED	RETAIL	VOLTAGE	AMPERAGE	CIRCUITRY	INGRESS	MOUNTING METHOD	
880175	880175S	-	12-24V DC	500A	DPST	IP67 & IP69K	Surface Mount	



### 75920 Series • 400A Sealed Battery Disconnect Switch

Protects vehicles against tampering, theft and battery drain. Switch protects from hazards during vehicle servicing and provides an effective emergency power cutoff. Can be used in both positive or in negative path applications. Built-in lockout satisfies OSHA requirements for an energy isolation device.

- 400A continuous at 12V DC 3000A intermittent at 12V DC (15sec on 5 min off)
- Waterproof and dustproof to IP68 switch can be mounted in exposed locations
- Built-in lockout satisfies OSHA requirements for an energy isolation device
- Large red knob is easy to operate with gloves
- Large divider on base prevents accidental shorting of high energy cables

For datasheet, wiring diagram, and additional pack sizes visit: littelfuse.com/75920

F	PART NUMBERS		VOLTAGE	AMPERAGE	CIRCUITRY	INGRESS	MOUNTING	NOTES
BULK	BOXED	RETAIL	VULIAGE	AIVIFLIAGE	CINCUITIT	INUILSS	TYPE	NOTES
75920	75920-BX	75920-BP	12-36V DC	200-400A	SPST	IP68	Through-Hole	Bezel marked "off - on"
75920-05	75920-05-BX	_	12-36V DC	200-400A	SPST	IP68	Through-Hole	Bezel marked "O - I" symbols
75920-10	75920-10-BX	-	12-36V DC	200-400A	SPST	IP68	Through-Hole	Stainless Steel Hardware
75921	_	_	12-36V DC	200-400A	SPST	IP68	Through-Hole	Metric Hardware
75921-10	-	-	12-36V DC	200-400A	SPST	IP68	Through-Hole	Stainless Steel Metric Hardware



### SR Series • 300A Flange Mount Battery Disconnect Switches

Isolates high current DC circuits from battery sources. Available in multiple case designs with optional padlock capability.

- 300A continuous current rating
- Tin-plated copper studs provide maximum conductivity and lower contact resistance.
- Stainless steel hardware provides superior corrosion resistance.
- Ignition protected to SAE J1171 and ISO8846 for installation in a battery box or on vehicles carrying hazardous loads.

For datasheet, wiring diagram, and additional pack sizes visit: littelfuse.com/SRswitch

F	PART NUMBERS	S	MAX VOLTAGE	AMPERAGE	CRANKING RATING	INGRESS	MOUNTING	NOTES	
BULK	BOXED	RETAIL	WAX VOLIAGE	(AT 12V DC)	(12V DC, 30sec)	INUILOO	METHOD	NOTES	
880062	880062S	-	48V DC	300A	1250A (1 x 4/0 cable)	IP67 & IP69K	Through-Hole	-	
880064	880064S	_	48V DC	300A	1250A (1 x 4/0 cable)	IP67 & IP69K	Surface Mount	Lock-Out	
880154	880154S	-	36V DC	600A	2500A (1 x 4/0 cable)	IP67 & IP69K	Surface Mount	High-Cranking with Lock-Out	



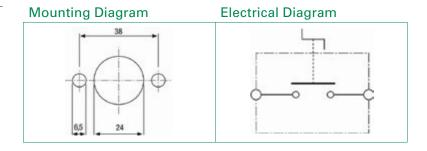
### 100-150A • SPST • UP4X/IP43 • Compact Battery Disconnect Switch

08098700 is Standard Compact Manual Battery Disconnect Switch that features a removable handle with a plastic body. Rated to 100A continuous current this switch is ideal light-duty applications.

08099080 is an upgraded design with bigger contacts (M10) and improved components for heavier 150A current loads within the same compact dimensions, which make it one of the most popular products for 12V applications. This Manual Battery Disconnect Switch features a removable handle with a plastic body and rubbed cap is included for protection while switch is removed from the socket.

For additional information visit: littelfuse.com/ManualBatterySwitches





PART NI	JMBERS	VOLTAGE	AMPERAGE	INTERMITTENT	CIRCUITRY	INGRESS	MOUNTING	TERMINALS	TERMINAL	NOTES	
BULK	BOXED	VULIAGE	AIVIFENAUE	CURRENT	CINCUITNT	IIVUNESS	IVIOUIVIIIVU	TENIVIINALS	HARDWARE	NOTES	
08098700	08098700-BX	12-24V DC	100A	500A at 5s	SPST	IP4X	Flange Mount	M8 Copper	Brass	-	
08098780	08098780-BX	12-24V DC	150A	1000A at 5s	SPST	IP4X	Flange Mount	M10 Copper	Brass	-	
08099080	08099080-BX	12-24V DC	150A	1000A at 5s	SPST	IP43	Flange Mount	M10 Copper	Zinc-Plated Steel	Key Seal and Cap	

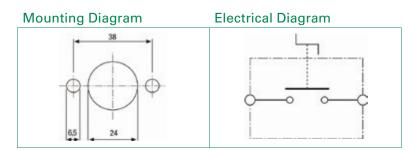


### 150A • SPST • IP65 • M10 Studs • Push to Off Compact Battery Disconnect Switch

Manual Battery Disconnect Switch features a push button for fast push to off operation in the event where a quick reaction is necessary.

Rotate knob for ON. Switch status is indicated though a window on the top of the knob.

For additional information visit: littelfuse.com/ManualBatterySwitches



PART NUMBERS		VOLTAGE	AMPERAGE	INTERMITTENT	CIRCUITRY	INGRESS	MOUNTING	TERMINALS	NOTES	
BULK	BOXED	VULTAGE	AIVIFENAUE	CURRENT	CINCUITNT	INUNESS	IVIOUNTIING	TENIVIIIVALO	NUTES	
08080200	08080200-BX	12-24V DC	150A	1200A at 5s	SPST	IP65	Through-Hole	M10 Silver- Plated Copper	Push to off	





### 250A • SPST • IP65-IP69K • M10 Studs • Battery Disconnect Switch

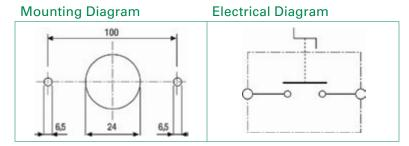
Manual battery switch with removable or fixed handle and available with weather protective boots. For additional information visit: littelfuse.com/ManualBatterySwitches

08098800 - Base unit with removable handle

08098881 - Unit with removable handle and chain. Red and yellow rubber boots for weather protection and to help identify different applications. Interchangeable with Bosch 0341002003 switches 08098882 - Unit with fixed handle and integrated lock-out tag-out. Red, yellow and black rubber boots for weather protection and to help identify different applications. Latest design that does not require accessory for lockout tagout. Interchangeable with Bosch 0341002003 switches



08098882



PART N	UMBERS	VOLTAGE	AMPERAGE	INTERMITTENT	CIRCUITRY	INGRESS	MOUNTING	TERMINALS	TERMINAL	NOTES	
BULK	BOXED	VULTAGE	AIVIFENAUE	CURRENT	CINCUITNT	IIVUNESS	IVIOUIVIIIVU	TENIVIINALS	HARDWARE	NOTES	
08098800	08098800-BX	24V DC	250A	2500A at 3s	SPST	IP65	Flange Mount	M10 Copper	Zinc-Plated Steel	Removable Handle	
08098881	08098881-BX	24V DC	250A	2500A at 3s	SPST	IP65/IP69k	Flange Mount	M10 Copper	Zinc-Plated Steel	Removable Handle w/ Chain, Keyhole Cover Red & Yellow Boots	
08098882	08098882-BX	24V DC	250A	2500A at 3s	SPST	IP65/IP69k	Flange Mount	M10 Copper	Zinc-Plated Steel	Fixed Handle w/ Integrated Lock-Out Tag-Out Black, Red & Yellow Boots	



08010200

### 250A • SPST • IP65 • Push to Off Battery Disconnect Switch

Manual Battery Disconnect Switch features a turn to on and a push to off operation. Easy to operate and shut off vehicle power in emergency situations.

Switch features and identical mounting patter to metal body removable key switches so the same application has multiple options with minimal design changes.

For additional information visit: littelfuse.com/ManualBatterySwitches

PART N	PART NUMBERS		AMPERAGE	INTERMITTENT	CIRCUITRY	INICDECC	MOUNTING	TEDMINIALO	NOTEC	
BULK	BOXED	VOLTAGE	AIVIPENAGE	CURRENT	CIRCUITRY	INGRESS	MOUNTING	TERMINALS	NOTES	
08010200	08010200-BX	24V DC	250A	2500A at 3s	SPST	IP65	Flange Mount	M10 Silver Plated Copper	Push-to-Off	



### 300A • SPST • IP65 • 360° Rotation Battery Disconnect Switch

Manual Battery Disconnect Switch features a fixed handle and metal body. The handle and contacts are designed with a unique 360° operation for activating the switch ON-OFF. The handle can be rotated either left or right to switch the circuit status. Switch is ON when handle is aligned with the terminals and OFF when perpendicular with the terminals.

For additional information visit: littelfuse.com/ManualBatterySwitches

30	301	01	00

PART NUMBERS		VOLTAGE	AMPERAGE	INTERMITTENT	CIRCUITRY	INGRESS	MOUNTING	TERMINALS	NOTES	
BULK	BOXED	VOLIAGE	AWII LIIAGL	CURRENT	GINCOTTITI	INUILOO	MOONTING	TEITIVIIIVALS	NOTES	
08010100	08010100-BX	24V DC	300A	1000A at 10s	SPST	IP65	Flange Mount	M10 Copper	360° Handle Rotation	



### 350A • SPST • IP65-IP69K • M12 Studs • Battery Disconnect Switch

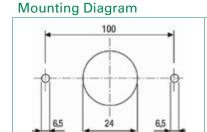
Manual switches with a removable or fixed handle and weather protective boot depending on part number selected. For additional information visit: littelfuse.com/ManualBatterySwitches

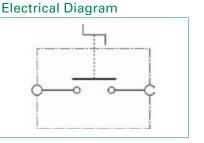
08098900 - base unit with removable handle

08098980 - switch with removable handle with black boot and chain

08098981 - switch with fixed handle and black boot







08098980

PART N	IUMBERS	VOLTAGE	AMPERAGE	INTERMITTENT	CIRCUITRY	INGRESS	MOUNTING	TERMINALS	TERMINAL	NOTES	
BULK	BOXED	VOLTAGE AWITETIAG		CURRENT	CINCUITNT	IIVUNESS	MOONTING	TENIVIIIVALS	HARDWARE	NOTES	
08098900	08098900-BX	12-24V DC	350A	2500A at 3s	SPST	IP65	Flange Mount	M12 Silver- Plated Copper	Zinc-Plated Steel	Removable Handle	
08098980	08098980-BX	12-24V DC	350A	2500A at 3s	SPST	IP65	Flange Mount	M12 Silver- Plated Copper	Zinc-Plated Steel	Removable Handle w/ Chain Keyhole Cover	
08098981	08098981-BX	12-24V DC	350A	2500A at 3s	SPST	IP65/IP69K	Flange Mount	M12 Silver- Plated Copper	Zinc-Plated Steel	Fixed Handle w/ Black Boot	



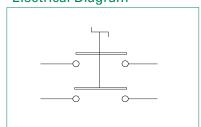
### 250-500A • DPST • IP67/IP69K • Dual Pole Battery Disconnect Switch

250A-500A Dual Pole manual battery master switch with removable or fixed handle. High performance design with industry leading mechanics and materials featuring modern advancements in the design evolution of manual battery disconnects.

- Smartkey allows handle to removable or fixed, locking it in either the OFF or ON position
- Protective rubber cap with an auto-protection feature ensures protection when the handle is removed

For additional information visit: littelfuse.com/ManualBatterySwitches

### **Electrical Diagram**





08084300 & 08084400

PART N	UMBERS	VOLTAGE	AMPERAGE	INTERMITTENT	CIRCUITRY	INGRESS	MOUNTING	TERMINALS	TERMINAL	NOTES
BULK	BOXED	VULTAGE	AIVIFENAUE	CURRENT	CINCUITNI	IIVUNESS	IVIOUIVIIIVU	TENIVIINALS	HARDWARE	NUTES
08084300	08084300-BX	24V DC	250A	1000A at 2s	DPST	IP67/IP69K	Flange Mount	M10 Silver- Plated Copper	Nickel Plated Brass	-
08084400	08084400-BX	24V DC	500A	1500A at 2s	DPST	IP67/IP69K	Flange Mount	M12 Silver- Plated Copper	Nickel Plated Brass	-

### Single-Pole Battery Switches



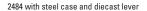
### 2484 Series • 175A • SPST • Single Pole Metal Body Battery Disconnect Switches

Designed to disconnect the battery circuit on 6-36V DC systems. Two positions: Off-On.

- Mounting Stem: Brass, 3/4" -16 thread with one of two lengths:
   23/32" (18.3mm) long, fits panels up to 3/16" (4.8mm) thick
   17/32" (13.5mm) long, fits panels up to 1/4" (6.4mm) thick
- Torque: Mounting Stem 20 ft/lb max 3/8" nuts 70-90 in/lbs
- Electrical ratings on UL labels are conservative

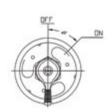
For datasheet, wiring diagram, and additional pack sizes visit: littelfuse.com/2484



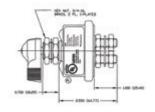




2484-03 with steel case and Hencol lock



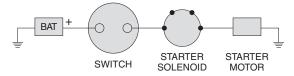
2-position lever model



Dimensions

	PART NUMBERS	3		AMPERAGE			MOUNTIN	NG STEM		S	PIN	:AL	SEAL	0	
BULK	BOXED	RETAIL	VOLTAGE	CONTINUOUS	INTERMITTENT	CASE	TERMINAL STUDS	MATERIAL	SIZE	ACTUATOR	CONTACTS	INDEXING PIN	0-RING SEAL	TERMINAL SEAL	UL LISTED
2484	2484-BX	-	6V DC 12V DC	40A 20A	250A 125A						Copper				•
2484-16	2484-16-BX	-	127 50	2071	800A (15s On-5m Off)						Silver				•
2484-A	2484-A-BX	_							34-16 23/32 long Lever	Lever	Silver				
2484-06	2484-06-BX	-				Plated	Two 3/8"-24	Droop			Silver		•	•	
2484-09	2484-09-BX	_	6-36V DC	175A	1000A (15s On-5m Off)	Steel	TWU 3/0 -24	Brass			Copper				
2484-02	2484-02-BX	-							Silver	•					
2484-03	2484-03-BX	-						<sup>3</sup> / <sub>4</sub> -16 17/32" long	Hencol Key	Silver	•	•			
2484-19	2484-19-BX	-		1000A (30s 0n–5m 0ff)						Silver	•	•	•		

### SPST Wiring Diagram





### 75908 Series • 300A • SPST • Single Pole High Current Battery Switches

Designed to disconnect the battery circuit on 6-36V DC systems. Two positions: Off-On.

- Mounting Stem: Brass, 3/4" -16 thread, 17/32" (13.5mm) long fits panels up to 1/4" (6.4mm) thick
- Torque: Mounting Stem 20 ft/lb max 3/8" nuts 70-90 in/lbs

For additional information visit: littelfuse.com/75908

75908

PART NUMBERS				AMPE	ERAGE			MOUNTII	NG STEM		STS	PIN	SEAL	SEAL	ED
BULK	BOXED	RETAIL	VOLTAGE	CONTINUOUS	INTERMITTENT	CASE	TERMINAL STUDS	MATERIAL	SIZE	ACTUATOR	CONTAC	INDEXING	O-RING SE	TERMINAL	UL LISTE
75908	75908-BX	-	12V DC	300A	2000A (30s On-3m Off)	Plated Steel	Two ½"-20	-	¾-16 17/32" long	Lever	Copper			•	

### Double-Pole Battery Switches

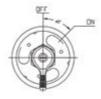


### 75900 Series • 125A • DPST • Double Pole Metal Body Battery Switches

Designed to disconnect the battery circuit and the alternator or generator field circuit on 6-36V DC systems.

- Mounting Stem: Brass, 3/4" -16 thread with one of two lengths: 23/32" (18.3mm) long, fits panels up to 3/16" (4.8mm) thick 17/32" (13.5mm) long, fits panels up to 1/4" (6.4mm) thick
- Torque: Mounting Stem 20 ft/lb max 3/8" nuts 70-90 in-lbs

For datasheet, wiring diagram, and additional pack sizes visit: littelfuse.com/75900



2-position lever model













**AMPERAGE** INDEXING PIN **TERMINAL SEA 0-RING SEAL** CONTACTS PART NUMBERS MOUNTING STEM **UL LISTED TERMINAL VOLTAGE** LARGE STUDS SMALL STUDS CASE **ACTUATOR** STUDS BULK **BOXED** RETAIL CONTINUOUS INTERMITTENT CONTINUOUS MATERIAL SIZE 75903 75903-BX Brass 3/4-16 Chrome 23/32 long 75904 75904-BX Silver Lever 1000A Two 3/8"-24 75904-01 75904-01-BX 20A Brass Silver • 15s On Two 10-32 5m Off Plated 3/4-16 6-36V DC 125A 75904-02 Silver Steel 17/32 long Hencol Key 75904-03 75904-03-BX Silver

Note: 75912 has epoxy seal at case, mounting stem and indexing pin. Operating Temp: -40° to 85°F

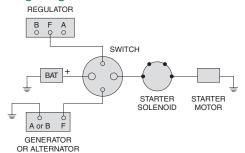
750A

15s On

#### **DPST Wiring Diagram**

75912-BX

75912



### 75912 Wiring Diagram (For two high current loads)

34-16

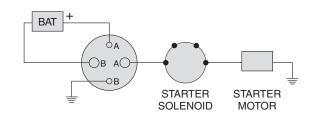
23/32 long

Chrome

Lever

Silver

•



### 75907 Series • 300A • DPST • Double Pole High Current Battery Switches

Four 3/8-24

Designed to disconnect the battery circuit and the alternator or generator field circuit on 6-36V DC systems. Two positions: Off-On.

- Mounting Stem: 3/4" -16 thread, 23/32" (18.3mm) long, fits panels up to 3/16" (4.8mm) thick
- Torque: Mounting Stem 20 ft/lb max 3/8" nuts 70-90 in-lbs

For datasheet, wiring diagram, and additional pack sizes visit: littelfuse.com/75907



### Marine Battery Switches

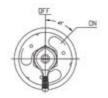




Designed to disconnect the battery circuit on 6-36V DC systems.

- Mounting Stem: Brass, 3/4" -16 thread, 1 13/32" (46.1mm) long fits panels up to 15/16" (23.8mm) thick
- Torque: Mounting Stem 20 ft/lb max 3/8" nuts 70-90 in/lbs
- M-284-09BP includes Faceplate 82065
- Electrical ratings on UL labels are conservative

For additional information visit: littelfuse.com/M-284



2-position lever model



ſ	PART NUMBER	S		AMPE	ERAGE			MOUNTII	NG STEM		STS	PIN	EAL	SEAL	A
BULK	BOXED	RETAIL	VOLTAGE	CONTINUOUS	INTERMITTENT	CASE	TERMINAL STUDS	MATERIAL	SIZE	ACTUATOR	CONTACTS	INDEXING PIN	0-RING SEAL	TERMINAL SEAL	UL LISTED
M-284	M-284-BX	M-284-BP			1000A					Lever	Copper				
M-284-A	M-284-A-BX	_			(15s On—5m Off)					Lever	Silver				
M-284-01	M-284-01-BX	M-284-01-BP	6-36V DC	175A	800A (15s On-5m Off)	Brass	Two 3/8" (9.5mm Ø)	Brass	34-16 1 13/32" long	Lever	Silver				•
M-284-02	M-284-02-BX	_			1000A					Dichromate Lever	Silver		•	•	
-	-	M-284-09-BP <sup>†</sup>			(15s On-5m Off)					Dichromate Lever	Silver		•	•	

<sup>&</sup>lt;sup>†</sup>M-284-09-BP Kit includes M-284-02 Switch and 82065 Faceplate.

### M-290 Series • 125A • DPST • Double Pole Brass Marine Battery Switches

Designed to disconnect the battery circuit and the alternator or generator field circuit on 6-36V DC systems. Two positions: Off-On.

- Mounting Stem: Brass, 3/4" -16 thread with 1 13/32" (46.1mm) long, fits panels up to 15/16" (23.8mm) thick
- Torque: Mounting Stem 20 ft/lb max 3/8" nuts 70-90 in-lbs
- M-290-05 is UL Listed to 707B

For datasheet, wiring diagram, and additional pack sizes visit: littelfuse.com/7590X

M-290-05	i
----------	---

	PART NUMBERS				AMPERAGE				MOLINITU	UC CTEM		TS	PIN	SEAL	SEAL	
'				LARGE STUDS		SMALL STUDS	CASE TERMINAL STUDS	MOUNTING STEM		ACTUATOR	CONTACTS	INDEXING PIN	0-RING S	TERMINAL SEAI	UL LISTED	
BULK	BOXED	RETAIL		CONTINUOUS	INTERMITTENT	CONTINUOUS			MATERIAL	SIZE		00	INDE	0-R	TERN	3
M-290	M-290-BX	-	6-36V DC	125A						2/ 40		Silver				
M-290-01	M-290-01-BX	-	6-36V DC	125A	1000A (15s On—5m Off)	20A	Brass	Two 3/8"-24 & Two 10-32	Brass	34-16 1 13/32"	Lever	Silver		•		
M-290-05	M-290-05-BX	-	6-36V DC	125A						long		Silver				•

### Battery Selector Disconnect Switches



### M-750 • Dual Battery Selector / Master Disconnect Switch

For any vehicle that needs to use two batteries where one battery is used for starting the engine, while the other is used to power auxiliary loads. This is a common situation in trucks, boats, RVs, police and rescue vehicles, and in ambulances and fire equipment.

A selector switch allows use of the first battery, the second battery, or both batteries simultaneously. This provides back-up starting power in an emergency. Either or both batteries can be selected to supply power.

These switches combine the functions of Battery Selector and Master Disconnect Switches to give four battery power options:

- Power cut off at the source.
- Power On, Battery 2.
- Power On, Battery 1.
- · Power On, both Batteries.

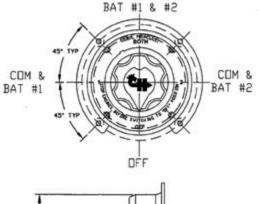
#### **Electrical Ratings**

Labeled UL 707B. Rating: 500A intermittent, 310A continuous, 6-36V DC Electrical ratings on UL labels are conservative. Use with either alternators or generators. Make before break design permits operation through the three On positions with the engines running. Engines should always be shut down before turning to Off. Wiring instructions are included.

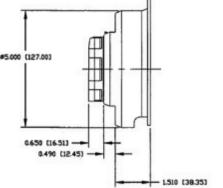
#### **Heavy-Duty Construction**

- Vaporproof, weather-, dust- and corrosion-resistant.
- Durable, fracture-resistant high temperature plastic case, knob and insulator.
- Switches conform to USCG section 183.410 for ignition protection. Resistant to impact, and temperature extremes.
- Heavy duty copper stud terminals, with brass hexnuts. Can be surface mounted, or installed through a 3 5/16" diameter hole in the panel
- Dimensions: Flange: 6" (152.4mm) diameter, overall height 2 5/8" (66.7mm). Terminals: 3 copper studs, 3/8" (9.5mm) diameter..
- Alternator field disconnect circuit switch. Prevents possible alternator diode failure if the switch is accidentally turned to Off with the engines running.

For datasheet, wiring diagram, and additional pack sizes visit: littelfuse.com/M750



COM &





M-750 Standard Switch



M-754 Back

M-754 Back is shown. Three small terminals in the middle are for connection to the pilot light circuit.

M-752 has two small terminals in the middle marked F1 and F2 for connection to the Alternator Field Disconnect circuit.

M-750 has no small terminals in the middle.

Full wiring instructions are included.

F	PART NUMBERS		ш	GE				NOI	FIELD	UIT
BULK	BOXED	RETAIL CLAMSHELL	VOLTAGE	AMPERAGE	TERMINALS	MOUNTING TYPE	SEALING	CERTIFICATION	ALTERNATOR FIELD DISCONNECT	PILOT CIRCUIT
M-750	-	M-750-BP		tent						
M-752	_	_	9-36V DC	A intermittent A continuous	Copper Studs 3/8" (9.5mm) Brass hexnuts	Surface Mount Panel Mount (3 5/16" Ø hole)	Vaporproof, Weather- Resistant, Dust-Resistant, and Corrosion-Resistant	UL 707B	•	
M-754	_	M-754-BP		500A 310A		(6 6) 16 2 11616)				•

### Battery Switch & Battery Accessories



### Metal Body Master Disconnect Switches - Accessories

Replacement levers, faceplates, terminal caps and lockout kits for Battery Disconnect Switches.



24505 - Lockout lever kit



80101-B - Lever



83353 - Hencol Key



82065 - Faceplate with On-Off Marking

PAR	T NUMBERS		DESCRIPTION	DESCRIPTION
BULK	BOX	RETAIL	DESCRIPTION	DESCRIPTION
24505	24505-BX	-	Lockout Lever Kit	Lever and flange plate accept a padlock to securely lock a Disconnect Switch in the Off position. For use with lever actuated switches with a ¾″ Ø diameter mounting stem. Use a padlock with a 5/16″ Ø shackle
80101-B	80101-B-BX	_	Lever	Replacement chrome-plated diecast lever
83353	83353-BX	-	Hencol Key	Replacement Hencol Key - Heavy gauge plated steel resists corrosion
82065	82065-BX	-	Faceplate	Polished aluminum with enamel finish - 2 ½" (63.5mm) Ø
82065-02	82065-02-BX	-	Faceplate	With indexing hole - Polished aluminum with enamel finish - 2 ½" (63.5mm) Ø
09230025LXRED	09230025LXRED – –		Red Cap	Fits M12 nuts on TR & 75921 series switches
09230025LXREDM8 – – –		Red Cap	Fits 3/8" & M10 nuts on SR & 75920 series switches	

### Battery Jumper Terminals and Feeder Studs

Battery Jumper Terminals are used to make easily-accessible battery connections, inside or outside the vehicle. They can be used individually or in pairs and are easy to install. Featuring solid brass posts, including a brass hexnut and lockwasher.

Feeder Studs bring power through bulkheads or firewalls and feature an impact-resistant plastic insulator/mounting bushing.



46210-02



46210-03



46211-R



46211-01

PART NUMBERS		VOLTAGE	DESCRIPTION	COLOR	TERMINAL/STUD SIZE	DIMENSIONS	NOTES
BULK	BOXED	VULIAGE	DESCRIFTION	CULUN	TERIVIINAL/STOD SIZE	DIMENSIONS	NOTES
46210-02	46210-02-BX	6-48V DC	Terminal Post	Red	Terminal: 13/16" (20.6mm) Ø		Replacement Cap: 97846-A
46210-03	46210-03-BX	6-48V DC	Terminal Post	Black	1-1/8" (29.9mm) long	_	Replacement Cap: 97846-B
46211-R	46211-R-BX	6-36V DC	Feeder Stud	Red	Two 3/8" -16 threads	1 17/64" (32.1mm) Ø	
46211-01	46211-01-BX	6-36V DC	Feeder Stud	Black	5/8" (15.9mm) long	5/8" (15.9mm) long	_





### **JBPT Single Stud Junction Blocks**

Connection points for distribution of power in feed-thru and non-feed-thru styles. Simplifies cabling and serves as convenient tap points. Stainless steel studs of various threads and sizes, in red or black thermoplastic body. 3/8" zinc-plated steel studs have electrical rating of 400A and low resistance due to large contact area. High installation torque values allow the use of large cable sizes for high current applications.

PAR	T NUMBERS		COLOR	FEED TYPE	STUD SIZE	MOUNTING BASE
BULK	BOXED	RETAIL	CULUK	FEED TYPE	STOD SIZE	MOON LING BASE
JBPT2P01ZXR	-	_	Red	Feed-Thru	1⁄2″-13	69.8 x 47.6mm
JBPT2N02ZXB	_	_	Black	Non-Feed-Thru	1⁄2″-13	69.8 x 47.6mm
JBPT2N03ZXB	-	-	Black	Non-Feed-Thru	5/16"-18	69.8 x 47.6mm
JBPT3P01ZXB	_	-	Black	Feed-Thru	3/8″-18	52.4 x 19.1mm
JBPT3P02ZXB	-	-	Black	Non-Feed-Thru	3/8″-18	52.4 x 19.1mm
JBPT3N03ZXB	_	-	Black	Feed-Thru	3/8″-18	_
JBPT3N03ZXR	-	-	Red	-	3/8″-18	52.4 x 19.1mm
JBPT4P01ZXB	_	_	Black	_	1/4"-20	52.4 x 19.1mm
JBPT0001Z – –		-	Red	Feed-Thru		



## Ignition Switches

Littelfuse offers the broadest range of 12V to 48V Ignition Switches available which are suitable for any application. Variations include those with plastic or traditional metal body, lever-actuated, tumbler keyed, or patented Hencol keyed.

### **Benefits of Anti-Restart Feature**

Several ignition switches, including the 95060 series, feature an anti-restart mechanism. An operator can damage the starter motor if the ignition switch is inadvertently turned the when the engine is running. This can happen in noisy environments where it may be difficult to hear the engine. The switch must be turned to the Off position before the start circuit can be re-energized.

### 95060 - Not Just for Ignitions

The 95060 series is widely used in ignition systems, There are many other applications including those in which a water-resistant keyed rotary switch for 12V, 24V or 36V, with two, three or four positions is required. Switches are also offered with a lever or soft knob actuator before the start circuit can be re-energized.

### What is a Hencol Key?



Hencol is a Cole Hersee brand name used to describe our non-bitted common keys. Hencol keys are often used for ignition switches installed in forklifts or equipment that will have multiple operators. The non-bitted key allows any authorized user with a Hencol key to start and operator the vehicle.

The term Hencol is named after one of the Cole Hersee founders and is a mash-up of their name, Henry Cole.





## Sealed Ignition Switches



#### 95060 Series • 12-48V DC • Sealed Ignition Switches

Durable engineering thermoplastic construction withstands impact, and will not corrode, even on continual exposure to road salt. 95060 switches have integral Deutsch-type connector for easy installs.

- Voltages: 10A at 12V, 5A at 24V, 3A at 36V and 2A at 48V
- Options: key boot, anti-restart, or spring return
- Sealing: contacts are sealed front and back to IP67 standard, with connector (p/n 31101) installed
- Ignition Protection: Tested to SAE J259 and UL-Recognized
- Deutsch connectors & Wires Part Number: 31101 (included in -50, -51 and -60 items)

- Actuators: single or multiple key codes, lever, knob or D-shaft.
  - Keyed switches ship with 2 keys (removable in Off position)
     Replacement blanks: 83451-6 (600 series) or 83451-7 (700 series).
    - > CH601: Single tumbler code all locks are identical
    - Mixed: 200 random key codes
    - → 10 code:10 random key codes
  - Lever: Chrome-plated diecast lever p/n 81254
  - Soft touch knob: p/n 81397
  - D-shaft: 1/4" D-shaft to accept customer's actuator

2D Prints and additional information: littelfuse.com/95060



95060 Series (Harness: 31101)



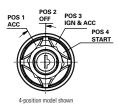
95061 Series (Harness: 31101)

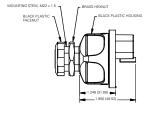


95062 Series (Harness: 31101)

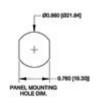
	PART NUMBERS				POSITIO	INS			KEYS		SS	9 2	- RT	SWITCH W/	DEDLA OFAMENT A OTHATOD
BULK	BOXED	RETAIL	TOTAL	1	2	3	4	ACTUATOR	CODE	BOOT	HARNESS	SPRIIN	ANTI- RESTART	HARNESS (P/N 31101)	REPLACEMENT ACTUATOR OR KEY BLANK
95060	95060-BX	-		Acc	Off	Ign/Acc	Start	Keys	Mixed	•		•			83451-6 or 83451-7
95060-01	95060-01-BX	-		Acc	Off	Ign/Acc	Start	Keys	Mixed	•		•	•		83451-6 or 83451-7
95060-02	_	_		Acc	Off	Ign/Acc	Start	Keys	Mixed	•					83451-6 or 83451-7
95060-23	95060-23-BX	-		Acc	Off	Ign/Acc	Start	Keys	CH601			•			83451-6
95060-34	95060-34-BX	_		Acc	Off	Ign/Acc	Start	Keys	10 Codes			•			83451-6 or 83451-7
_	_	95060-50-BP	4	Acc	Off	Ign/Acc	Start	Keys	10 Codes	•	•	•		95060	83451-6 or 83451-7
95061	95061-BX	-		Acc	Off	Ign/Acc	Start	Lever	_			•			81254
_	95061-50-BX	-		Acc	Off	Ign/Acc	Start	Lever	-		•	•		95061	81254
95061-01	_	_		Acc	Off	Ign/Acc	Start	Lever	_			•	•		81254
95062-10	-	-		Acc	Off	Ign/Acc	Start	Knob	-			•			81397
_	95062-50-BX	_		Acc	Off	Ign/Acc	Start	Knob	_		•	•		95062-10	81397
95060-03	95060-03-BX	-		Off	Ign/Acc	Start	-	Keys	Mixed	•		•			83451-6 or 83451-7
_	_	95060-60-BP		Off	Ign/Acc	Start	-	Keys	Mixed	•	•	•		95060-03	83451-6 or 83451-7
95060-04	95060-04-BX	-		Off	Ign/Acc	Start	-	Keys	Mixed	•		•	•		83451-6 or 83451-7
95060-05	95060-05-BX	_		Off	Ign/Acc	Start	_	Keys	Mixed	•					83451-6 or 83451-7
95060-06	95060-06-BX	-		Acc	Off	lgn	-	Keys	Mixed	•					83451-6 or 83451-7
95060-21	_	-		Off	Ign/Acc	Start	-	Keys	10 Codes	•		•			83451-6 or 83451-7
95060-26	-	-	3	Off	Ign/Acc	Start	-	Keys	CH601	•		•			83451-6 - no logo
95060-36	_	_	٥	Mom On 1	Off	Mom On 2	-	Keys	CH545			•			Yale Y13
95060-43	-	-		Mom On 1	Off	Mom On 2	-	Keys	Mixed	•		•			83451-6 or 83451-7
95061-04	95061-04-BX	_		Off	Ign/Acc	Start	_	Lever	_			•	•		81254
_	95061-60-BX	-		Off	Ign/Acc	Start	-	Lever	-		•	•	•	95061-04	81254
95061-36	95061-36-BX	_		Mom On 1	Off	Mom On 2	-	Lever	_			•			81254
95062-13	95062-13-BX	-		Off	Ign/Acc	Start	-	Knob	-			•			81254
_	95062-53-BX	-		Off	Ign/Acc	Start	-	Knob	_		•	•		95062-13	81254
95060-07	95060-07-BX	-		Off	Ign/Acc	-	-	Keys	Mixed	•					83451-6 or 83451-7
95060-29	-	-		Off	Ign/Acc	-	_	Keys	CH601	•					83451-6
95061-07	-	-	2	Off	Ign/Acc	-	-	Lever	-						81254
95062-17	_	-		Off	Ign/Start	-	-	Knob	_						81397
-	95062-57-BX	-		Off	Ign/Start	-	-	Knob	-		•			95062-17	81397

#### **Technical Details**









## Heavy Duty Ignition Switches



#### 956 Series • Heavy Duty General Purpose Metal Body Ignition Switches

Dependable diecast zinc housing switches with an array of options for every application. Switches mount through the panel and have lever action or are keyed (hencol key or coded tumbler lock). On keyed switches the key is removable at Off position only.

- Two Terminal Options: Brass blade 1/4" (6.4mm) wide accept Delphi (Packard) connector 2962912 or equivalent Screw Terminals include lock washers
- Two Mounting Sizes: 1"-24 bushings fit panels .030"- .090" (.76mm 2.3mm) 3/4"-24 bushings fit panels .060"- .110" (1.5mm 2.7mm)



Coded tumbler lock with 2 keys



Patented Hencol lock with 2 keys (83357)



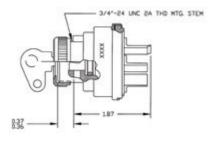
Short handle lever (81254)



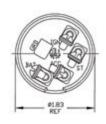
956-5109 - Military Lever

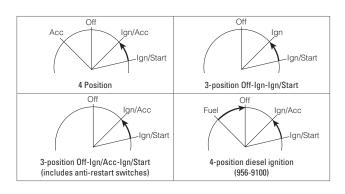
PA	RT NUMBERS		AMP	RATIN	IG (12\	/ DC)			POSITI	ONS		_	S	RN	₩	INAL	CTS	SE	AL TY	/PE	ZE	
BULK	BOXED	RETAIL	ACC	IGN	START	GROUND	TOTAL	1	2	3	4	ACTUATOR / KEY TYPE	TERMINALS	SPRING RETURN	ANTI-RESTART	GROUND TERMINAL	SILVER CONTACTS	SHUTTER LOCK	GASKET	0-RING	BUSHING SIZE	REPLACEMENT KEY BLANK
956-4100	956-4100-BX	_	10	10	5	1		Acc	Off	Ign/Acc	Ign/Start	Coded	4 blade	•				•			1"-24	Unavailable - OB
956-4104	956-4104-BX	-	10	10	5	1		Acc	Off	Ign/Acc	Ign/Start	Coded	4 screw	•				•			1"-24	Unavailable - OB
956-4107	956-4107-BX	_	10	10	5	1		Acc	Off	Ign/Acc	Ign/Start	Hencol	4 screw	•				•	•	•	1″-24	83357
956-4111	956-4111-BX	-	10	10	5	1		Acc	Off	Ign/Acc	Ign/Start	S. Lever	4 blade	•							1″-24	81254
956-4113	_	_	30	10	5	_		Acc	Off	Ign/Acc	Ign/Start	Hencol	4 blade	•				•		•	1"-24	83357
956-4124	956-4124-BX	-	10	10	5	1	4	Acc	Off	Ign/Acc	Ign/Start	S. Lever	4 screw	•					•	•	1"-24	81254
956-4138	956-4138-BX	-	30	20	10	-	7	Acc	Off	Ign/Acc	Ign/Start	Coded	4 blade	•							1"-24	Unavailable - OB
956-4141	956-4141-BX	-	30	20	10	-		Acc	Off	Ign/Acc	Ign/Start	Hencol	4 screw	•			•	•		•	1"-24	83357
956-4154	956-4154-BX	-	10	10	5	1		Acc	Off	Ign/Acc	Ign/Start	Coded	5 screw	•		•		•			1"-24	Unavailable - OB
956-4307	956-4307-BX	-	10	10	5	1		Acc	Off	Ign/Acc	Ign/Start	Hencol	4 screw	•				•		•	34"-24	83357
956-4311	956-4311-BX	-	10	10	5	1		Acc	Off	Ign/Acc	Ign/Start	Coded	4 blade	•						•	34"-24	Unavailable - OB
956-9100	956-9100-BX	-	10	5	5	-		Fuel	Off	Ign/Acc	Ign/Start		5 screw	•					•	•	1"-24	83357
956-3122	956-3122-BX	_	10	10	5	-		Off	Ign/Acc	Ign/Start	_		5 screw	•	•	•		•	•	•	1″-24	Unavailable - OB
956-3124	956-3124-BX	-	10	10	5	-		Off	Ign/Acc	Ign/Start	_	S. Lever	5 screw	•	•	•				•	1"-24	81254
956-3125	956-3125-BX	-	30	10	10	-		Off	Ign/Acc	Ign/Start	_	Coded	4 screw	•	•				•		1″-24	Unavailable - OB
956-3126	956-3126-BX	-	10	10	5	_		Off	Ign/Acc	Ign/Start	_	Hencol	4 screw	•	•				•		1"-24	83357
956-3127	956-3127-BX	_	30	10	10	-		Off	Ign/Acc	Ign/Start	_	S. Lever	3 screw	•	•				•	•	1″-24	81254
_	956-5109-BX	-	20	10	10	_	3	Off	Ign/Acc	Ign/Start	-	Mil. Lever	4 screw	•			•		•		1"-24	n/a
956-5122	-	-	20	20	10	-		Off	Ign/Acc	Ign/Start	_	Coded	5 screw	•		•		•	•	•	1″-24	Unavailable - OB
956-5124	-	-	10	10	5	-		Off	Ign/Acc	Ign/Start	_	Hencol	4 screw	•					•	•	34"-24	83357
956-5307	956-5307-BX	-	10	10	5	1		Acc	Off	Ign/Acc	_		3 screw	•					•	•	3/4"-24	83357
956-6107	-	-	10	10	-	-		Acc	Off	Ign/Acc	_		3 screw						•	•	1"-24	83357
956-6307	-	_	10	10	-	-		Acc	Off	Ign/Acc	_	Hencol	3 screw						•	•	3/4"-24	83357
956-6310	-	-	30	10	-	-		Acc	Off	Ign/Acc	-	Hencol	3 screw	•				•		•	3/4"-24	83357





5 Screw Terminals





## General Purpose Ignition Switches





#### 95 Series • General Purpose Metal Body Ignition Switches

- Zinc diecast housing
- Coded tumbler locks (2 keys)
- Screw terminals with lock washers
- Fit panels up to 3/8" (9.5mm)
- Key removable at Off positions (except 9518)
- Spring return to IGN or IGN/ACC on all switches.† (except 9578)

2D Prints and additional information: littelfuse.com/lgnitionSwitches

F	PART NUMBERS	S	AMF	P RA7				POSIT	IONS		ACTUATOR	VALS	SEAL	BUSHING		REPLACEMENT
BULK	BOXED	RETAIL	ACC	N9I	START	TOTAL	1	2	3	4	/ KEY TYPE	TERMINALS	0-RING SEAL	SIZE	NOTES	KEY BLANK
9579	9579-BX	9579-BP	10	10	5	4	Acc	Off	Ign/Acc	Ign/Start	Coded	4 screw		34"-20	_	_
9579-02	9579-02-BX	-	10	10	5	4	Acc	Off	Ign/Acc	Ign/Start	Coded	4 screw		34"-20	Key code CH-505	-
9513	9513-BX	_	-	10	5	3	Off	Ign	Ign/Start	_	Coded	3 screw		34"-20	_	_
9578†	9578-BX	-	10	10	_	3	Acc	Off	Ign/Acc	_	Coded	3 screw		34"-20	-	-
95539	95539-BX	_	10	1	5	3	Off	Run	Start	_	Coded	4 screw		34"-20	1A Magneto	-
95582	95582-BX	-	-	10	5	3	Off	Ign	Ign/Start	-	Coded	3 screw	•	34"-20	-	-
9518	-	_	10	-	-	2	Off	On (Ign)	-	-	Coded	2 screw		34"-20	Key removable in both On & Off positions	-
9577	9577-BX	-	10	-	_	2	Off	On (Ign)	-	-	Coded	2 screw		34"-20	-	-

<sup>&</sup>lt;sup>†</sup> Switch does not have a spring return to IGN or IGN/ACC feature.



#### 95 Series • General Purpose Metal Body Ignition Switches

- Zinc diecast housing
- Military style lever
- Screw terminals with lock washers
- Fit panels up to 11/64" (4.4mm)
- Spring return to IGN or IGN/ACC on all switches

2D Prints and additional information: littelfuse.com/lgnitionSwitches

F	PART NUMBER	S	AMI (	P RA7 12V D0			Р	OSITIONS	}		ACTUATOR	NALS	SEAL	BUSHING	
BULK	BOXED	RETAIL	ACC	N9I	START	TOTAL	1	2	3	4	/ KEY TYPE	_	0-RING	SIZE	NOTES
95634-01	95634-01-BX	-		10	5	3	Off	lgn	Ign/Start	_	Mil. Lever	3 screw	•	34"-20	_
95633-A	95633-A-BX	-	10	10		2	Off	Ign/Acc	-	-	Mil. Lever	3 screw		34"-20	Moisture & fungus-resistant per MIL-JAN-T-152



#### 95 Series • General Purpose Metal Body Ignition Switches

- Plated steel housing
- Coded tumbler locks (2 keys)
- Screw terminals with lock washers
- Fit panels up to 1/2" (12.7mm)
- Key removable at Off positions
- Spring return to IGN or IGN/ACC on all switches

Р	ART NUMBER	IS		P <b>RA</b> 7	ΓING C)			POSIT	IONS		ACTUATOR /	VALS	BUSHING		REPLACEMENT
BULK	BOXED	RETAIL	ACC	N9I	START	TOTAL	1	2	3	4	KEY TYPE	TERMII	SIZE	NOTES	KEY BLANK
95534	95534-BX	_		10	5	3	Off	lgn	Ign/Start	-	Coded	3 screw	3/16"-24	-	-
95532	95532-BX	_	10			2	Off	On (Ign)	-	-	Coded	2 screw	3/16"-24	-	_

## General Purpose Ignition Switches





#### 95 Series • General Purpose Metal Body Ignition Switches

- Plated steel housing
- Hencol locks (2 keys)
- Screw terminals with lock washers
- Fit panels up to 1/8" (3.2mm)
- Key removable at Off positions
- Spring return to IGN or IGN/ACC on all switches

2D Prints and additional information: littelfuse.com/lgnitionSwitches

P.	ART NUMBER	S		P RAT 12V DC				POSIT	IONS			ALS	TACTS	SEAL			
BULK	BOXED	RETAIL	ACC	N9I	START	TOTAL	1	2	3	4	ACTUATOR / KEY TYPE	_	SILVER CONTACTS	0-RING S	BUSHING SIZE	NOTES	REPLACEMENT KEY BLANK
95525-A	95525-A-BX	-	10	10	5	4	Acc	Off	Ign/Acc	Ign/Start	Hencol	4 screw		•	5/8"-32	-	83357
95524-A	95524-A-BX	_	-	10	5	3	Off	lgn	Ign/Start	_	Hencol	3 screw		•	5/8"-32	_	83357
95522-A	_	-	-	10	_	2	Off	On/Ign	_	_	Hencol	2 screw		•	5/8"-32	-	83357



#### 95 Series • General Purpose Metal Body Ignition Switches

- Plated steel housing
- Lever actuator (short or long)
- Fit panels up to 1/8" (3.2mm)
- · Spring return to IGN or IGN/ACC on all switches

2D Prints and additional information: littelfuse.com/lgnitionSwitches

Р	PART NUMBER	IS	AMP R	ATING (DC)		Р	OSITIONS			NALS	TACTS	SEAL			
BULK	BOXED	RETAIL	N9I	START	TOTAL	1	2	3	ACTUATOR / KEY TYPE	_	SILVER CONTACTS	0-RING S	BUSHING SIZE	NOTES	REPLACEMENT KEY BLANK
95591	95591-BX	_	10	5	3	Off	Ign/Acc	Ign/Start	Lever	4 screw	•	•	5/8"-32	Zinc Diecast Lever	-
95610	95610-BX	-	25	20	3	Off	lgn	Ign/Acc	Short Lever	3 screw	•		5/8"-32	Short Chrome Lever	-
95612	95612-BX	_	25	20	3	Off	lgn	Ign/Acc	Short Lever	3 screw	•	•	5/8"-32	Short Chrome Lever	_
95613	95613-BX	-	20	20	3	Off	lgn	Ign/Acc	Short Lever	3 blade	•	•	5/8"-32	Short Chrome Lever	-



#### 95 Series • General Purpose Metal Body Ignition Switches

- Plated steel housing
- Hencol locks come with 2 keys
- Screw terminals come with lock washers
- Fit panels up to 1/4" (6.4mm)
- Key removable at Off positions
- Spring return to IGN or IGN/ACC on all switches

P.	ART NUMBER	S	AMP R			Р	OSITIONS	S		4LS	TACTS	SEAL			
BULK	BOXED	RETAIL	N9I	START	TOTAL	1	2	3	ACTUATOR / KEY TYPE	_	SILVER CONTACTS	0-RING S	BUSHING SIZE	NOTES	REPLACEMENT KEY BLANK
95521-B	95521-B-BX	-	25	70	3	Off	lgn	Start	Long Hencol	3 screw	•	•	5/8"-32	-	83353
95521-01	95521-01-BX	-	25	70	3	Off	lgn	Start	Lever	3 screw	•	•	5/8"-32	Dichromate Lever	80101-A
95561-01	_	_	10	5	3	Off	lgn	Start	Short Hencol	3 blade	•	•	5/8"-32	-	83357
95033	95033-BX	-	50	10	3	Glow	Off	Glow/Start	Lever	3 screw			5/8"-32	50A Glow - Diesel	80101-A
95597	95597-BX	_	50	_	2	Off	On (Ign)	_	Long Hencol	2 screw	•	•	5/8"-32	Heavy-Duty	83353
M-288	M-288-BX	_	50	_	2	Off	On (lan)	_	Lever	2 screw	•	•	5/8"-32	Heavy-Duty	_

## Marine Grade Ignition Switches





M-712 • M-550 • M-489



M-712-09 • M-550-14

#### Marine or General Purpose Brass Body Keyed Ignition Switches

Marine switches are highly suitable for harsh environments on land or at sea. They are corrosion-resistant, with brass cases. Moisture-repellent insulators, coded locks with 2 brass keys.

- Brass housing and mounting hardware, chrome-plated brass facenut.
- Coded tumbler locks (2 keys)
- Screw terminals with lock washers
- Fit panels up to 1" (25.4mm)
- Key removable at Off positions
- Spring return to IGN or IGN/ACC on all switches

2D Prints and additional information: littelfuse.com/lgnitionSwitches

P	ART NUMBER	RS		P RAT				POSIT	TONS			ALS	SEAL			
BULK	BOXED	RETAIL	ACC	IGN	START	TOTAL	1	2	3	4	ACTUATOR / KEY TYPE	TERMINALS	0-RING S	BUSHING SIZE	NOTES	REPLACEMENT KEY BLANK
M-712	M-712-BX	M-712	10	5	5	4	Acc	Off	Ign/Acc	Ign/Start	Coded Key	4 screw		13/16"-24		
M-712-09	M-712-09-BX	M-712-09-BP	10	5	5	4	Acc	Off	IgnAcc	Ign/Start	Coded Key	4 screw		13/16"-24	Rubber Boot	
M-550	M-550-BX	M-550-BP	-	10	5	3	Off	lgn	Ign/Start	-	Coded Key	3 screw		13/16"-24		
M-550-14	M-550-14-BX	M-550-14-BP	-	10	5	3	Off	lgn	Ign/Start	-	Coded Key	3 screw		13/16"-24	Rubber Boot	
M-489	M-489-BX	M-489-BP	-	10	_	2	Off	On/Ign	_	_	Coded Key	2 screw		13/16"-24		
M-489-03	M-489-03-BX	_	-	10	_	2	Off	On/Ign	_	_	Coded Key	2 screw	•	13/16"-24	Keyhole shutter	



#### Marine or General Purpose Brass Body Lever Ignition Switches

Marine switches are highly suitable for harsh environments on land or at sea. They are corrosion-resistant, with brass cases.

- Brass housing and mounting hardware, chrome -plated diecast long lever.
- Fit panels up to 7/8" (22.2mm)

2D Prints and additional information: littelfuse.com/lgnitionSwitches

M-497

P	ART NUMBER	RS	AMP RATING (12V DC)		POSITIONS		ACTUATOR/	TERMINALS	BUSHING
BULK	BOXED	RETAIL	IGNITION	TOTAL	1	2	KEY TYPE	TENIVIIIVALO	SIZE
M-497	M-497-BX	-	10	2	Off	On/Ign	Lever	2 screw	1/2′-20



M-850

#### 15A Marine Plastic Body Ignition Switches

Durable plastic case and stem with PVC boot for added weather protection. Key is removable only in the Off position. Off-Run-Start Spring return to IGN.

- Electrical ratings at 6-36V DC: 15A ignition, 5A start
- $\bullet\,$  Mounting stem fits panels up to 7/8" (22.2mm) thick, with 7/8" diameter hole

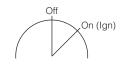
	PART NUMBER	S		POSITIONS		ACTUATOR	TERMINALS	SPRING	MOUNTING STEM	REPLACEMENT
BULK	BOXED	RETAIL	1	2	3	ACTUATUR	TENIVIIIVALS	RETURN	MOONTING STEM	KEY
M-850	M-850-BX	M-850-BP	Off	Run	Ign/Start	Key	3 screw	•	Fits panels to 7/8" (22.2mm) with 7/8" Ø hole	-





#### 9500 • 10A Compact Ignition Switch with Lever

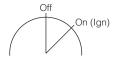
• Compact size ignition switch in a plated steel case.



F	PART NUMBER	S	RATING	F	POSITION	S	TERMINALS	MOUNTING STEM
BULK	BOXED	RETAIL	natiivu	TOTAL	1	2	TENIVIINALS	MOONTING STEW
9500	9500-BX	_	10A at 12V DC	2	Off	On (Ign)	2 screw	1/2"-20 fits panels to 13/64" (5.2mm)

#### 5A Compact Ignition Switch with Tumbler Key

- Key removable at Off and On
- 3/4" -24 mounting stem fits panels to 3/4" (19.1mm)
- Compact Plated steel case, stainless steel bezel & face washer

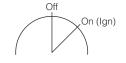


Р	ART NUMBER	S	RATING	POSITIONS			ACTUATOR /	TERMINALS	MOUNTING STEM	REPLACEMENT	
BULK	BOXED	RETAIL	natinu	TOTAL	1	2	KEY TYPE	TENIVIIIVALS	MOONTING STEM	KEY BLANK	
9622-01	9622-01-BX	_	5A at 12V DC	2	Off	On (Ign)	Coded	2 screw	3/4"-24	_	



#### 5A 2-Position Ignition Switch

- Zinc Diecast Housing
- Key is removable only in the Off position
- Mounting stem fits panels up to 5/8" (15.9mm) thick

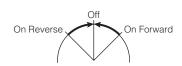


PART NUMBERS		3	RATING	POSITIONS			ACTUATOR	TERMINALS	MOUNTING STEM	REPLACEMENT	
BULK	BOXED	RETAIL	nAllivu	TOTAL	1	2	ACTUATUR	TENIVIIIVALS	INIOON LING STEIN	KEY BLANK	
M-676	M-676-BX	M-676-BP	5A at 12V DC	2	Off	lgn	Mixed Key Code	2 screw	¾"-27 Ø stem, ¾" (19.1mm) long	A2331 - A2335	



#### 10A Reversing Switch with Tumbler Key

Reversing Switch in a plated steel case. Key is removable in Off position only with Spring return to Off. O-ring seal in mounting stem.



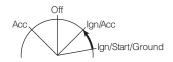
F	PART NUMBER	S	RATING	POSITIONS				ACTUATOR /	TERMINALS	BUSHING	REPLACEMENT	
BULK	BOXED	RETAIL	natinu	TOTAL	1	2	3	KEY TYPE	TENIVIIIVALO	SIZE	KEY BLANK	
75705-01	75705-01-BX	-	10A at 12V DC	3	Mom Forward	Off	Mom Reverse	Coded	3 screw	13/16"-24	-	

## Ignition Switches





Replacement switches sold without a lock cylinder. To receive a new lock cylinder and 2 keys order part number 95874. Both part numbers feature a 1"-24 UNS-2A thread and key is only removable in Off position.





- 7 Blade Terminals accept Delphi (Packard) 6288702. Includes 2 ground terminals for checking indicator bulbs. 1 additional battery terminal provides continuous hotfeed for optional equipment.
- Replaces Delco D-1403-A, D-1406-A, D-1480, D-1498-A, Chevrolet Trucks 67-83, 85-89,
   GMC 1116712, 1116683, 1116695, 1116704, 1116709, 1116711, 2234285 GMC Trucks 67-83, 85-89

2D Prints and additional information: littelfuse.com/lgnitionSwitches

P	ART NUMBERS				POSITIONS		ACTUATOR	TERMINALS	SPRING	GROUND TERMINAL	0-RING
BULK	BOXED	RETAIL	1	2	3	4	ACTUATOR	TENIVIIIVALS	RETURN		
95410	95410-BX	-	Acc	Off	Ign/Acc	Ign/Start/Ground	None	7 screw	•	•	•

#### Ignition Switch Keys, Protective Boots, Caps, Facenuts and Cover Accessories



83353 - Long Hencol Key



83357 - Short Hencol Key



83379 - 500 Series Blank Tumbler Key



83285-01 & 83288 - Protective Boot



8367 - Facenut



98635-01 - Key Cover

P.	PART NUMBERS	RS	DETAILO	MATERIAL	DECORIDATION
BULK	BOX	RETAIL	DETAILS	MATERIAL	DESCRIPTION
83353	83353-BX	-	Hencol Key	Heavy Gauge Steel Plated	Hencol L Long Key
83357	83357-BX	-	Hencol Key	Heavy Gauge Steel Plated	Hencol S Short Key
83379	83379-BX	-	Tumbler Blank	Brass	Design for 95 Series & M-XXX Marine Switches
83285-01	-	-	Protective Boot	Aluminum	Mounting nut containing a rubber self-closing key slot - ¾"-20 threads 7/16" thick
83288	83288-BX	83288-BP	Protective Boot	Chrome Brass	Mounting nut containing a rubber self-closing key slot - 13/16"-24 thread 7/32" thick
8367	8367-BX	-	Facenut	Aluminum	Knurled Edges - ¾"-20 thread 19/64" thick - Clears 5/8" Hole
98635-01	-	-	Key Cover	Plastic	Black Slip-On Cover for Tumbler Keys 83379



# Rocker Switches



#### What is Dependent and Independent Illumination?

#### Dependent

The actuator is illuminated only when the switch is turned on.

#### Independent:

Illumination is not affected by the actuation of the switch. The illumination can be switched on or off by another switch, such as headlight or interior lighting controls. This is especially useful when locating switches in the dark.

#### What Does SPST or DPST Mean?

The first two letters, SP or DP, refer to single pole or double pole. The second two letters, ST or DT refer to single throw or double throw.

Pole refers to the number of circuits controlled by the switch. SP switches control one circuit and DP switches control two independent circuits (which act like two identical switches that are mechanically linked). Pole is often confused with terminal, which is a common mistake. Terminals are used for wire connections on the back of the unit and are specified separately.

Throw refers to the extreme position of the actuator. ST switches close a circuit at only one position and the other position is off. DT switches close a circuit in the Up position, as well as the down position and can be configured with two positions (On-On) or three positions (On-Off-On).



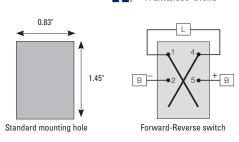
## Sealed Rocker Switches

### Cole Hersee

#### 25A LED Sealed Rocker Switches

- Weather-resistant with contact areas sealed to IP66 (high pressure wash resistant)
- Super-bright LED illumination and high-visibility wrap-around lenses
- LEDs give visibility, even in sunlight and have a long life
- Silver contacts and corrosion-resistant nickel-plated brass blades for superior performance and electrical contact

2D Prints and additional information: littelfuse.com/RockerSwitches













58312-A2 & A4

58312-R2 & R4

58312-C4

58312-G4

58312-AG

P.A	ART NUMBERS			POLE &			LED PILO	T LIGHTS			SEALING
BULK	BOXED	RETAIL CLAMSHELL	RATING	THROW	ACTION	ILLUMINATION	LENS COLOR 1	LENS COLOR 2	TERMINALS	CONTACTS	
58312-A2	_	-	25A at 12V DC	SPST	On-Off	Independent	Amber	-	4 blade	Silver	IP66
58312-R2	58312-R2-BX	_	25A at 12V DC	SPST	On-Off	Independent	Red	_	4 blade	Silver	IP66
58312-A4	58312-A4-BX	-	25A at 12V DC	SPST	On-Off	Dependent	Amber	-	3 blade	Silver	IP66
58312-C4	_	_	25A at 12V DC	SPST	On-Off	Dependent	Clear	_	3 blade	Silver	IP66
58312-G4	58312-G4-BX	-	25A at 12V DC	SPST	On-Off	Dependent	Green	-	3 blade	Silver	IP66
58312-R4	58312-R4-BX	_	25A at 12V DC	SPST	On-Off	Dependent	Red	_	3 blade	Silver	IP66
58312-AG	58312-AG-BX	_	25A at 12V DC	SPDT	On-Off-On	Dependent	Amber	Green	4 blade	Silver	IP66

Note: 24V DC versions can be made available for volume exceeding 1000 pieces. Please contact Littelfuse for more details.



#### 25A & 15A Non-Illuminated Sealed Rocker Switches

- Weather-resistant with contact areas sealed to IP66 (high pressure wash resistant)
- Silver contacts and corrosion-resistant nickel-plated brass blades for superior performance and electrical contact

	PART NUMBERS								NOTES
BULK	BOXED	RETAIL CLAMSHELL	RATING	POLE & THROW	ACTION	TERMINALS	CONTACTS	SEALING	NOTES
58311-01	_	-		SPST	On-Off	2 blade	Silver	IP66	
58311-02	-	-		SPST	Mom On-Off	2 blade	Silver	IP66	
58311-06	_	-		DPST	On-Off	4 blade	Silver	IP66	
58311-07	-	-	25A at 12V DC	DPDT	On-Off-On	6 blade	Silver	IP66	
58311-08	_	-	15A at 24V DC	DPDT	On-On	6 blade	Silver	IP66	
58311-11	-	-		DPDT	On-Off-On	4 blade	Silver	IP66	Forward & Reverse
58311-13	58311-13-BX	-		DPDT	Off-On-Mom On	4 blade	Silver	IP66	Ignition & Start
58311-18	-	58311-18-BP		DPDT	Mom On-Off-Mom On	4 blade	Silver	IP66	Forward & Reverse

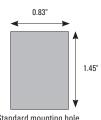
## Cole Hersee

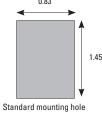


#### 58328 Series • 25A Incandescent Pilot Light Rocker Switches

- Series available with small pilot lights, large pilot lights or unlit
- Dependent or independent illumination
- Faceted lenses are on the actuator
- Matte black finish on the plastic housing, bezel and actuator
- Brass blade or screw terminals available
- See accessories section for bezels and mounting kits
- -BP (clamshell retail pack) retail unit contains separate lenses of all colors that easily snap into place



























58328-11

58328-13

	PART NUMBERS	3		DOLE 9			LED PILOT LIG	HTS			
BULK	BOXED	RETAIL CLAMSHELL	RATING	POLE & THROW	ACTION	ILLUMINATION	LENS COLOR 1	LENS COLOR 2	TERMINALS	CONTACTS	SEALING
58328-01	58328-01-BX	-		SPST	On-Off	Independent	Red	_	4 blade	Silver	IP66
58328-02	58328-02-BX	_	25A at 12V DC	SPST	On-Off	Independent	Green	_	4 blade	Silver	IP66
58328-10	58328-10-BX	-	23A dt 12V DC	SPST	On-Off	Independent	Amber	-	4 blade	Silver	IP66
_	_	58328-101-BP		SPST	On-Off	Independent	One lens of each color	_	4 blade	Silver	IP66
58328-04	58328-04-BX	-		SPST	On-Off	Dependent	Red	-	3 blade	Silver	IP66
58328-11	58328-11-BX	_		SPST	On-Off	Dependent	Green	_	3 blade	Silver	IP66
58328-12	58328-12-BX	-	25A at 12V DC	SPST	On-Off	Dependent	Clear	-	3 blade	Silver	IP66
58328-13	58328-13-BX	_		SPST	On-Off	Dependent	Amber	_	3 blade	Silver	IP66
-	-	58328-100-BP		SPST	On-Off	Dependent	One lens of each color	-	3 blade	Silver	IP66
-	-	58328-102-BP	25A at 12V DC	SPDT	On-On	Dependent	One lens of each	color	4 blade	Silver	IP66
58328-35	58328-35-BX	-	25A at 12V DC	SPDT	On-Off-On	Dependent	Red	Amber	4 blade	Silver	IP66
_	-	58328-103-BP	25A at 12V DC	SPDT	On-Off-On	Dependent	One lens of each	color	4 blade	Silver	IP66
-	-	58328-104-BP	25A at 12V DC	SPST	On-Off	1 Dependent & 1 Independent	One lens of each	color	4 blade	Silver	IP66

## Sealed Rocker Switches









58327-06

#### 56327 & 58327 Series • 25A Small Round Lens Pilot Light Rocker Switches

- Series available with small pilot lights, large pilot lights or unlit
- Dependent or independent illumination
- Faceted lenses are on the actuator
- Matte black finish on the plastic housing, bezel and actuator
- Brass blade or screw terminals available
- See accessories section for bezels and mounting kits

2D Prints and additional information: littelfuse.com/RockerSwitches

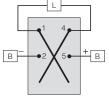
	PART NUMBERS	S		POLE &			LED PILOT LIGHTS					DIAGRAM
BULK	BOXED	RETAIL CLAMSHELL	RATING	THROW	ACTION	ILLUMINATION	LENS COLOR 1	LENS COLOR 2	TERMINALS	CONTACTS	SEALING	page 82
56327-0	01 56327-01-BX	56327-01-BP		SPST	On-Off	Dependent	Red		3 screw	Silver	IP66	F
58327-0	01 58327-01-BX	58327-01-BP	25A at 12V DC	SPST	On-Off	Dependent	Red		3 blade	Silver	IP66	F
58327-0	06 58327-06-BX	58327-06-BP		SPDT	On-Off-On	Dependent	Red	Red	4 blade	Silver	IP66	J



58027-01

#### 56027 & 58027 Series • 25A Non-Illuminated Rocker Switches

- Series available with small pilot lights, large pilot lights or unlit
- Matte black finish on the plastic housing, bezel and actuator
- Brass blade or screw terminals available
- See accessories section for bezels and mounting kits



Forward-Reverse switch

	PART NUMBERS			POLE &					
BULK	BOXED	RETAIL CLAMSHELL	RATING	THROW	ACTION	TERMINALS	CONTACTS	SEALING	NOTES
56027-01	56027-01-BX	56027-01-BP		SPST	On-Off	2 screw	Silver	IP66	_
58027-01	58027-01-BX	-		SPST	On-Off	2 blade	Silver	IP66	-
58027-02	58027-02-BX	58027-02-BP		SPST	Mom On-Off	2 blade	Silver	IP66	-
58027-03	58027-03-BX	58027-03-BP		SPDT	On-Off-On	3 blade	Silver	IP66	-
58027-04	58027-04-BX	58027-04-BP	25A at 12V DC	SPDT	Mom On-Off-Mom On	3 blade	Silver	IP66	-
58027-06	58027-06-BX	-	ZOA di 12V Di	DPST	On-Off	4 blade	Silver	IP66	-
58027-07	58027-07-BX	58027-07-BP		DPDT	On-Off-On	6 blade	Silver	IP66	-
58027-08	58027-08-BX	-		DPDT	On-On	6 blade	Silver	IP66	-
58027-11	58027-11-BX	58027-11-BP		DPDT	Mom On-Off-Mom On	6 blade	Silver	IP66	_
58027-18	58027-18-BX	-		DPDT	Mom On-Off-Mom On	4 blade	Silver	IP66	Forward & Reverse

## Sealed Rocker Switches





#### M-58031 Series • 20A Rocker Switches

- Certified to IP66 for protection against dust and prolonged spray
- Recognized at UL 1500: Ignition Protection for Marine Products
- Neoprene gasket/panel seal with black nylon bezel and black plastic housing
- 20A at 12V DC. Blade terminals, silver contacts

2D Prints and additional information: littelfuse.com/RockerSwitches

	PART NUMBERS								
BULK	вох	RETAIL CLAMSHELL	RATING	POLE & THROW	ACTION	TERMINALS	CONTACTS	SEALING	
M-58031-01	M-58031-01-BX	M-58031-01-BP	20A at 12V DC	SPST	On-Off	2 Blade	Silver	IP66	
M-58031-02	-	M-58031-02-BP	20A at 12V DC	SPDT	On-Off-On	3 Blade	Silver	IP66	
M-58031-04	_	M-58031-04-BP	20A at 12V DC	DPST	On-Off	4 Blade	Silver	IP66	
M-58031-07	-	M-58031-07-BP	20A at 12V DC	SPST	Mom On-Off	2 Blade	Silver	IP66	
M-58031-08	_	-	20A at 12V DC	SPDT	Mom On-Off-Mom On	3 Blade	Silver	IP66	
M-58031-09	M-58031-09-BX	-	20A at 12V DC	DPDT	Mom On-Off-Mom On	6 Blade	Silver	IP66	

#### 58326 Series • 20A Rocker Switches with Pilot Lights

Single or dual pilot lights. Faceted lenses inset into the actuator. Matte black plastic housing, bezel and actuator. Silver contacts. Internal seal.

- Certified to IP66 for protection against dust and prolonged spray
- Neoprene gasket/panel seal with black nylon bezel and black plastic housing
- 20A at 12V DC. Blade terminals, silver contacts
- Other imprints available upon request. Contact Littelfuse for details



58326-01



58326-06



58326-11

F	PART NUMBERS	3		POLE &			LED DILOT	IMPRIN7	Г			
BULK	вох	RETAIL CLAMSHELL	RATING	THROW	ACTION	ILLUMINATION	LED PILOT LIGHT	ACTUATOR	LENS SYMBOL	TERMINALS	CONTACTS	SEALING
58326-01	58326-01-BX	-	20A at 12V DC	SPST	Off-On	Independent	Red	None	None	4 Blade	Silver	IP66
58326-06	-	-	20A at 12V DC	SPDT	On-Off-Mom On	Independent	Red	Override - LVD Auto Mode - System Off	Battery	5 Blade	Silver	IP66
58326-11	58326-11-BX	-	20A at 12V DC	DPST	Off-On- Mom On	Independent	White	Amber - Warning (On) - Off	SAE lamp symbol	6 Blade	Silver	IP66
58326-15	-	-	20A at 12V DC	SPST	On-Off	Independent	White	On-Interior-Off	Dome Light	4 Blade	Silver	IP66

## Rocker Switches & Accessories





#### 10A Narrow Body Curved Rocker Switches

- Curved matte finish narrow body rocker switches
- Fits panels .025" through .200" (.64 to 5.2mm)
- Universal application switches
- Snap-in mounting

2D Prints and additional information: littelfuse.com/RockerSwitches

	PART NUMBERS						ACTUA	TOR
BULK	BOXED	RETAIL CLAMSHELL	RATING	POLE & THROW	ACTION	TERMINALS	COLOR	ILLUMINATION
54007	-	54007-BP	10A at 12V DC	SPDT	On-On	3 Blade	Black Face - Red Edges	_
54010	54010-BX	-	10A at 12V DC	SPDT	On-On	3 Blade	Black	_
54012	-	-	10A at 12V DC	SPST	Off-On	3 Blade	Red	Lit in ON Position



#### Rocker Switch Bezel and Mounting Accessories

Snap-in mounting of any regular size switch such as 56027, 58030, 58332, 58311, 58312 or 58328 series.

- Bezels can be arranged in a parallel array of any length. Bezels themselves can snap into a panel, or be mounted with the bracket mounting kit.
- Mounting hole in panel should be 2.02"W x 1.90"H (51.3 x 48.3mm) for two bezels.
   Add 1.03"W (26.2mm) for each additional unit.

Additional information: littelfuse.com/RockerSwitches







82159-2



82159-3



98628



82159-02-BP



87167-01-BP



Assembled Example

ı	PART NUMBERS	3			
BULK	BOXED	RETAIL CLAMSHELL	DETAILS	NOTES	DIMENSIONS
82159-1	82159-1-BX	82159-1-BP	End Bezel	Can be used as left or right end	Two units are 2.37"W x 2.30"H (60.2 x 58.4mm)
82159-2	82159-2-BX	_	Center Bezel	Can be ganged and used with end bezels	Two units are 2.37"W x 2.30"H (60.2 x 58.4mm)
82159-3	82159-3-BX	-	Independent Bezel	Fits Panel Openings: 1.90" x 0.984" (48.3 x 25.0mm)	-
98628	98628-BX	-	Bezel Panel Plug	Fits Panel Hole: .83" x 1.45" (21.1 x 36.8mm)	Face Dimensions: 1.91" x 0.96" (24.4 x 48.8mm)
-	-	82159-02-BP	2 End Bezels, 1 Center Bezel, 1 Plug	Bezel Retail Kit	-
-	-	82159-03-BP	2 Center Bezels	Bezel Retail Kit	_
87167-01	87167-01-BX 87167-01-BP 2 Brackets, 1 Brass Stabilizing Rod		2 Brackets, 1 Brass Stabilizing Rod	Bracket Mounting Retail Kit (holds 2 to 6 bezels)	Assembled kit mounts on top of or under the panel. Mounting holes .710"x.235" (18.0x6.7mm)

## Standard Heavy Duty Rocker Switches Cole Hersee A Littleffuse Brand



Wide

Bezel

#### 25A Standard Heavy-Duty Rocker Switches with and without Pilot Lights

- Narrow or wide, moisture-resistant plastic, nickel plate or black housings, bezels and actuators
- Snap-in mounting to fit panels
- Brass blade or screw terminals

2D Prints and additional information: littelfuse.com/RockerSwitches

#### Metal Body Part Numbers



56000-01



56300-01



57000-01



Narrow

Bezel

57000-04



57000-10



57003-01



57007-11



57300-01



57300-03

	37000 01		37007 11			37000 01			37000 00			
	PART NUMBER	S	RATING	POLE &	ACTION	TERMINALS	WIDTH	COLOR	ACTUATOR	PILOT	CONTACTS	DIAGRAM
BULK	BOXED	RETAIL		THROW						LIGHT		Page 82
56000-01	_	_	25A at 12V DC	SPST	On-Off	2 Screw	Narrow	Nickel Plated	White		Silver	
56000-04	56000-04-BX	-	25A at 12V DC	SPST	On-Off	2 Screw	Narrow	Nickel Plated	Black		Silver	
56300-01	56300-01-BX	-	25A at 12V DC	SPST	On-Off	3 Screw	Narrow	Nickel Plated	White	•	Silver	F
57000-01	57000-01-BX	-	25A at 12V DC	SPST	On-Off	2 Blade	Narrow	Nickel Plated	White		Silver	
57000-04	57000-04-BX	-	25A at 12V DC	SPST	On-Off	2 Blade	Narrow	Black	Black		Silver	
57000-10	57000-10-BX	-	25A at 12V DC	SPST	On-Off	2 Blade	Narrow	Black	Black		Silver	Printed: On, Off
57001-01	_	-	25A at 12V DC	SPST	Mom On-Off	2 Blade	Narrow	Nickel Plated	White		Silver	
57003-01	57003-01-BX	-	25A at 12V DC	SPDT	On-Off-On	3 Blade	Narrow	Nickel Plated	White		Silver	
57006-01	57006-01-BX	-	25A at 12V DC	DPDT	On-Off-On	6 Blade	Narrow	Nickel Plated	White		Silver	
57007-08	-	-	25A at 12V DC	SPDT	On-On-Off	3 Blade	Narrow	Black	Black		Silver	
57007-11	57007-11-BX	_	25A at 12V DC	SPDT	On-On-Off	3 Blade	Narrow	Black	Black		Silver	Printed: Off, Lo, High
57300-01	57300-01-BX	-	25A at 12V DC	SPST	On-Off	3 Blade	Narrow	Nickel Plated	White	•	Silver	F
57300-03	57300-03-BX	_	25A at 12V DC	SPST	On-Off	3 Blade	Narrow	Nickel Plated	Black	•	Silver	F
57300-02	57300-02-BX	-	25A at 12V DC	SPST	On-Off	3 Blade	Wide	Nickel Plated	White	•	Silver	F

#### Plastic Body Part Numbers



57000-08



57000-23

	PART NUMBERS	3	RATING	POLE &	ACTION	TERMINALS	ACTUATOR	CONTACTS	NOTES
BULK	BOXED	RETAIL	NATING	THROW	ACTION	TERIVIIIVALS	ACTUATUR	CUNTACTS	NUTES
56000-08	56000-08-BX	-	25A at 12V DC	SPST	On-Off	2 Screw	White	Silver	_
57000-23	57000-23-BX	-	25A at 12V DC	SPST	On-Off	2 Blade	White	Silver	-
57005-11	-	-	25A at 12V DC	DPDT	On-On	6 Blade	White	Silver	_
57013-08	57013-08-BX	-	25A at 12V DC	DPDT	Mom On-Off-Mom On	6 Blade	White	Silver	-

## Dual & Wide Body Rocker Switches





#### 25A Narrow Body Dual Rocker Switches

- Two Single Pole switches in one body
- Universal application switches
- Snap-in mounting
- Silver contacts, brass blade terminals
- Black or white actuators, imprinted in contrasting black or white
- Snaps into panel hole 1.45"x.83" (36.8x21.1mm) and fits panels .040" thru .100" thick (1.0—2.5mm)

2D Prints and additional information: littelfuse.com/RockerSwitches

PART N	UMBERS	RATING	POLE &		LEFT SWITCH	ł		RIGHT SWITCH		TERMINALS	BEZEL	CONTACTS
BULK	BOXED	NATING	THROW	ACTION	ACTUATOR	PRINT	ACTION	ACTUATOR	PRINT	TENIVIIIVALS	WIDTH	CUNTACTS
58506-08	58506-08-BX	25A at 12V DC	SPST	On-Off	Black	On, Off	Mom On-Off	White	On, Off	4 Blade	Narrow	Silver
58506-07	-	25A at 12V DC	SPDT	On-Off-On	Black	Hi, Off, Lo	On-Off-On	Black	Hi, Off, Lo	6 Blade	Narrow	Silver



#### 25A Wide Body Dual Rocker Switches

- Two Single Pole switches in one body
- Universal application switches
- Snap-in mounting
- Silver contacts, copper blade terminals
- Black or white actuators, imprinted in contrasting black or white
- Snaps into panel hole 1.0"x1.125" (25.4x28.6mm) and fits panels .030" thru .250" thick (.76 6.35mm)

F	PART NUMBERS			I	LEFT SWITCH			RIGHT SWITCH			DEZEL
BULK	BOXED	RETAIL CLAMSHELL	RATING	ACTION	ACTUATOR	PRINT	ACTION	ACTUATOR	PRINT	TERMINALS	BEZEL WIDTH
54204-01	54204-01-BX	-	10A at 12V DC	On1-Off-On2	Black Rocker	Hi, Lo	On1-Off-On2	Black Rocker	Hi, Lo	6 Blade	Wide
54403-01	-	-	10A at 12V DC	Black Panel	-	-	On1-Off-On2	Black Rocker	Hi, Lo	3 Blade	Wide



#### **Dependent or Independent Illumination?**

#### Dependent

The actuator is illuminated only when the switch is turned on.

#### Independent:

Illumination is not affected by the actuation of the switch. The illumination can be switched on or off by another switch, such as headlight or interior lighting controls. This is especially useful when locating switches in the dark.

#### What Does SPST or DPST Mean?

The first two letters, SP or DP, refer to single pole or double pole. The second two letters, ST or DT refer to single throw or double throw.

Pole refers to the number of circuits controlled by the switch. SP switches control one circuit and DP switches control two independent circuits (which act like two identical switches that are mechanically linked). Pole is often confused with terminal, which is a common mistake. Terminals are used for wire connections on the back of the unit and are specified separately.

Throw refers to the extreme position of the actuator. ST switches close a circuit at only one position and the other position is off. DT switches close a circuit in the Up position, as well as the down position and can be configured with two positions (On-On) or three positions (On-Off-On).

#### **12V, 24V, 36V Ratings**

Generally, our 12V non-illuminated toggle switches can be used at higher voltages (and lower current ratings). By proportional calculation a 25A 12V can be used at 8.3A at 36V or 12.5A at 24V. This 'de-rating' actually gives a conservative result. 25A at 12V toggles can actually be used at 15A at 24V and 10A at 36V.

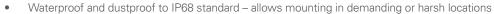
Warning: Switches with pilot lights must be used only at the stated voltage, since the lighting elements function at a specific voltage.











- Bushing, handle and hardware nickel-plated brass
- Standard handle, 0.60" long (15.3mm)
- Standard mounting panel hole 0.468 0.474" diameter (11.9-12.0mm)
- Standard bushing diameter 0.47 (12.0mm) 15/32" thread, 0.32" long (5.8mm)
- Wires: 14AWG (2mm²), 12" long (304.8mm)
- Switch body: 1.24" deep x 0.87" wide x 1.46" high (31.6 x 22.0 x 37.1mm)

2D Prints and additional information: littelfuse.com/55025

	PART NUMBERS	3							
BULK	BOXED	RETAIL CLAMSHELL	RATING	POLE & THROW	ACTUATOR	ACTION	TERMINALS	CONTACTS	SEALING
55025	55025-BX	55025-BP		SPST		On-Off	2 wire		IP68
55025-01	55025-01-BX	55025-01-BP		SPST		Mom On-Off	2 wire		IP68
55025-02	55025-02-BX	55025-02-BP	25A at 12V DC	SPDT	Nickel-plated brass handle	On-Off-On	3 wire	Silver	IP68
55025-03	55025-03-BX	55025-03-BP	15A at 24V DC	SPDT		On-On	3 wire		IP68
55025-04	55025-04-BX	55025-04-BP		SPDT		Mom On-Off-Mom On	3 wire		IP68
55026	_	_		DPST		On-Off	4 wire		IP68



Standard Switch

#### 54100 Series • 25A Standard or Illuminated Toggle Switches

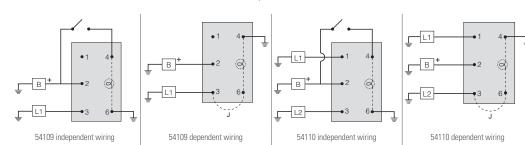
Available in a standard black nylon handle or a lighted clear plastic handle, that is 11/16" (17.5mm) long.

- Mounting stem 15/32"-32 thread, 15/32" (11.9mm) long, fits panels up to 1/8" (31.8mm) thick
- Includes mounting hardware: black metal facenut and nickel-plated hexnut
- Terminals: .250" blade or 6-32 screw

2D Prints and additional information: littelfuse.com/54100



Illuminated Switch



	PART NUMBERS	3	9	DOL 5 0				ILLUM	INATION	COLOR	ALS	CTS	
BULK	BOXED	RETAIL CLAMSHELL	RATING	POLE & THROW	ACTUATOR	ACTION	ILLUMINATION	DOWN	CENTER	UP	TERMINALS	CONTACTS	SEALING
54100	54100-BX	54100-BP		SPST	Black Plastic Paddle	On-Off	-	-	-	-	2 screw		-
54101-01	_	_		SPST	Black Plastic Paddle	Mom On-Off	-	_	-	-	2 blade		_
54109	54109-BX	54109-BP	DC.	SPST	Clear Plastic Paddle	On-Off	Independent or Dependent	White	-	Red	4 screw		O-ring in bushing
54103	_	54103-BP	. at 12V	SPDT	Black Plastic Paddle	On-Off-On	_	-	-	-	3 screw	Silver	_
54104	54104-BX	54104-BP	25A	SPDT	Black Plastic Paddle	Mom On-Off-Mom On	-	-	-	-	3 screw		-
54110	_	-		SPDT	Clear Plastic Paddle	On-Off-On	Independent or Dependent	White	White	Red	4 screw		O-ring in bushing
54107	54107-BX	-		DPDT	Black Plastic Paddle	On-Off-On	-	-	-	-	6 screw		-



#### 25A Heavy Duty Toggle Switches

Standard or long handle. Universal application. Mounting stem is nickel-plated brass 15/32"-32 thread, 15/32" (11.9mm) long, and fits panels up to 9/32" (7.1mm) except where stated otherwise. Phenolic housing, with plated steel cap.

2D Prints and additional information: littelfuse.com/ToggleSwitches







Long handle, 1 1/2" (38.1mm) long.



PVC coated housing with wire leads.

		, (		ı	20119 111		,	1	· · · · · · · · · · · · · · · · · · ·	doing that this	,,,,,,,,,,,,,,,,,,,,,,,,,,,,,,,,,,,,,,,
I	PART NUMBER	S	RATING	POLE &	ACTUATOR	MATERIAL	ACTION	TERMINALS	CONTACTS	DVC COATED	O-RING SEAL
BULK	BOXED	RETAIL	HAIING	THROW	LENGTH	WAILMAL	ACTION	TEMININALS	CONTACTS	TVCCOATED	U-MINU SLAL
5520	5520-BX	5520-BP		SPST	Standard		On-Off	2 screw			•
5582	5582-BX	5582-BP		SPST	Standard		On-Off	2 screw			
5582-10	5582-10-BX	_		SPST	Standard		On-Off	2 wire			•
55014	55014-BX	55014-BP		SPST	Standard		On-Off	2 blade			
55014-05	55014-05-BX	_		SPST	Standard		On-Off	2 blade			•
55023	55023-BX	-		SPST	Standard		On-Off	2 screw			
55055	55055-BX	55055-BP		SPST	Long		On-Off	2 blade			
55020	55020-BX	55020-BP		SPST	Standard		Off-Mom On	2 screw			
55020-04	55020-04-BX	55020-04-BP		SPST	Standard		Off-Mom On	2 wire		•	•
5584	5584-BX	-		SPDT	Standard		On-On	3 screw			
5586	5586-BX	5586-BP		SPDT	Standard		On-Off-On	3 screw			
55015	55015-BX	-		SPDT	Standard		On-On	3 blade			
55016	55016-BX	-		SPDT	Standard		On-Off-On	3 blade			
55036	55036-BX	-	DC,	SPDT	Standard		On-Off-On	3 wire		•	•
55021	55021-BX	55021-BP	25A at 12V DC, 15A at 24V DC	SPDT	Standard	Nickel-Plated	Mom On-Off-Mom On	3 screw	Silver		
55021-07	55021-07-BX	55021-07-BP	\ at	SPDT	Standard	Brass	Mom On-Off-Mom On	3 wire	Silvei	•	•
55033-01	55033-01-BX	_	25/	SPDT	Standard		Mom On-Off-Mom On	3 blade			
55088	55088-BX	55088-BP		SPDT	Standard		On-Off-Mom On	3 screw			
5588	5588-BX	5588-BP		DPST	Standard		On-Off	4 screw			
55017	55017-BX	-		DPST	Standard		On-Off	4 blade			
5590	5590-BX	_		DPDT	Standard		On-On	6 screw			
5592	5592-BX	5592-BP		DPDT	Standard		On-Off-On	6 screw			
55018	55018-BX	_		DPDT	Standard		On-On	6 blade			
55019	55019-BX	55019-BP		DPDT	Standard		On-Off-On	6 blade			
55054	55054-BX	55054-BP		DPDT	Standard		Mom On-Off-Mom On	6 screw			
55054-04	55054-04-BX	-		DPDT	Long		Mom On-Off-Mom On	6 screw			
55065-02	55065-02-BX	_		DPDT	Long		Mom On-Off-Mom On	6 blade			
55065-03	55065-03-BX	-		DPDT	Standard		Mom On-Off-Mom On	6 blade			
55046	55046-BX	_		DPDT	Standard		Mom On-Off-Mom On	4 blade			
55046-04	55046-04-BX	-		DPDT	Long		Mom On-Off-Mom On	4 blade			



5507 - Ball Handle



5558 - Standard Handle

#### 10A Light Duty Toggle Switches

- Standard handle: 11/16" (17.46mm) long Ball handle: 3/8" (9.52mm) long
- Mounting stem has 15/32"-32 thread, 15/32" (11.9mm) long, and fits panels up to 9/32" (7.2mm) thick

P	ART NUMBER	IS	RATING	POLE &	А	CTUATOR	ACTION	TERMINALS	CONTACTS
BULK	BOXED	RETAIL	NATING	THROW	TYPE	MATERIAL	ACTION	TENIVIIIVALS	CUNTACTS
5507	5507-BX	_	10A at 12V DC	SPST	Ball	Nickel-Plated Brass	Off-On	2 screw	Silver
5558	5558-BX	5558-BP	10A at 12V DC	SPST	Standard	Nickel-Plated Brass	Off-On	2 screw	Silver
5568	5568-BX	_	10A at 12V DC	SPST	Ball	Nickel-Plated Brass	Off-On	2x 6" wire leads	Silver
5570	5570-BX	-	10A at 12V DC	SPST	Standard	Nickel-Plated Brass	Off-On	2x 6" wire leads	Silver
55013	55013-BX	_	10A at 12V DC	SPST	Standard	Nickel-Plated Brass	Off-On	2 blade	Silver
M-484	M-484-BX	M-484-BP	10A at 12V DC	SPST	Standard	Chrome-Plated Brass	Off-On	2 screw	Silver
M-493	M-493-BX	M-493-BP	10A at 12V DC	SPST	Ball	Chrome-Plated Brass	Off-On	2 screw	Silver
M-584	M-584-BX	M-584-BP	10A at 12V DC	SPST	Standard	Chrome-Plated Brass	Off-On	2x 6" wire leads	Silver





#### 551800 Series • 30A Extra Heavy Duty Toggle Switches

Universal application. Diecast housing. For stem- or bracket-mounting. 15/32"-32 thread mounting stem, with keyway.

- Brackets: .170" (4.3mm) diameter holes, 1.72" (43.7mm) on centers
- Fits panels up to 3/16" (4.8mm) thick
- Chrome plated brass handle, 1 1/16" long (27.0mm)

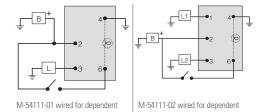
2D Prints and additional information: littelfuse.com/ToggleSwitches

F	PART NUMBER	S	RATING	POLE & THROW	ACTION	ACTUATOR	TERMINALS	CONTACTS
BULK	BOXED	RETAIL	NATING	FULE & THRUVV	ACTION	ACTUATOR	TENIVIIVALS	CONTACTS
551001	551001-BX	-		SPST	Mom On-Off		2 blade	
551800	551800-BX	_		SPST	On-Off		2 screw	
551802	551802-BX	-	20A at 6-12V DC	SPDT	On-Off-On		3 screw	
551805	-	_		SPDT	On-Off		4 screw	
551806	551806-BX	-		DPDT	On-Off-On		6 screw	
551840	551840-BX	551840-BP		SPST	On-Off		2 screw	
551841	551841-BX	-		SPST	Mom On-Off		2 screw	
551842	551842-BX	_		SPDT	On-Off-On	Chrome-plated brass handle	3 screw	Silver
551843	551843-BX	-		SPDT	On-Off-Mom On	2. doc manare	3 screw	
551844	551844-BX	_	30A at 6-12V DC	SPDT	Mom On-Off-Mom On		3 screw	
551845	551845-BX	-	15A at 24-36V DC	DPST	On-Off		4 screw	
551846	551846-BX	_		DPDT	On-Off-On		6 screw	
551849	551849-BX	-		SP3C	On-On-Off		4 screw	
551850	_	_		SPDT	On-On		3 screw	
551862	551862-BX	-		DP2C	Mom On-Run-Off		4 screw	



#### M-54111 Series • 25A Lighted Tip Toggles

Tip of handle is illuminated Red in the On position, illuminated Clear in the Off position.



	PART NUMBERS	3						ILLUMINAT	ION COLOR		
BULK	BOXED	RETAIL CLAMSHELL	RATING	POLE & THROW	ACTION	ACTUATOR	ILLUMINATION	ON	OFF	TERMINALS	CONTACTS
M-54111-01	M-54111-01-BX	M-54111-01-BP	25A at 12V DC	SPST	On-Off	Black plastic handle w/ illuminated tip	Independent or Dependent	Red	White	4 blade	Silver
M-54111-02	M-54111-02-BX	M-54111-02-BP	25A at 12V DC	SPDT	On-Off-On	Black plastic handle w/ illuminated tip	Independent or Dependent	Red	White	5 blade	Silver





#### 59024 Series • 25A Long Handle "Duck Bill" Toggle Switches

- 15/32"-32 thread mounting stem
- Fits panels up to 1/4" (6.4mm) thick
- Includes mounting hardware: black knurled facenut, hexnut
- Keyway is in the down position. 1" (25.4mm) handle, black plastic, matte finish
- Terminals: .250" blade or 8-32 screw

2D Prints and additional information: littelfuse.com/ToggleSwitches

	PART NUMBERS	3							
BULK	BOXED	RETAIL CLAMSHELL	RATING	POLE & THROW	ACTION	ACTUATOR	TERMINALS	CONTACTS	SEALING
59024-100	59024-100-BX	-		SPST	On-Off		2 blade		_
59024-102	-	-		SPST	Mom On-Off		2 blade		-
59024-104	-	_		SPDT	On-On		3 blade		_
59024-106	59024-106-BX	-		SPDT	On-Off-On		3 blade		-
59024-108	59024-108-BX	_	25A at 12V DC	SPDT	Mom On-Off-Mom On	Black Plastic	3 blade	Silver	_
59024-110	59024-110-BX	-	23A dt 12V DC	DPST	On-Off	Duck Bill Paddle	4 blade	Silvei	-
59024-116	59024-116-BX	_		DPDT	On-On		6 blade		_
59024-118	59024-118-BX	-		DPDT	On-Off-On		6 blade		-
59024-200	59024-200-BX	_		SPST	On-Off		2 screw		-
59024-218	-	-		DPDT	On-Off-On		6 screw		-



#### 59024-00 Series • Freightliner Replacement "Duck Bill" Toggle Switches

Black phenolic switch housing with metal cap. Terminals are arranged to match OEM wiring connectors with or without brackets.

- Fits panels to .093" (2.4mm) with spacer provided, or to .25" (6.4mm) without spacer
- 15/32"-32 thread mounting stem
- Includes mounting hardware: black metal facenut. Keyway is in the down position
- Black plastic 1" (25.4mm) handle, matte finish
- Dual contacts for extra durability

	PART NUMBERS									
BULK	BOXED	RETAIL CLAMSHELL	RATING	POLE & THROW	ACTION	ACTUATOR	TERMINALS	CONTACTS	DUAL CONTACTS	MOUNTING BRACKET
59024-33	59024-33-BX	-		SPST	On-Off		2 blade		•	•
59024-35	59024-35-BX	_		DPST	On-Off		4 blade			•
59024-36	59024-36-BX	-		DPDT	On-Off-On		6 blade			•
59024-38	59024-38-BX	-		DPDT	Mom On-On-Mom On		6 blade			•
59024-12	59024-12-BX	-	25A at 12V DC	SPST	On-Off	Black Plastic Duck Bill Paddle	2 blade	Silver	•	
59024-13	_	-		SPDT	On-Off-On	Duon Din 1 dualo	3 blade		•	
59024-14	59024-14-BX	-		DPST	On-Off		4 blade			
59024-15	59024-15-BX	_		DPDT	On-Off-On		6 blade			
59024-16	-	_		DPST	On-Mom Off		4 blade			

## Toggle Switches & Accessories

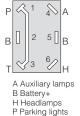


#### Specialized Application Toggle Switches

- Specialized toggle switches have specific functions and applications. See the "APPLICATION NOTES" column below for details
- 15/32"-32 thread mounting stem, .46" (11.9mm) long, mounts in panels up to 9/32" (7.1mm) thick
- Nickel-plated brass handle: standard .687" (17.5mm) or long 1.5" (38.1mm)

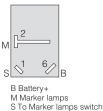
2D Prints and additional information: littelfuse.com/ToggleSwitches





T Tail lights









55064

55071

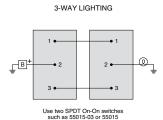
55015-03

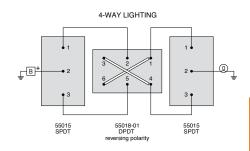
59071

PART N	UMBERS		POLE &		ACTION		ACT	UATOR			
BULK	BOXED	RATING	THROW	UP	CENTER	DOWN	HANDLE LENGTH	MATERIAL	TERMINALS	CONTACTS	APPLICATION NOTES
55064	55064-BX	25A at 12V DC	DPDT 4-circuit	Park, Tail & Headlamps	Off	Park, Tail & Auxil- iary Lamps	Long	Nickel-Plated Brass	6 blade	Silver	4-Circuit Headlamp Switch
55071	-	25A at 12V DC	DP 2-circuit	Mom On B, 1&2 (Day Signaling)	On 1&2	Mom Off (Night Signaling)	Standard	Nickel-Plated Brass	3 blade	Silver	2-Circuit Marker Lamp Switch
55015-03	55015-03-BX	25A at 12V DC	SPDT	On	-	On	Standard	Nickel-Plated Brass	3 blade	Silver	3-way Lighting Switch See Diagrams Below
59071	59071-BX	25A at 12V DC	DP	Mom On 1. 4&5	On 4&5	Off	Standard	White Plastic	3 blade	Silver	Ignition/Start

#### 3- and 4-way Lighting

3-waylighting permits a light (or a set of lights) to be controlled from two switches usually mounted in different locations. Similarly, 4-way lighting enables control from three switch locations.





#### Toggle Accessories















81264-01

82468

82468 (closed)

3340 13

	PART NUMBERS	;	DESCRIPTION
BULK	BOXED	RETAIL	DESCRIPTION
82468	82468-BX	-	Flip Cover Switch Guard
5543	5543-BX	_	5558 switch mounted in 5543-15 Recessed Faceplate Switch Guard
5543-15	5543-15-BX	-	Recessed Faceplate Switch Guard
81255	81255-BX	81255-BP	Half-Boot Seal
81264	81264-BX	81264-BP	Grey Boot Seal (other colors available, please contact Littelfuse)
81264-01	81264-01-BX	81264-01-BP	Black Boot Seal (other colors available, please contact Littelfuse)
81264-05	81264-05-BX	-	Red Boot Seal (other colors available, please contact Littelfuse)

## Switch Diagrams

#### Switch Reference Guide - SPST, SPDT, DPST, DPDT

SP and DP refer to single pole and double pole, ST and DT refer to single throw and Double throw.

**SP:** Single Pole, one circuit controlled by the switch.

DP: Double Pole, two independent circuits controlled by the switch which are mechanically linked.


Note: "Pole" should not be confused with "Terminal". The DPST switch, for example has four terminals however it is a Double Pole (DP) and not a four pole (4P) switch.

ST: Single Throw, closes a circuit at only one position and with one throw.

**DT:** Double Throw, closes a circuit in the up or down position (On-On). A Double Throw switch can also have a center position such as On-Off-On.

The following switch diagrams illustrate the most common types of toggle and rocker switch.

#### SPST On-Off



#### SPDT On-On

Only one of the loads can be energized at a time.




#### SPDT On-Off-On

Only one of the loads can be energized at a time.




#### **DPST On-Off**

Both load terminals can be energized at the same time. They are independent of each other and could be of different voltages.




#### **DPDT On-On**

Functions like two separate SPDT switches operated by the same actuator. Only two loads can be On at a time.



#### **DPDT On-Off-On**

Functions like two separate SPDT switches operated by the same actuator. Only two loads can be On at a time.

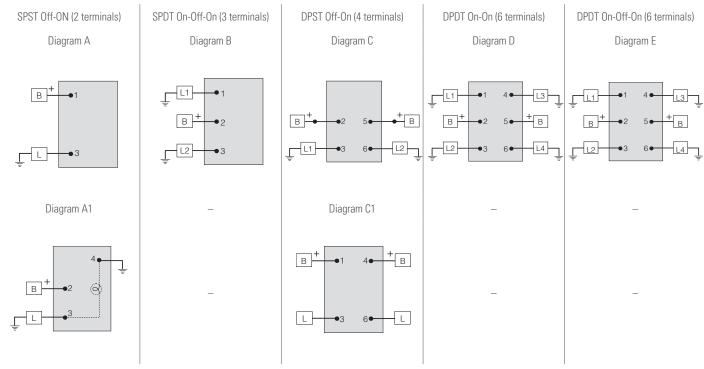


## Switch Diagrams

#### Single-Pole (SP) & Double-Pole (DP) Switch Wiring Diagrams

Diagrams represent both momentary contact or maintained contact switches.

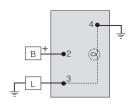
#### **Switches without Pilot Lights**



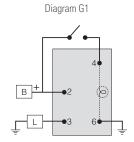
#### **Switches with One Pilot Light**

SPST Off-ON – Dependent Illumination (Three terminals)

Diagram F

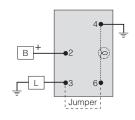


SPST Off-On - Independent Illumination (Four terminals)



SPST Off-On – Independent converted to Dependent (4 terminals) Connect jumper wire from T3 to T6 and connect T4 to ground

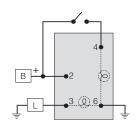
Diagram G2



#### **Switches with Two Pilot Lights**

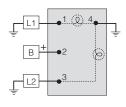
SPST Off-On with Dependent & Independent Lights (Four terminals)

Diagram H



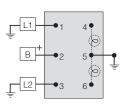
SPDT On-Off-On or On-On with Dependent & Independent Lights (Four terminals)


Diagram J



SPDT On-Off-On or On-On with 2 Independent Lights (Four terminals)

Diagram K





# Momentary Switches

Momentary switches operate by pushing a button either by thumb or by the closing of a door and will remain in their switched state as long as they are being actuated. Momentary Switches are either "normally Off, spring return to Off" or "normally On, spring return to On".

#### **What Does Momentary Mean?**

A momentary switch, also known as a "mom", is spring-loaded. When pressed the actuator moves, remove your finger and it returns to its original position. Opposite of a momentary switch is a maintained contact switch. When the actuator is pressed it stays in the position until it is pressed in the other direction.

#### **More Momentary Switches in Other Sections**

Find more momentary switches (moms) in the following catalog sections.

- Ignition Switches
- Rocker Switches
- Toggle Switches
- Push-Pull Switches
- Rotary Switches
- Foot Operated Switches





## Momentary Push-Button Switches



#### 35A • Heavy Duty Cylindrical Housing Push-Button Switches

For applications to 36V DC. On with button depressed, spring return to Off.

Additional information: littelfuse.com/Push-Button-Switches













	PART NUMBE	RS				17	ACTUA	TOR	S	S		
BULK	BOXED	RETAIL CLAMSHELL	RATING	POLE & THROW	ACTION	NORMAL POSITION	DETAIL	CAP	TERMINALS	CONTACTS	MOUNTING STEM	NOTES
9095	9095-BX	-	35A at 12V DC 20A at 24V DC	SPST	Off-On	Normally Off	Chrome Plated Button	-	2 Screw	Silver	5/8"-32 thread 21/32" long	-
9245	9245-BX	9245-BP	35A at 12V DC 20A at 24V DC	SPST	Off-On	Normally Off	Black Plastic Button	Snap-On Black Rubber	2 Screw	Silver	5/8"-32 thread 21/32" long	O-ring Seal
90036-02	90036-02-BX	-	35A at 12V DC 20A at 24V DC	SPST	Off-On	Normally Off	Chrome Plated Button	-	2 Blade	Silver	5/8"-32 thread 21/32" long	Fits Delphi (Packard) 2-way Connector 2973407
9155	-	-	35A at 12V DC 20A at 24V DC	SPST	Off-On	Normally Off	Chrome Plated Large 5/16"Ø Button	-	2 Screw	Silver	5/8"-32 thread 21/32" long	-
9231	9231-BX	-	35A at 12V DC 20A at 24V DC	SPST	Off-On	Normally Off	Recessed Chrome Plated Button	-	2 Screw	Silver	5/8"-32 thread 21/32" long	Protected Button with Recessed Design
90030	90030-BX	90030-BP	35A at 12V DC 20A at 24V DC	SPST	Off-On	Normally Off	Black Plastic Button	Screw-On Black Rubber	2 Screw	Silver	5/8"-32 thread 21/32" long	-
90030-01	90030-01-BX	-	35A at 12V DC 20A at 24V DC	SPST	Off-On	Normally Off	Black Plastic Button	Screw-On Brown Oil-Resistant Rubber	2 Screw	Silver	5/8"-32 thread 21/32" long	-
90030-04	90030-04-BX	-	35A at 12V DC 20A at 24V DC	SPST	Off-On	Normally Off	Black Plastic Button	Screw-On Red Rubber	2 Screw	Silver	5/8"-32 thread 21/32" long	-

#### 10A • Heavy Duty Rectangular Housing Push-Button Switches

For applications up to 36V DC. On with button depressed, spring return to Off.

Additional information: littelfuse.com/Push-Button-Switches













	PART NUMBI	ERS		ø≥	Z	ON ON	ACTUATO	OR		MOUNTING	
BULK	BOXED	RETAIL CLAMSHELL	RATING	POLE & THROW	ACTION	NORMAL POSITION	DETAIL	CAP	TERMINALS	MOUNTING STEM	NOTES
9044	9044-BX	_	10A at 12V DC	SPST	Off-On	Off	Chrome Plated Button	_	2 Screw	5/8"-32 thread 1.06" long	Gasket Seal
9023	9023-BX	-	15A Resistive, 10A Inductive at 12V DC 8A Resistive, 5A Inductive at 24V DC	SPST	Off-On	Off	Chrome Plated Button	-	2 Screw	5/8"-32 thread .87" long	-
9238	9238-BX	-	15A Resistive, 10A Inductive at 12V DC 8A Resistive, 5A Inductive at 24V DC	SPST	Off-On	Off	Chrome Plated Button	_	2 Blade	5/8"-32 thread .87" long	_
9115	9115-BX	-	10A at 12V DC	SPST	On-Off	On	Chrome Plated Button	-	2 Screw	5/8"-32 thread 7/8" long	-
9211	9211-BX	-	10A at 12V DC	DPST	On-Off	On	White Plastic .33"Ø Button	_	4 Blade	7/16"-20 thread	Commonly used in school bus stepwell and door control
9109	9109-BX	-	10A at 12V DC	SPST	Off-On	Off	Shaft has 3/32" hole for cable or lever attachment	-	2 Screw	½"-20 thread 5/8" long	Pull On, Spring Return to Off
9212	9212-BX	-	10A at 12V DC	SPST	On-Off	On	½" Plunger	Nylon Cap	2 Blade	7/16"-20 thread ½" long	Brass Contacts
9165	9165-BX	_	10A at 12V DC	DPST	Off-On	Off	Chrome Plated	-	3 Screw	5/8"-32 thread	2 steel hexnuts and faceout on stem

## Momentary Push-Button Switches



#### 35-10A • Heavy Duty Marine-Grade Push-Button Switches

For applications to 36V DC. On with button depressed, spring return to Off.

Additional information: littelfuse.com/Push-Button-Switches





M-626





M-490

ı	PART NUMBERS	3		N N N N N N N N N N N N N N N N N N N							
BULK	BOXED	RETAIL CLAMSHELL	RATING	POLE	ACTION	NORMAL POSITION	ACTUATOR	TERMINALS	MOUNTING STEM	FITS PANELS	NOTES
M-490	M-490-BX	M-490-BP	35A at 12V DC 20A at 24V DC	SPST	Off-On	Off	Chrome Plated Button	2 screw	5/8"-32 thread 1-3/8" long	1" (25.4mm) thick	-
M-626	M-626-BX	M-626-BP	10A at 36V DC	SPST	Off-On	Off	Black Rubber Cap (407-03)	2 screw	5/8"-32 thread 1-3/8" long	1" (25.4mm) thick	Same as M-490, but with snap-on cap
M-485	M-485-BX	M-485-BP	10A at 12V DC	SPST	Off-On	Off	Chrome Plated Button	2 Screw	5/8"-32 thread 1.0" long	¾" (19.1mm) thick	Gasket Seal
M-492	M-492-BX	M-492-BP	10A at 12V DG	SPST	Off-On	Off	Chrome Plated Button	2 Screw	5/8"-32 thread 1.0" long	1" (25.4mm) thick	-



#### 10A • PVC-Coated Heavy Duty Rectangular Housing Push-Button Switches

For applications to 36V DC. On with button depressed, spring return to Off.

- · Corrosion-resistant brass case
- PVC-Coated body sealed against moisture and dirt, with black rubber snap-on cap (407-03)
- Fits panels up to 1/2" (12.7mm) thick

Additional information: littelfuse.com/Push-Button-Switches

Р	PART NUMBER	S					ACTU	IATOR			
BULK	BOXED	RETAIL CLAMSHELL	RATING	POLE & THROW	ACTION	NORMAL POSITION	DETAIL	CAP	TERMINALS	MOUNTING STEM	PVC-COATED
M-608	M-608-BX	M-608-BP	10A at 12V DC	SPST	Off-On	Off	Brass Button	Rubber	2 wire leads	5/8"-32 thread 15/16" long	•

#### 20A • Heavy Duty Rectangular Housing Push-Button Switches for Mechanical Activation

10A at 24V DC, 20A at 12V DC. On with button depressed, spring return to Off.

- · Steel button protrudes through the cap. Black rubber cap snaps into a special groove on the nut, which is deep-threaded and gives a positive seal
- Steel button feature is ideal for mechanical actuation

Additional information: littelfuse.com/Push-Button-Switches







90043-07

	PART NUMBE	RS		DOLE 9		NIODNAAL	ACT	UATOR		MOUNTING	CACKET	
BULK	BOXED	RETAIL CLAMSHELL	RATING	POLE & THROW	ACTION	NORMAL POSITION	DETAIL	CAP	TERMINALS	MOUNTING STEM	GASKET SEAL	NOTES
90043	90043-BX	-	20A at 12V DC 10A at 24V DC	SPST	Off-On	Off	Steel Plunger	Snap-On Black Rubber	2 Blade	5/8"-32 thread .625" long	•	Fits Delphi (Packard) 2-Pole Connector 2977647
90043-07	90043-07-BX	-	20A at 12V DC 10A at 24V DC	SPST	Off-On	Off	Steel Plunger	Snap-On Black Rubber	2x 7" wire leads	5/8"-32 thread .625" long	•	PVC-Coated

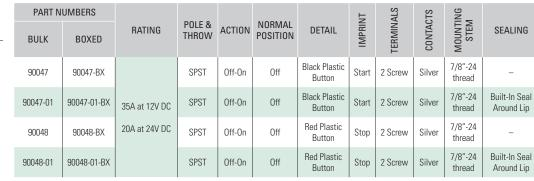
## Momentary Push-Button Switches



#### **Engine Start / Engine Stop Buttons**



- Two screw terminals with lockwashers
- Mounting stem 7.8"-24 thread, keyed to prevent turning, fits panels .04" .10" thick (1.0 2.5mm)
- Impact-resistant molded plastic button with white imprint, repels oil, water and other liquids
- 2 7/32"L x 1 1/8"D (50.8 x 28.6 x 3.18mm)





90047



90048





96101

#### Horn Push Buttons

Surface and clamp mount push-button horn switches. Clamp mount allows attachment on a steering column up to 1-1/2" (38.1mm) diameter.

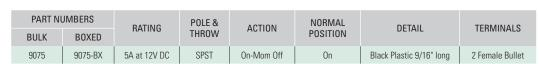
	PART NUMBERS	3	RATING	TYPE	SIZE	DETAIL	TERMINALS
BULK	BOXED	RETAIL	NATING	IIFE	SIZE	DETAIL	TENIVIIIVALS
96100	-	_	5A at 12V DC	Clamp Mount		Black Plastic	2 Screw
96101	96101-BX	-	5A at 12V DC	Surface Mount	13/16"Ø	Black Plastic	2 Screw

#### 5A • Compact Design Buttons

• Moisture-resistant molded plastic case

Threaded and Push Button Caps

- Snaps into .80 .85" (20.3 21.6mm) diameter hole. Fits panels .03 .07" thick (.76 1.8mm)
- Two female bullet terminals, plastic plunger 9/16" (14.3mm) long
- Replaces: Delco 1972534, Ford B0A, B9a, B9MF, C3AZ, C5AZ, C607, FEW, OA-13713-A, Jeep 805699, Motorcraft SW-265, 395, Peterbilt 16-03030



• Threaded rubber cap is permanently fastened to the integral mounting nut by a rolled brass bezel Snap-on rubber caps feature ribs on the inside of the rubber cap engage with the switch facenut



9075

83280



83280-02



407-01





407-03

	PART NUMBER	RS	TYPE	COLOR	IMPRINT	NOTES
BULK	BOXED	RETAIL	ITPE	CULUN	IIVIPAIIVI	NOTES
83280	83280-BX	-	Screw-On - 5/8"-32 threads	Grey	PUSH	-
83280-02	83280-02-BX	_	Screw-On - 5/8"-32 threads	Red	PUSH	_
83280-03	83280-03-BX	83280-03-BP	Screw-On - 5/8"-32 threads	Black	PUSH	-
83280-05	83280-05-BX	_	Screw-On - 5/8"-32 threads	Brown	PUSH	Molded from Hydrin which is more resistant to fuel and oils
407-01	-	-	Snap-On	Grey	PUSH	Snaps on to 83261 face nut
407-02	-	-	Snap-On	Red	PUSH	Snaps on to 83261 face nut
407-03	407-03-BX	407-03-BP	Snap-On	Black	PUSH	Snaps on to 83261 face nut

## Momentary Door Switches



#### 10-5A • SPST • Normally On • Door Momentary Switches

Additional information: littelfuse.com/Door-Switches







9003

PART I	NUMBERS	RATING	POLE &	POSITIONS	A CTION	NORMAL	ACTU	ATOR	TERMINALS	CASE	CONTACTS	MOUNTING
BULK	BOXED	NATING	THROW	FUSITIONS	ACTION	POSITION	DETAIL	LENGTH	TENIVIINALS	CASE	CUNTACTS	WOONTING
9055	9055-BX	10A at 12V DC					Shaft	1/2"				7/16"-20 thread, 7/16"long Two Flats for Double-D Mounting
9264	9264-BX	10A at 12V DC	SPST	2	On-Mom Off	On	Button	1/2"	2 Screw	Plated	Silver	7/16"-20 thread, 7/16"long Two Flats for Double-D Mounting
9264-02	9264-02-BX	10A at 12V DC		2	OII-IVIOIII OII	OII	Button	1/2"	2 Screw	Steel	Silvei	7/16"-20 thread, 7/8"long Two Flats for Double-D Mounting
9003	9003-BX	5A at 12V DC					Rounded	3/32"				1/2"-20 thread 1/14" long

#### 10A • DPST • Door Momentary Switches





91801

• Energizes two circuit simultaneously.

• Popular for use in school bus stepwell and door control.

Additional information: littelfuse.com/Door-Switches

9118/9180

PART I	NUMBERS	RATING	POLE &	POSITIONS	ACTION	NORMAL	ACTU	ATOR	TERMINALS	CASE	CONTACTS	MOUNTING
BULK	BOXED	NATING	THROW	PUSITIONS	ACTION	POSITION	DETAIL	LENGTH	TENIVIIIVALS	CASE	CUNTACTS	MOONTING
9118	9118-BX	10A at 12V DC	DPST	2	On-Mom Off	On	Button	19/64"	4 Screw			
91801	91801-BX	10A at 12V DC	DPST	2	On-Mom Off	On	Button	19/64"	4 Blade	Plated Steel	Silver	7/16"-20 thread, 7/16" long Two Flats for Double-D Mounting
9180	9180-BX	10A at 12V DC	DPST	2	Off-Mom On	Off	Button	15/32"	4 Screw			

#### 10A • Specialized Door Momentary Switches







91800

- Designed for 8 light warning systems in school buses.
- 91811: Two circuits, progressive plunger travel alternates the circuits.
- 91800: Pull out feature permits circuit to be shut off manually when the door must remain open but flashing lights operation is not required.

Additional information: littelfuse.com/Door-Switches



PART I	NUMBERS	RATING	POLE &	DOCITIONS	ACTION	NORMAL	ACTU	ATOR	TERMINALS	CASE	CONTACTS	MOUNTING
BULK	BOXED	NATING	THROW	POSITIONS	ACTION	POSITION	DETAIL	LENGTH	TENIVIINALS	CASE	CUNTACTS	MOONTING
91811	91811-BX	10A at 12V DC	SPDT	3	On-Mom Off-Mom On	On	Shaft	23/64"	4 Screw	Plated Steel	Silver	7/16"-28 Thread, 3/4" long One Flat for D Mounting
91800	91800-BX	10A at 12V DC	SPST	3	Mom Off- On-Pull Off	On	Button	7/32" On 3/4" Off	2 Screw	Plated Steel	Silver	7/16"-20 thread, 7/16" long Two Flats for Double-D Mounting

## Momentary Door Switches





#### Additional information: littelfuse.com/Door-Switches

5A • Door Momentary Switches with Faceplate

	PART NU	JMBERS	9	ROW	z	AL ON	ACT	TUAT(	OR	IALS		STS	
	BULK	BOXED	RATING	POLE & THROW	ACTION	NORMAL POSITION	DETAIL	LENGTH	DIA.	TERMINALS	CASE	CONTACTS	MOUNTING
	9001	9001-BX			JH0	n				2 Screw			Two 9/64"Ø Mounting Holes 1-3/8" on Center
_	9270	9270-BX	) D		On-Mom 0	Normally On				2 Blade	_		Two 9/64"Ø Mounting Holes 1-3/8" on Center
	9087	9087-BX	at 12V	SPST	ō	N	Rounded	7/16"	45/64"	2 Screw	Plated Steel	Silver	Four 3/16"Ø Mounting Holes 1-3/8" and 2-1/16" on Center
	9002	9002-BX	5A		lom On	Normally Off	<u> </u>			2 Screw	P		Two 9/64"Ø Mounting Holes 1-3/8" on Center
	9269	9269-BX			Off-Mom	Norma				2 Blade			Two 9/64"Ø Mounting Holes 1-1/2" on Center



9270 / 9269

#### 5A • Sealed Door Momentary Switches with Faceplate

• Sealed Plunger and wire leads.

Additional information: littelfuse.com/Door-Switches






9270-01

#### 5A • Normally Grounded Single Circuit Door Momentary Switches

Additional information: littelfuse.com/Door-Switches





91812

#### 5A • Normally Grounded Self Tapping Door Momentary Switches

Additional information: littelfuse.com/Door-Switches

E & OW ION ION ION

**PART NUMBERS** 





91823

The last	- 9

		Z		0	$\geq$				È		DED! 4.050
BULK	BOXED	RATII	POLE	АСТІОІ	NORM/ POSITIC	DETAIL	LENGTH	PRESSURE	TERMIN	MOUNTING	REPLACES
9251	9251-BX	2V DC	SPST	om Off	Normally Grounded	Button	7/16"	35 oz	1 Female Bullet	5/16"-18 self-tapping thread, 1/2" long	Chrysler: 1571542, 1594751, 1688514, 1838957 GMC: 4882978, 6276718 Motorcraft: SW-690
91823	91823-BX	5A at 1	DPST	On-Mom	Normally	Button	3/16", self adjusting to 1/4"	7 lbs	2 Blade	3/8"-24 thread, 7/32" long	AMC: "3631896, 3662814 Chrysler: 2497590, 2889084 GMC: 9852254, 20603498 Motorcraft: SWG-1115

**ACTUATOR** 

NALS



# Push-Pull, Rotary & Foot Switches



## What is the Difference Between Push-Pull, Rotary & Foot Switches?

Push-Pull switches operate by pushing or pulling the actuator depending on the configuration of the switch.

Rotary switches are activated by a manual rotation of the actuator into two or three positions.

Foot switches are mounted on or through the floorboard for hands free operation of the application

#### What is Dynamic Parking in Wiper Switches?

Windshield wiper switch engineers call the feature 'dynamic parking' when the windshield wiper switch actively returns the wiper to home position, rather than waiting until the cycle reaches home.



## Push-Pull Switches



#### One and Two Circuit Push-Pull Switches















PA	RT NUMBE	RS			TRY		NODMAN					MOU	NTING STEM	
BULK	BOXED	RETAIL	VOLTAGE	RATING	CIRCUITRY	TYPE	NORMAL POSITION	ACTUATOR KNOB	TERMINALS	CONTACTS	HOUSING	MATERIAL	SIZE	NOTES
5007	5007-BX	-	6-36V DC	10A at 12V DC	SPST	Off-On	Off	Tan Plastic (10-32 metal thread)	2 screw	Copper	Plated Steel	Aluminum	3/8"-32 thread 5/8" long	
5011	5011-BX	-	6-36V DC	10A at 12V DC	SPST	Off-On	Off	Chrome	2 screw	Copper	Plated Steel	Steel	½"-20 thread 5/8" long	
50070	50070-BX	-	6-36V DC	10A at 12V DC	SPST	Off-On	Off	Chrome	2 blade	Silver	Plated Steel	Steel	½"-20 thread 5/8" long	
50001	50001-BX	-	6-36V DC	10A at 12V DC	SPST	Off-On	Off	Black Plastic (10-32 metal thread)	2 screw	Silver	Plated Steel	Brass	½"-20 thread 5/8" long	
50002	50002-BX	-	6-36V DC	20A at 12V DC	SPST	Off-On	Off	Integral Chrome Brass	2 screw	Silver	Plated Steel	Brass	½"-20 thread 5/8" long	
50066	50066-BX	-	6-36V DC	20A at 12V DC	SPST	Off-On	Off	Black Plastic (10-32 metal thread)	2 screw	Silver	Plated Steel	Brass	½"-20 thread 5/8" long	O-Ring stem seal & Gasket Sealed Terminal Insulator
50046	50046-BX	-	6-36V DC	10A at 12V DC	SPST	On-Off	On	Black Plastic (10-32 metal thread)	2 screw	Copper	Plated Steel	Aluminum	3/8"-32 thread 5/8" long	
5050	-	-	6-36V DC	20A	DPST	On-Off	Off	Black Plastic "Lights" (10-32 metal thread)	2 screw & 1 stud	Silver	Plated Steel	Steel	½"-20 thread 5/8" long	Includes 30A Circuit Breaker
5066	5066-BX	_	6-36V DC	10A at 12V DC	SPDT	Off-On1-On2	-	Integral Chrome	3 screw	Copper	Plated Steel	Steel	½"-20 thread 5/8" long	Energize two circuits from a common feed
50082	50082-BX	-	6-36V DC	8A at 12V DC	SPDT	Off-On1-On2	-	Integral Chrome	3 blade	Copper	Plated Steel	Steel	½"-20 thread 5/8" long	Energize two circuits from a common feed

#### Marine Grade • One, Two & Three Circuit Push-Pull Switches

















P.A	PART NUMBERS	RS			TRY		NODMAN	A CTILATOR				CACKET	MOUN	NTING STEM
BULK	BOXED	RETAIL	VOLTAGE	RATING	CIRCUITRY	TYPE	NORMAL POSITION	ACTUATOR KNOB	TERMINALS	CONTACTS	HOUSING	GASKET SEALED	MATERIAL	SIZE
M-482	M-482-BX	M-482-BP	6-36V DC	10A at 12V DC	SPST	Off-On	Off	Chrome Brass	2 screw	-	Brass	•	Brass	3/8"-32 1 ¼" long
M-606	M-606-BX	M-606-BP	6-36V DC	10A at 12V DC	SPST	Off-On	Off	Chrome Brass (10-32 thread)	2 copper 12" wires	-	Brass - PVC Coated		Brass	3/8"-32 1 ¼" long
M-628	M-628-BX	M-628-BP	6-36V DC	10A at 12V DC	SPST	Off-On	Off	Chrome Brass (10-32 thread)	2 screw	-	Brass		Brass	3/8"-32 1 ¼" long
M-530	M-530-BX	-	6-36V DC	10A at 12V DC	SPST	On-Off	On	Chrome Brass	2 screw	-	Brass	•	Brass	3/8"-32 1 ¼" long
M-527	-	M-527-BP	6-36V DC	10A at 12V DC	SPST	On-Off	Off	Chrome Brass	3 screw	-	Brass		Brass	3/8"-32 1 ¼" long
M-531	M-531-BX	M-531-BP	6-36V DC	10A at 12V DC	SPST	On-On-Off	Off	Chrome Brass (10-32 thread)	3 screw	-	Brass		Brass	3/8"-32 1 ¼" long
M-630	M-630-BX	-	6-36V DC	10A at 12V DC	SPDT	On-On	Off	Chrome Brass	3 screw	-	Brass		Brass	3/8"-32 1 ¼" long
M-532	M-532	M-532-BP	6-36V DC	10A at 12V DC	SPDT	Off-On1-On2	Off	Chrome Brass (10-32 thread)	4 screw	-	Brass		Brass	3/8"-32 1 ¼" long
M-476	M-476-BX	M-476-BX	6-36V DC	10A at 12V DC	SPDT	Off-On1- On1&2	Off	Chrome Brass	3 screw	-	Brass		Brass	3/8"-32 1 ¼" long


## Push-Pull Switches



#### Push-Pull Headlamp Switches

- Three knob pull positions: In Mid Out
- In = Headlamps Off
- Mid = Parking Lights and Tail Lights On
- Out = Headlights and Tail Lights On

Additional information: littelfuse.com/PushPullSwitches

















7124

72100

7157

7127

71092-02

7112

PART N	IUMBERS	DATING DED	SNC		ACTU	ATOR				MOUNTING	
BULK	BOXED	RATING PER CIRCUIT	POSITIONS	TYPE	KNOB	IMPRINT	TERMINALS	CONTACTS	HOUSING	MOUNTING STEM	NOTES
7124	7124-BX	15A at 12V DC		In-Mid-Out	Black Plastic	Lights	4 screw	Copper	Plated Steel	7/16"-28	-
72100	72100-BX	20A at 12V DC		In-Mid-Out	Black Plastic	Lights	4 screw	Silver	Diecast	7/16"-28	O-Ring Seal in Stem & Gasket Sealed Terminal Insulator
7152	7152-BX	15A at 12V DC		In-Mid-Out	Ivory Plastic	Lights	4 screw	Silver	Plated Steel	3/8'-24	-
7157	7157-BX	30A at 12V DC with Breaker	3	In-Mid-Out	Ivory Plastic	Lights	3 screw	Silver	Plated Steel	7/16"-28	Includes 30A Circuit Breaker
7127	7127-BX	20A at 12V DC with Fuse		In-Mid-Out	Black Plastic	Lights	4 screw	Copper	Plated Steel	7/16"-28	Includes 20A Glass Fuse
71092	71092-BX	15A at 12V DC with Internal Breaker		In-Mid-Out	None	None	8 blade <sup>†</sup>	-	Plated Steel	7/16"-28	4.5 Ω with Internal 15A Circuit Breaker
71092-02	71092-02-BX	15A at 12V DC with Internal Breaker	I In_I\/lid_I liit		None	None	8 blade <sup>†</sup>	_	Plated Steel	7/16"-28	4.5 Ω with Internal 15A Circuit Breaker
7112	7112-BX	10A at 12V DC	4	In-Mid1-Mid2-Out	Tan Plastic	Lights	5 screw	Copper	Plated Steel	3/8'-24	-

<sup>†</sup>Accepts Delphi 2977645 or 2984169

#### Specialized Push-Pull Switches









68028

50036

50203

9576

PAI	RT NUMBE	RS		SNO		ACTUATOR	NALS	ACTS		MOU	NTING STEM	
BULK	BOXED	RETAIL	VOLTAGE	POSITIONS	TYPE	KNOB	TERMINALS	CONTACTS	HOUSING	MATERIAL	SIZE	NOTES
68028	-	-	12V DC	3	Off-Hi-Lo	Ivory Plastic (10-32 Metal Thread) Gold Imprint: Lights	2 screw	Copper	Plated Steel (1-13/16"x 1-19/32"x ½")	Steel	7/16"-28 thread 5/16" long	Heater switch 3Ω coil resistance
50036	50036-BX	-	12V DC	2	On-On (DPST)	Red Plastic 1-¼" Ø	3 female bullet	Copper	Zinc with Rubber Boot	-	-	Two-speed axle switch to mount on gear shift lever - Accepts 40102 connector
50203	-	-	10A at 12V 36V DC max	2	In-Off (Magneto Switch Grounded) Out-Run (Magneto Switch Open)	Integral Nickel Plated	1 screw	Copper	Plated Steel	Aluminum	3/8"-32 thread 5/8" long	Magneto Switch, Out-Run
9576	9576-BX	-	12V DC	2	Off-Ign/Acc-Ign/Start 10A Acc, 5A Ign, 5A Start	Black Plastic	4 screw	Copper	Plated Steel	Steel	3/8"-24 thread	Battery ignition and starter switch - spring return to Ign/Acc

## Rotary Switches



#### **Universal Rotary Switches**

In a full range of styles and circuitries for lighting, ignition and similar applications.

- For forward-reverse operation of a motor, to give a motion such as Up/Down, Left/Right, In/Out, Rotate/Counter-rotate
- Suitable for control of tailgates, winches, windlasses, snowplows and other applications

Additional information: littelfuse.com/RotarySwitches

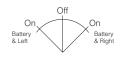


9500



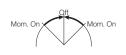


24054



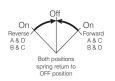


75705-01



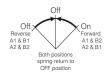


95005-03





75712-04



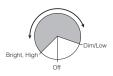
	PART I	NUMBERS		TRY	SNC	SWITCH			ALS	NG	MOUNTING	
	BULK	BOXED	RATING	CIRCUITRY	POSITIONS	TYPE	TYPE	ACTUATOR	TERMINALS	HOUSING	STEM	NOTES
	9500	9500-BX	10A at 12V DC	SPST	2	-	Off-On	Lever	2 screw	Plated Steel	1⁄2"-20	Compact Case
	24054	_	10A at 12V DC	SPST		-	On1-Off-On2	Lever	3 screw	Plated Steel	1⁄2"-20	-
7!	5705-01	75705-01-BX	10A at 12V DC	-	2	Momentary	Mom On1-Off-Mom On2	Key with Coded Tumbler Lock	3 screw	Plated Steel	13/16"-24	Internal O-Ring Seal; Spring Return to Off from Both Positions
90	0005-03	90005-03-BX	15A at 12V DC	DPDT	Reversing		Off (Reverse)-Off-On (Forward)	Key with Coded Tumbler Lock	4 screw	Plated Steel	13/16"-24	O-Ring Seal in Stem
7	5712-04	75712-04-BX	50A at 12V DC	DPDT		Momentary Reversing	Mom Off (Reverse)-Off- Mom On (Forward)	Lever	4 screw 3/32" thick	Plated Steel	½"-20	High Amp Silver Contacts



#### **Rheostat Switches**

Ceramic insulator with embedded coil for effective heat dissipation.

Additional information: littelfuse.com/RotarySwitches



PART NUMBERS		VOLTAGE	RESISTANCE	DOCITIONIC	ACTUATO	)R	TERMINALS	HOUSING	MOUNTING	DIMENSIONS
BULK	BOXED	VULIAGE	NESIS IAINGE	FUSITIONS	KNOB	IMPRINT	TENIVIIIVALS	HUUSING	STEM	DIMENSIONS
7493	7493-BX	12V DC	8 Ohms 3		Black Plastic Bar Knob	-	2 screw	Plated Steel		1.32"Ø .88" long
7493-07	_	12V DC	8 Ohms	3	Black Plastic Bar Knob	Panel Lamps	2 screw	Plated Steel	7/16"-28 15/32" long	(33.5mm Ø
7496-04	7496-04-BX	12V DC	8 Ohms	3	Black Plastic Bar Knob	Panel Lamps	2 blade	Plated Steel	10,02 10119	22.4mm long)



#### **Heater-Defroster Switches**

Coil embedded in ceramic insulator for effective heat dissipation.

PART NUMBERS		VOLTAGE	RESISTANCE	POSITIONS	TYPE	ACTUATOR	TERMINALS	HOHOMO	MOUNTING HOLF
BULK	BOXED	VULIAGE	NESISTAINCE	PUSITIONS	TTPE	ACTUATOR	TENIVINALS	HOUSING	MOUNTING HOLE
68362	68362-BX	12V DC	3 Ohms	4	Off-High-	Black Plastic	2		E/O" Through Holo
68363	68363-BX	24V DC	6 Ohms	4	Medium-Low	Bar Knob	2 screw	_	5/8" Through-Hole

## Rotary Wiper Switches



#### **Electronic Windshield Wiper Switches**

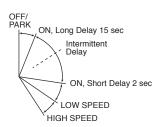
Universal application. For stem- or bracket-mounting. 15/32"-32 thread mounting stem, with keyway.

- Intermittent delay feature for permanent magnet electric wiper motors
- Negative ground only
- Four positions: Off/Park Intermittent Range Low High
- 7/16"-28 x .45" (11.3mm)
- · Round black plastic, white imprinted knob with metal insert and set screw included unless noted otherwise
- Controls single motor unless noted otherwise
- Conforms to SAE J1455, SAE J112a, and SAE J234

Additional information: littelfuse.com/WiperSwitches







	PART NUMBERS		Э.	SNI				2 2 9	ė _	
BULK	BOXED	RETAIL	VOLTAGE	POSITIONS	CONNECTOR	HOUSING	DIMENSIONS	DYNAMIC PARKING	PUSH-TO- WASH	NOTES
75600	_	-	12V DC	4	Delphi 2965977 8-way female connector	Diecast	2 7/32" x 2 7/32" x 1 13/16" (56.4mm x 56.4mm x 46.0mm)	•	•	
75600-01	75600-01-BX	-	12V DC	4	Delphi 6294544 4-way male and Delphi 2977042 6-way male connectors	Diecast	2 7/32" x 2 7/32" x 1 13/16" (56.4mm x 56.4mm x 46.0mm)	•†		Controls two motors in phase at the same speed
75600-02	75600-02-BX	-	12V DC	4	Delphi 2977042 6-way male connector	Diecast	2 7/32" x 2 7/32" x 1 13/16" (56.4mm x 56.4mm x 46.0mm)	•	•	
75600-04	75600-04-BX	-	12V DC	4	Color-coded leads	Diecast	2 7/32" x 2 7/32" x 1 13/16" (56.4mm x 56.4mm x 46.0mm)	•	•	
75600-05	_	-	12V DC	4	Delphi 6294544 4-way male and Delphi 2977048 4-way female connectors	Diecast	2 7/32" x 2 7/32" x 1 13/16" (56.4mm x 56.4mm x 46.0mm)	•	•	
75600-07	75600-07-BX	-	12V DC	4	7 pole connector	Diecast	2 7/32" x 2 7/32" x 1 13/16" (56.4mm x 56.4mm x 46.0mm)	•	•	
75602-02	_	-	24V DC	4	Delphi 6294544 4-way male and Delphi 2977042 6-way male connectors	Diecast	2 7/32" x 2 7/32" x 1 13/16" (56.4mm x 56.4mm x 46.0mm)	•†		Controls two motors in phase at the same speed
75602-04	75602-04-BX	-	24V DC	4	Color-coded leads	Diecast	2 7/32" x 2 7/32" x 1 13/16" (56.4mm x 56.4mm x 46.0mm)	•	•	

 $<sup>\</sup>dagger$  = with or without dynamic parking (based on motor capabilities)

Ш

## Rotary Wiper Switches



#### **Electric Windshield Wiper Switches**

Universal application. For stem- or bracket-mounting. 15/32"-32 thread mounting stem, with keyway.

- Intermittent delay feature for permanent magnet electric wiper motors.
- Negative ground only
- Three positions: Off/Park Low High
- 7/16"-28 x .45" (11.3mm) mounting stem unless noted otherwise
- · Round black plastic, white imprinted knob with metal insert and set screw included unless noted otherwise
- Controls single motor unless noted otherwise

Additional information: littelfuse.com/WiperSwitches





	PART NUMBERS		√GE	SNO					MIC	는 등 등	
BULK	BOXED	RETAIL	VOLTAGE	POSITIONS	TERMINALS	HOUSING	MOUNTING STEM	DIMENSIONS	DYNAMIC PARKING PUSH-TO-		NOTES
75212-04	75212-04-BX	-	12V or 24V DC	3	4 blade	Plated steel	7/16"-28 x .38" (9.6mm)	1 3/8" Ø x 3/8" (34.9mm Ø x 9.5mm)		•	
75217-04	-	-	12V or 24V DC	3	6 blade	Plated steel	7/16"-28 x .38" (9.6mm)	1 3/8" Ø x 3/8" (34.9mm Ø x 9.5mm)			Controls two motors
75221-06	75221-06-BX	-	12V DC	3	4 blade	Plated steel	7/16"-28 x .38" (9.6mm)	1 3/8" Ø x 3/8" (34.9mm Ø x 9.5mm)			Internal 6A circuit breaker
75221-09	75221-09-BX	-	12V DC	3	5 blade	Plated steel	7/16"-28 x .38" (9.6mm)	1 3/8" Ø x 3/8" (34.9mm Ø x 9.5mm)		•	Internal 6A circuit breaker
75226	75226-BX	-	12V or 24V DC	3	7 blade	Plated steel	7/16"-28 x .38" (9.6mm)	1 3/8" Ø x 3/8" (34.9mm Ø x 9.5mm)		•	Controls two motors
75228-03	75228-03-BX	-	12V or 24V DC	3	6 blade	Diecast	7/16"-28 x .38" (9.6mm)	1 5/8" Ø (41.3mm Ø)	•	•	
75228-04	75228-04-BX	-	12V or 24V DC	3	5 blade	Diecast	7/16"-28 x .38" (9.6mm)	1 5/8" Ø (41.3mm Ø)	•		
75236	75236-BX	-	12V or 24V DC	3	8 blade	Diecast	7/16"-28 x .38" (9.6mm)	1 5/8" Ø (41.3mm Ø)	•	•	Controls two motors

#### Wiper Switch Accessories







81298-34

PART NI	UMBERS	IMPRINT	FACE DIAMETER	MATERIAL		
BULK	BOXED					
81298-02	81298-02-BX	SAE wiper symbol	1 3/16" Ø	Black plastic		
81298-34	81298-34-BX	SAE wiper-washer symbol	1 3/16" Ø	Black plastic		

## Rotary Headlamp Switches





74600-02

#### **Headlamp Dimmer Switches**

- For variable intensity of control of panel and interior vehicle lighting only
- For use in negative ground systems
- Black plastic knob with metal insert and set screw
- Knob imprinted in white with SAE variable symbol
- Diecast case: 1 9/16"Ø (39.7mm) by .883" (22.4mm) long

Additional information: littelfuse.com/RotarySwitches



74601-01

PART NUMBERS		RATING	DUTY	CONNECTOR		CASE	MOUNTING STEM	
BULK	BOXED	RETAIL	naiinu	CYCLE	CONNECTOR	MATERIAL	DIMENSIONS	IVIOUNTING STEIVI
74600-02	_	74600-02-BP	4A at 12V DC	0-100%	3 wire (Load, Battery & Ground) Delphi 2984378 connector on 3" (76.2mm) leads	Diecast	1 9/16" Ø x .883" 39.7mm Ø x 22.4mm	7/16"-28 thread .45" (11.4mm) long
74601-01	74601-01-BX	74601-01-BP	7A at 12V DC	1-99%	2 wires (Load & Battery) 1 25/32" (45.2mm) long	Diecast	1 9/16" Ø x .883" 39.7mm Ø x 22.4mm	7/16"-28 thread .45" (11.4mm) long
74603	74603-BX	_	6A at 12V DC	1-99%	2 wires 2" (50.8mm) long two AMP connectors (load 480054-3, battery 480053-3)	Diecast	1 9/16"Ø x .883" 39.7mm Ø x 22.4mm	7/16"-28 thread .45" (11.4mm) long
74602	_	_	3A @ 24-36V DC					



#### Rotary Headlamp Switches

Additional information: littelfuse.com/RotarySwitches



72079-01

PART NUMBERS		RATING PER	DOCITIONS	ACTUATOR		TERMINALS	CONTACTS	HOUSING	MOUNTING	NOTES
BULK	BOXED	CIRCUIT	POSITIONS	KNOB	IMPRINT	TERMINALS	CUNTACTS	ноозии	STEM	NUTES
72079-01	-	20A at 12V DC	4	Black Plastic	SAE Headlight Symbol	5 screw	Silver	Plated Steel	5/8"-32 thread	O-Ring Seal in Stem

## Foot Operated Switches



## Foot Operated Headlamp Dimmer Switches

Depress-release for low beam, depress-release for high beam. Corrosion-resistant diecast metal housings, moisture-repellent insulators. Additional information: littelfuse.com/FootSwitches









PA	PART NUMBERS		ЯY			TOR			MOUNTING				
BU	JLK	BOXED	CIRCUITRY	TYPE	TERMINALS	CONNECTOR	HOUSING	TYPE	HOLES	STEM SIZE	REPL	ACES PART NUMBERS	
77	00	7700-BX	SPDT	On-On	3x 16 AWG (5.75" long)	_	PVC Coated Diecast		3x ¼"-20 tapped holes ¾" and 1-¾" on centers	27/32" Ø		-	
77	86	7786-BX			3 screw	_	Diecast	Through- Floorboard	3x ¼"-20 tapped holes ¾" and 1-¾" on centers	1-1/16" Ø	Di	elco 1997014, D-805	
77	87	7787-BX			3 screw	-	Diecast		2x ¼"-20 tapped holes 1-¾" on centers	7/8" Ø	AMC 803870, 811681 Chrysler 1689512	Delco A-800 Ford A8AZ-13A024A, 7RA 8A-13532 Motorcraft SW-256, 260	
77	62	7762-BX			3 blade	30155	Diecast	On-Floorboard	orboard		AMC 5457282   Delco 1997028, 1997031, 1997035, GMC 5834446, 1997037, 1997040, 1997043, D-803, 578005, 1539288   D-804, D-808, D-809, D-810		





## Foot Operated Turn Switches

Depress to On, spring return to Off. Two switches are needed for left and right turn signals. Plastic-coated, providing protection against moisture, dust and roadsplash.

Additional information: littelfuse.com/FootSwitches

PART NU	PART NUMBERS		TYPE	NORMAL	TERMINALS	HOUSING	N	//OUNTING	STEM	NOTES
BULK	BOXED	CIRCUITRY	ITPE	POSITION	TENIVIIIVALS	поозии	TYPE	HOLES	SIZE	NUTES
7785	7785-BX	SPST	Off-On	Normally Off	2x wire Leads	Diecast PVC Coated	Through- Floorboard	3x ¼"-20 tapped holes ¾" and 1-¾" on centers	7/8" Ø	Sealed
7792	7792-BX	SPST	Off-On	Normally Off	2 screw	Diecast PVC Coated	Through- Floorboard	3x ¼"-20 tapped holes ¾" and 1-¾" on centers	7/8" Ø	Sealed





## Foot Operated Starter Switches

Off-On, normally Off. Depress to On, spring return to Off.

Additional information: littelfuse.com/FootSwitches

PART NUMBERS		CIRCUITRY	TYPE	NORMAL	TERMINALS	M	MOUNTING		NOTES		
BULK	BOXED	CINCUITNI	ITFE	POSITION	TENIVIIIVALS	TYPE	HOLES	PLUNGER	HOILD		
9060	9060-BX	SPST	Off-On	Normally Off			2x 9/32"Ø holes 1-¾" on centers	1.83" Long	Autolite SW-40001 (15-47), 15-50, 401A, 4002, 4005, 4010, 4015 (15-51)	Delco D900 (405C)	
9183	9183-BX	SPST	Off-On	Normally Off	2x 5/16"-24 studs with hexnuts	i nrougn-	2x 9/32"Ø holes 1-¾" on centers	1" Long	Autolite SW-4012 (15-49)	Delco 1996478	

# Specialty Switches



### **Backup Switches**

- See table below for replacement suitability
- Normally off, on with plunger depressed, spring return to Off

Additional information: littelfuse.com/BackupSwitches







PART N	NUMBERS	RATING	POLE &	ACTION	NORMAL	ACTUATOR	MOUNTING	DETAIL	TERMINALS
BULK	BOXED	HATING	THROW	ACTION	POSITION	ACTOATON	WOONTING	DETAIL	TEHWIINALO
91113	91113-BX	20A at 12V DC	SPST	Off-On	Normally Off	Ball	On vehicle transmission	Spring return to Off	2 screw
75125	75125-BX	-	SPST	Off-On	Normally Off	5" lever	Two 13/64" (5.2mm) Ø mounting holes, 1/2" (12.7mm) on centers	Back-up alarm switch Spring return to Off	2 screw
9052	9052-BX	10A at 12V DC	SPST	Off-On	-	Button-Head 1/2" (12.7mm) long	7/16" (7.9mm) Ø mounting stem, 7/16" —20 (7.9mm) long, with two flats for mounting in double-D hole	Spring return to Off	2 screw
LITTELFUSE PART NUMBER							REPLACES PART NUMBERS		
			Aut	ocar:	8E-01360		Kenworth: AT-91-69	·o· 17//2520	

91113	Autocar: Brockway: Diamond Reo:	8E-01360 128537 560-65	Kenworth: Mack: Oshkosh:	AT-91-69 1MR-1320 13320-F1	White: Pollak:	1743529 21-458
9052	Ford:	B9AF, C0AF, 51-A15520A	Jeep:	710412, 721028	Motorcra	aft: SW-410

## **Neutral Safety Ball Switches**

- Spring return to normal position
- Moisture-resistant insulators

- Corrosion-resistant metal housings
- Silver contacts

Additional information: littelfuse.com/NeutralSafetySwitches



DART NUMBERS





9242-01



92102



92107-04



9162-0



92

PARI	NUMBERS	DATING	POLE &	NORMAL	MOUNTING	DETAIL	TEDMINIALO
BULK	BOXED	RATING	THROW	POSITION	MOUNTING	DETAIL	TERMINALS
9242	9242-BX	35A at 12V DC 20A at 24V DC	SPST	PST Normally Off 9/16" -18 UNF-2A thread, 5/16" (7.9mm) long		_	2 screw
9242-01	9242-01-BX	9242-01-BX 35A at 12V DC 20A at 24V DC		Normally Off	9/16" -18 UNF-2A thread, 5/16" (7.9mm) long	Same as 9242 but with brass gasket/washer	2 screw
92102	92102-BX	35A at 12V DC 20A at 24V DC	SPST	Normally Off	9/16" -18 UNF-2A thread, 21/32" (16.7mm) long	Accepts female blade terminals or Delphi 2962679 2-pole connector	2 button head
92107-04	92107-04-BX	20A at 12V DC	SPST	Normally Off	3/4" -16 UNF-2A thread, 31/64" (12.3mm) long	_	2 screw
9162-03	9162-03-BX	35A at 12V DC			3/4" -16 UNF-2A thread, 31/64" (12.3mm) long	Gasket on mounting stem	2 female bullet
9224	9224-BX	5A at 12V DC 3A at 24V DC	SPST	Normally On	3/4" -16 UNF-2A thread, 31/64" (12.3mm) long	Aluminum gasket/washer	2 screw

9242	International 863187-R91
9242-01	International 863187-R91
9162-03	Massey 181140M94
9224	Clark 224620

# Specialty Switches



### Stoplamp Switches

• See table below for replacement suitability

Additional information: littelfuse.com/StoplampSwitches









8645





PART I	NUMBERS	2]-	CAL						
BULK	BOXED	HYDRAULIC	MECHANICAL	POLE & THROW	NORMAL POSITION	DETAIL	MOUNTING	TERMINALS	NOTES
8626	8626-BX	•		SPST	Normally Off	-	1/8" -27 thread 11/32" (8.73mm) long	2 6-32 screw	Operates at 60-120 psi (414-827 kPa); NPTF dry-seal thread for use without sealant
8629	8629-BX	•		SPST	Normally Off	_	1/8" -27 thread 11/32" (8.73mm) long	2 male bullet	Operates at 60-120 psi (414-827 kPa); NPTF dry-seal thread for use without sealant
8645	-		•	SPST	Normally On	Plunger 11/32" long	1/2" -20 thread 3/8" long	2 blade	Spring return to normal position
8715	8715-BX		•	SPST	Normally On	Moisture-resistant plastic body	1/2" Ø 1 5/32" long	2 blade	Spring return to normal position.
8487	8487-BX		•	SPST	Normally On	Lever is 2 7/8" overall length	Tapped 10-32 mounting holes 5/8" on centers	2 bullet	Spring return to normal position.

LITTELFUSE PART NUMBER			REPLACES PART NUMBERS						
8626	Delco: FWD: GMC: Ford:	476S, 4760 4760, 4765 403936, 476592, 1316600 100810B, 510C	Mack: Motorcraft: Wagner: White:	SW-311					
8629	AMC: Delco: Ford: GMC:	300356, 3145198, 3192194, 4488306 4766, 4733, D850 B8A, B9SF, C1AZ-13480A, 1320938, 1328118, 1997725	Jeep: Motorcraft: Wagner:	70034, 201466, 647801 SW-24, FC-6780, FC-7715, 179-318, AC5812W					
8715	AMC: Chrysler: Delco: Ford: International:	D864, D866, D868, D873, U850, U851,U852, D885 C8ZZ-13480A, C7TZ, D2TZ-13480B	Motorcraft: VW:	536289, 1261219, 1362835, 959, 1993509, 1998192, 196, 667, 3631535, 3889606, 3889607, 3952426, 9772188, 9776994, 14074323, 25524844 SWG-535, SW-691A, SW-1512 175957656A, FC-32200, FC-32085, FC-66780					
8487	Delco: GMC:	D852, D854, DR-2401 1997913, 1997921	Motorcraft: Wagner:						



## Neutral Safety and Backup Lamp Switch Accessories

For Neutral Safety and Back-up Lamp Switches. Molded of durable PVC to resist moisture and dirt. Internal ring forms a seal with the groove around the switch housing.

PART NUMBERS		DETAIL	MOUNTING		
BULK	BOXED	DETAIL	WOONTING		
83377	83377-BX	Protective boot for switches with 1 1/8" hex housing. Part Numbers: 9224, 9242, 9242-07, 92102, 92103, 92105, 92107-04.	Internal ring forms seal with switch housing groove		



# Vehicle Connectors

Heavy duty sockets, plugs and assemblies that withstand the rigors of trucking in dust, dirt, rain and snow, heat and cold, yet maintain electrical continuity between tractor unit and trailer.

## **Best Practices for Connectors**



Properly installed tractor-trailer connectors are critical to the safe performance of a rig so connectors are routinely subjected to vibration, extreme weather conditions, as well as mechanical forces. We highly recommend that a trained technician performs the installation. It is the responsibility of the end-user to take into account the mounting location and environment, conductor type, size, flexibility and other installation parameters.

Review the assembly procedure before assembly. A common error is to not slide a clamp, boot or housing onto the cable before connecting the wires. Recommended tools: screwdriver (preferably with torque limiter); soldering iron (preferably a solder pot), solder and flux; wire stripper and cutter; and ruler. Cut the cable, and strip the jacket to the recommended length. Strip the wires to the recommended length, and tin them. Maintain a tight strand bundle before tinning, so that there are no loose strands. Re-tin if necessary. This makes it easier to insert the wires into the terminal, and helps to properly position the tinned strands at the right depth.

Slide the housing, spring coil or boot over the cable. Properly insert and position the tinned conductor into each terminal. Locate the tinned portion under the terminal screw before tightening the screw. Tighten the termination screws to the appropriate torques.

Inspect the terminated connection for cut or loose strands, fragments of wire insulation between the terminal/conductor connection, bent terminals, loose or stripped terminal screws and other visible problems.

Check that the correct connections have been made, by re-checking that the conductor jacket color matches the insulator coding.

Carefully slide the insulator into the connector housing, making sure that the insulator is fully seated. Don't twist or lever the terminated conductor after it has been inserted and locked into the insulator. This may damage the terminal and put stress on the terminated connection. Finally tighten the housing screw or cable clamp.

In order to keep a plug clean when not inserted in a socket, we recommend the use of the 11750 Stor-A-Way Plug Holder.







12301

#### 12300 & 12301 - 13-Pole Connectors

The 13-pole sockets and plugs provide six additional tractor-trailer circuits within the dimensions of traditional 7-pole connectors. The connectors are adaptable to a wide variety of wiring combinations, including multiplexed circuits. 13-Pole connectors surpass SAE J560b performance standards, by conforming to interchangeability between 7-pole and 13-pole connectors. The connectors are a bright yellow so that the 13 pole configuration is easily identifiable. They are constructed of robust glass-filled plastic housings that cannot rust or corrode. The ground terminals accept up to 8AWG wire, 7 pole terminals up to 10AWG, smaller 6 pole terminals up to 14AWG.

#### 12300, Socket

- Gasket-sealed socket door is spring-loaded and locks onto the plug.
- Rain hood extends beyond the pins to protect the interior. The 5° downward pitch drain channel inside the socket reduces water retention.
- Three mounting holes on the flange: .33" (8.4mm) diameter, 2.93" (74.6mm) on centers.
- Includes six 31784 crimp-on connectors to mate with the six smaller pole terminals.

#### 12301, Plug

- Plug locks into the socket, utilizing the spring-loaded socket door.
- · Spring-grip contacts have self-adjusting spring bands to maintain long-term uniform electrical contact with socket pins. They also feature strain relief and grommet seals to isolate the contacts from mechanical strain and provides water protection.
- Cable retainer maintains secure cable connection.
- O-ring at the plug end prevents water from reaching the contacts.
- Includes six 31784 crimp-on connectors to mate with the six smaller pole terminals.

Additional information: littelfuse.com/VehicleConnectors

P.A	PART NUMBERS					COLOR	TERM	INALS	MOUNTING	NOTES	
BULK	BOXED	RETAIL	POLES	TYPE	TYPE MATERIAL		PIN TYPE	MATERIAL	HOLES		
12300	12300-BX	-	13	Socket	Glass-Filled Plastic	Yellow	Solid	Brass	3	Spring Loaded Door	
12301	12301-BX	-	13	Plug	Glass-Filled Plastic	Yellow	Solid	Brass	-	O-ring in plug end	



### 81356 - Protective Boot for 3-Bolt Flange Sockets

Protect against road splash, dirt and moisture. Fits over the back of the flange, and covers the terminal connectors. Designed for 12310 7-pole socket and 12300 13-pole socket.

PA	RT NUMBERS		POLES	MATERIAL	NOTES		
BULK	BOXED	RETAIL	FULES	IVIAI ENIAL	NUTES		
81356	81356-BX	_	7 & 13	Rubber	Fits Sockets: 12300 and 12310		

### Typical RV 7-Pole Wiring Color Codes

WIRE COLOR	- FUNCTION							
White	Ground							
Black	Auxiliary power/battery charge							
Yellow	Auxiliary							
Red	Left turn and brake lights							
Green	Taillights and clearance lights							
Brown	Right turn and brake lights							
Blue	Blue Electric trailer brakes							

## SAE Coding Convention for 7-Pole Connectors

WIRE COLOR	CONDUCTOR NUMBER	LITTELFUSE TERMINAL MARKING	FUNCTION			
White	1	W	Ground return to towing vehicle			
Black	2	ВК	Clearance, side marker, and identification lamps			
Yellow	Yellow 3		Left turn signal and hazard lamps			
Red	4	R	Stop lamps and antilock device			
Green	Green 5		Right turn signal and hazard lamps			
Brown	6	BR	Tail and license plate lamps			
Blue	7	BL	Continuous ABS power/Auxiliary			



#### 7-Pole Connector Sockets

Sockets and plugs conform to ATA, RCCC (RP-102), SAE (J560b), FMVSS-121, FIEITTMA (RP 40-73) standards or recommendations, and are compatible with other standard (J560b) connectors.

Ground terminal accepts wires up to 8AWG, other terminals up to 10AWG. Solid brass contacts are aligned to assure proper contact and minimal voltage drop. Wiring codes are embossed on the insulator.

The door is spring-loaded and fits over a mating ridge on the socket face to minimize penetration of dirt and moisture. Housings are constructed from corrosion-resistant diecast metal or rugged glass-filled plastic. Contacts are either self-grounding or insulated.

Additional information: littelfuse.com/VehicleConnectors











12077-01

PART NUMBERS

SELECTION TERMINALS

DIMENSIONS

GENERAL COLOR

PA	KI MOMBERS			9		TERIVIINALS		IIINALS	DIIVIENSIUNS	)	H	
BULK	BOXED	RETAIL	POLES	MOUNTING	MATERIAL	COLOR	PIN TYPE	MATERIAL	MOUNTING FLANGE	THROUGH-HOLE	SPRING LOADE DOOR	NOTES
12310	12310-BX	-	7	3	Glass-Filled Plastic	Black	Solid	Brass	0.33" (8.4mm) Ø 2.93" (74.6mm) on centers	-	•	Gasket-Sealed with Rain Hood
12080	12080-BX	-	7	2	Glass-Filled Plastic	Black	Solid	Brass	0.488" x 0.328" (12.4x8.3mm) oval 2.93" (74.6mm) on centers	2" (50.8mm) Ø	•	Insulated
12080-01	_	-	7	2	Glass-Filled Plastic	Black	Split	Brass	0.488" x 0.328" (12.4x8.3mm) oval 2.93" (74.6mm) on centers	2" (50.8mm) Ø	•	Insulated
12080-11	12080-11-BX	_	7	2	Glass-Filled Plastic	Green	Solid	Brass	0.488" x 0.328" (12.4x8.3mm) oval 2.93" (74.6mm) on centers	2" (50.8mm) Ø	•	Door marked "Trailer ABS"
12063	12063-BX	-	7	2	Diecast Metal	_	Solid	Brass	0.488" x 0.328" (12.4x8.3mm) oval 2.93" (74.6mm) on centers	2" (50.8mm) Ø	•	Self-Grounding
12063-01	12063-01-BX	-	7	2	Diecast Metal	_	Split	Brass	0.488" x 0.328" (12.4x8.3mm) oval 2.93" (74.6mm) on centers	2" (50.8mm) Ø	•	Self-Grounding
12077-01 <sup>†</sup>	12077-01-BX	-	7	2	Diecast Metal	_	1x Spring Grip Female 6x Solid Male	Brass	0.488" x 0.328" (12.4x8.3mm) oval 2.93" (74.6mm) on centers	2" (50.8mm) Ø	•	For ISO-Type Polarized ground terminal - Insulated Mates with 11100-02 and 11100-01

<sup>†</sup>Polarized ground terminal, insulated. Replacement for ISO 3731-1976 (E) road vehicles, type 24S (supplementary).

## Typical RV 7-Pole Wiring Color Codes

WIRE COLOR	FUNCTION							
White	Ground							
Black	Auxiliary power/battery charge							
Yellow	Auxiliary							
Red	Left turn and brake lights							
Green	Taillights and clearance lights							
Brown	Right turn and brake lights							
Blue	Electric trailer brakes							

## SAE Coding Convention for 7-Pole Connectors

WIRE COLOR	CONDUCTOR NUMBER	LITTELFUSE TERMINAL MARKING	FUNCTION		
White	1	W	Ground return to towing vehicle		
Black	2	ВК	Clearance, side marker, and identification lamps		
Yellow	Yellow 3		Left turn signal and hazard lamps		
Red	4	R	Stop lamps and antilock device		
Green	5	G	Right turn signal and hazard lamps		
Brown	Brown 6		Tail and license plate lamps		
Blue	7	BL	Continuous ABS power/Auxiliary		

**12** 





Ground terminal accepts wires up to 8AWG, other terminals up to 10AWG. Cable protectors are constructed of plated steel, and provide strain relief and protection against abrasion.

- High-Performance Plug Surpasses SAE J560b performance standards. Superior environmental protection gives extended product life. Black glass-filled plastic housing cannot rust or corrode
- · Plug locks onto opening on spring-loaded socket door. Spring-grip contacts have self-adjusting spring bands to maintain long-term uniform electrical contact with socket pins. O-ring at the plug end prevents water from reaching the contacts.
- · Strain relief and grommet seal isolates the contacts from mechanical strain, and provides extra moisture protection. Cable retainer maintains secure cable connection. Replaceable interior.
- Connects with all SAE J560b sockets, and Littelfuse brand 13-pole sockets.

Additional information: littelfuse.com/VehicleConnectors

PA	RT NUMBERS		50150	CABLE		001.00	O DINC	
BULK	BOXED	RETAIL	POLES	PROTECTOR	MATERIAL	COLOR	0-RING	
12311	12311-BX	-	7	-	Glass-Filled Plastic	Black	•	

## 7-Pole Connector Plugs – Quick Release Interiors

Quick Release Plug Interiors can be readily removed by loosening the single set screw in the cable clamp, and then depressing on the spring clip release with a screwdriver. The interior then readily slides out. The interior slides back into the housing and locks securely into place with a high-tension metal clip. After the cable clamp is tightened, the plug is ready for use.

- Plated steel cable protectors are available to provide strain relief and protection against abrasion
- Ground terminal accepts wires up to 8AWG, other terminals up to 10AWG.

Additional information: littelfuse.com/VehicleConnectors



12091/12092

12311

12081/12082

1	PA	RT NUMBERS		50150			COLOR	
,	BULK	BOXED	RETAIL	POLES	CABLE PROTECTOR	MATERIAL		
	12091	-	-	7	_	Diecast Metal	-	
	12092	12092-BX	-	7	•	Diecast Metal	-	
	12081	_	_	7	_	Glass-Filled Plastic	Black	
	12082	12082-BX	_	7	•	Glass-Filled Plastic	Black	

## 7-Pole Connector Plugs – Spring Grip Electrical Contacts

Spring Grip Electrical Contacts contain a self-adjusting spring band that maintains contact pressure from socket to pin. Greater contact pressure not only gives greater electrical efficiency, but also makes coupling and uncoupling uniform, and minimizes buildup of dirt. In competitive plugs, conventional contacts tend to widen after repeated use. These plugs feature individually sprung sockets to insure maximum contact year after year.



- Ground terminal accepts wires up to 8AWG, other terminals up to 10AWG
- Diecast metal housing
- · Replaceable interior
- · Wiring codes are identified on the insulator
- Cable clamp holds all wires securely

Additional information: littelfuse.com/VehicleConnectors

PA	RT NUMBERS						
BULK	BOXED	RETAIL	POLES	CABLE PROTECTOR	MATERIAL	COLOR	
1222	1222-BX	-	7	_	Diecast Metal	_	
1255	1255-BX	-	7	•	Diecast Metal	_	



1255



#### 4 & 6 Pole Connector Sockets

Normally used with a trailer where limited functionality (taillights, brake lights) is needed. Ideal for boat trailers, or RVs towing a car on a flatbed trailer. Diecast metal housings. Screw terminals accept up to 12AWG wire. Replaceable interiors.

Brass split-pin contacts are aligned to assure proper contact and minimal voltage drop. Spring-loaded socket doors, plug locks securely into the opening. Wiring codes are identified on the insulator. Two mounting holes on the flange 17/64" (6.7mm) diameter, 2 15/16" (74.6mm) on centers. Mount through 1 3/8" (34.9mm) diameter hole.

Additional information: littelfuse.com/VehicleConnectors







1257/1232

	JG INE	6 00R	S	TERMINALS		A	NG.	()		PART NUMBERS				
NOTES	PROTECTIVE HOUSING	SPRING LOADED DOOR	THROUGH-HOLE	MOUNTING FLANGE	MATERIAL	PIN TYPE	MATERIAL	MOUNTING HOLES	POLES	RETAIL	BOXED	BULK		
Exposed terminal screws		•	1 3/8" Ø (34.9mm) Ø	17/67 (6.7mm) Ø 2 15/16" (74.6mm) on centers	Brass	Split	Diecast Metal	2	6	-	1258-BX	1258		
-	•	•	1 3/8" Ø (34 9mm) Ø	17/67 (6.7mm) Ø	Brass	Split	Diecast Metal	2	0	_	1235-BX	1235		

17/67 (6.7mm) Ø

2 15/16" (74.6mm) on centers

17/67 (6.7mm) Ø

2 15/16" (74.6mm) on centers

## 4 & 6 Pole Connector Plugs

1257-BX

1232-BX

1257

1232

Contacts float for best alignment and connection. Cable clamps hold all size cables firmly in place. Cable protectors (where present) are constructed from plated steel, and provide strain relief and protection against abrasion.

Brass

Brass

Additional information: littelfuse.com/VehicleConnectors







Diecast

Metal

Diecast

Metal

Split

Split

2



1233



1 3/8" Ø

(34.9mm) Ø

1 3/8" Ø

(34.9mm) Ø



Exposed terminal

screws

1253

PA	RT NUMBERS			E 70R		TERM	INALS	<u>s</u>	
BULK	BOXED	RETAIL	POLES	CABLE PROTECTOR	MATERIAL	PIN TYPE	MATERIAL	CABLE	NOTES
1236	1236-BX	-	6		Diecast Metal	Split	Brass	•	Exposed terminal screws
1254	1254-BX	-	0	•	Diecast Metal	Split	Brass	•	
1233	1233-BX	_	4		Diecast Metal	Split	Brass	•	
1253	1253-BX	-	4	•	Diecast Metal	Split	Brass	•	Exposed terminal screws





11041-06

#### 2- Pole Power Take-Off Connectors

Suitable replacement for connectors in tarping applications. Provides a high-integrity two-circuit path for on- and off-road vehicles and in agricultural applications. Plug latches solidly with the socket cover.

- Vertically-aligned machined brass contacts
- Diecast zinc plug and socket housings with engineering-grade plastic interior
- Terminations accept 6AWG wire
- Polarized connections

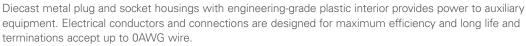
Additional information: littelfuse.com/VehicleConnectors

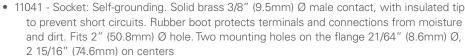


11041-05

PA	RT NUMBERS		POLES	CABLE	MATERIAL	NOTES	
BULK	BOXED	RETAIL	FULES	PROTECTOR	IVIAI ENIAL		
11041-06	11041-06-BX	_	2	-	Diecast Metal	Gasket-sealed socket keeps out dirt and moisture when not in use	
11042-05	11042-05-BX	-	2	•	Diecast Metal	Durable, flexible spring coil protects the cable	

#### 1-Pole Power Take-Off Connectors





• 11042 - Plug: With ground return terminal. Brass female contact with spring grip tension provides solid engagement with the mating socket. Cable clamp holds cable firmly in place.

Additional information: littelfuse.com/VehicleConnectors

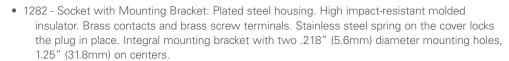


11042

PA	RT NUMBERS		POLES	TYPE	MATERIAL	CONTACTS	
BULK	BOXED	RETAIL	PULES	ITPE	IVIAI ENIAL	CUNTACTS	
11041	11041-BX	_	1	Socket	Diecast Metal	Brass	
11042	11042-BX	-	1	Plug	Diecast Metal	Brass	

#### Farm Equipment Connectors

Two-pole breakaway unit: plug automatically releases at approximately 20lbs pull. Mate with all connectors of comparable design. Polarized. 20A maximum capacity.



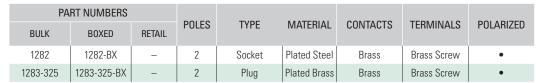


Additional information: littelfuse.com/VehicleConnectors



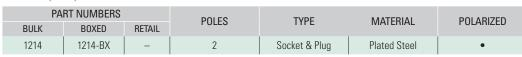
1282

1283-325



## Flush-Mount Flanged Socket and Plug Connectors

- Socket: Pivot cover protects against moisture and dust. Polarized. Two .147" (3.73mm) Ø mounting holes, 1/19" (30.23mm) on centers.
- Plug: Molded insulator plug with knurled cap for easy connection of wires. Terminal ID .110" (2.8mm)
  accepts up to 12AWG stranded wire.





1214

## **Trailer Connectors**



#### In-Line Universal Connector

Flat profile design provides a robust 7-pole or 12-pole connection. Housings are molded thermoplastic material, resistant to ultraviolet solar radiation. Nickel-plated brass terminals with split contact pins give a positive connection. Insulators between each terminal provide protection from short circuits. Spring-loaded socket lid protects the terminals when not in use. Insulated cable clamp secures the cable, minimizing vibration and strain. Terminal covers are easily removed for access to terminals. Additional information: littelfuse.com/VehicleConnectors

### Circuit Identification: 1. Left turn signal

- 2. Accessory
- 3. Ground 4. Right turn signal
- 5. Accessory
- 6. Brake lights
- Rear-clearance and side marker lamps
- 8. Accessory

- 9. Accessory
- 10. Ground
- 11. Accessory
- 12. Accessory







12401



12500



12501

PA	PART NUMBERS		20150			T-0.44.4	144DE 017E	NOTEO
BULK	BOXED	RETAIL	POLES	TYPE	MATERIAL	TERMINALS	WIRE SIZE	NOTES
12400	12400-BX	-	7	Socket	Thermoplastic	Nickel-Plated Brass	14AWG Max	-
12401	12401-BX	-	/	Plug			14AVVÜ IVIAX	-
12500	12500-BX	_	12	Socket Plug	Thermoplastic	Nickel-Plated Brass	Pins 1-7: 14AWG max	Accepts 12- or 7-pole plug
12501	12501-BX	_	12				Pins 8-12: 8AWG max	_

#### Plug & Socket Connectors with Rubber Caps

Polarized to assure proper mating of circuits. Molded insulator bodies. Precision-machined brass contacts. Rubber caps protect connectors. Additional information: littelfuse.com/VehicleConnectors



M-121 (shown without cap)



M-115

P.	ART NUMBER	IS	20120							
BULK	BOXED	RETAIL	POLES	TYPE	MATERIAL	CONTACTS	TERMINALS	COLOR	POLARIZED	
M-121	M-121-BX	M-121-BP	2	Plug & Socket	Thermoplastic	Brass	Brass Screws	Black	•	
M-115	M-115-BX	M-115-BP	4	Plug & Socket	Thermoplastic	Brass	Brass Screws	Black	•	

#### **Universal Trailer Connectors**

Weatherproof connectors & wire lead assemblies. Polarized to assure proper mating of circuits. Molded bodies. Color-coded 16AWG wire, 6" long (152.4mm). Conductors are properly aligned and bonded into the insulation, to assure minimal voltage drop, and for ease in connecting. Additional information: littelfuse.com/VehicleConnectors







P	ART NUMBER	(0	ŒD	
BULK	BOXED	RETAIL	POLES	POLARIZED
11134	11134-BX	11134-BP	4	•
11173	11173-BX	11173-BP	3	•
11172	11172-BX	11172-BP	2	•

## Connector Mounts & Accessories





#### 11750 - Stor-A-Way Plug Holder

Patented by Littelfuse-Cole Hersee. Designed to keep plugs clean when not in use, and extends life by protecting electrical contacts from dirt and roadsplash.

For all SAE J560b 7-pole plugs and 13-pole plugs. Spring-loaded for secure locking.

PA	RT NUMBERS		POLES	MATERIAL	NOTES	
BULK	BOXED	RETAIL	FULES	IVIAIENIAL	NOTES	
11750	11750-BX	-	7 or 13	Heavy duty glass- filled plastic	Fits Plugs: 12311, 1222, 1255, 12091, 12092, 12081, 12082, 12301, 11042 and 11042-05.	



#### 1160 - License Holder Tube

Weatherproof tube protects important papers. 5" x 1 1/8" (127.0 x 28.6mm).

PA	RT NUMBERS			MATERIAL		MOUNTING	
BULK	BOXED	RETAIL	BODY	CAP	FLANGE	MOUNTING	
1160	-	-	Aluminum	Captive Brass	Brass	Three 3/16" (4.8mm) Ø mounting holes in flange	



#### 81192 - Cable Protector

Protects against strain and kinking.

PA	ART NUMBERS		MATERIAL	NOTES			
BULK	BOXED	RETAIL	IVIAI ENIAL	NOTE2			
81192	81192-BX	_	Plated Steel	Fits Plugs: 11042-05, 12081, 12082, 12091, 12092			



11178

81192

#### 11178 - Protective Boot for 7-Pole Sockets

Protect against road splash, dirt and moisture. Inner ridge locks over the heads of the terminal screws and to the edge of the casting.

PA	RT NUMBERS		POLES	MATERIAL	NOTES	
BULK	BOXED	RETAIL	FULES	IVIAIENIAL	INUTES	
11178	11178-BX	-	7	Rubber	Fits Sockets: 12063, 12063-01, 12080, 12080-01, 12080-11, 12077-01 and other 7-pole sockets with similar design	



11165

## Surface Mounting Socket Accessories

For attachment of 4-, 6-, and 7-pole sockets of standard design (without integral circuit breakers).

- 11165 Mounting Bracket: Eliminates the need for cutting a hole in the trailer to accept a socket.
   Mounting hardware included. Center hole is 2" (50.8mm) diameter.
- 11164 Mounting Gasket: Neoprene gasket for plastic or metal sockets.

•	D
1116	64

PA	PART NUMBERS			MATERIAL	NOTES	
BULK	BOXED	RETAIL	TYPE	IVIALLINIAL	NOTES	
11165	11165-BX	_	Bracket	Steel	Mounting hardware included	
11164	11164-BX	-	Gasket	Neoprene	Fits Sockets: 12063, 12063-01, 12080, 12080-01	

## 98647 - 13-Conductor Cable

Straight cable, available in 500' lengths. Conductor wires are color-coded for easy recognition. Durable insulation resists abrasion and will not crack or stiffen at -70°F (-57°C)

14AWG WHITE/GREEN + 14AWG WHITE/YELLOW 12AWG BROWN + 12AWG BLACK 14AWG WHITE/ORANGE + 14AWG WHITE/BLUE 12AWG GREEN + 12AWG YELLOW 14AWG WHITE/BLACK + 14AWG WHITE/RED 10AWG RED	12AWG BLUE *** 8AWG WHITE
	12AWG BROWN  14AWG WHITE/ORANGE  12AWG GREEN  14AWG WHITE/BLACK  14AWG WHITE/BLACK



PART NUMBERS	MATERIAL		13 TOTAL WIRE C	ONDUCTOR SIZES	
500' LENGTH		ONE WIRE	ONE WIRE	FIVE WIRES	SIX WIRES
98647	100% Copper	8AWG	10AWG	12AWG	14AWG



# Indicator Devices

Indicators are used for remote monitoring or indication of system status. Pilot lights are frequently used as signal indicators for accessories or aftermarket add-ons.



## What Are the Benefits of LEDs?

LED lights are solid-state, so they last longer and may never need servicing. This means that replacement builds are not needed, and time is saved in applications with maintenance personnel.

LEDs are unaffected by on-off cycling, and their brightness does not diminish over time. LEDs can also function over a wider range of temperatures making them ideal for harsh environments from desert conditions to frigid cold temperatures.

LEDs can be safer because they produce less heat. The build up of heat is undesirable because it can create potential fire risks. LEDs operate at a very cool temperature and the lens is not vulnerable to breakage from water-splash.



## LED Pilot Lights



#### 12V LED Pilot Lights

Rugged light-emitting diode that ensures long hours of service, never needing bulb replacement. Additional information: littlefuse.com/PilotLights



#### PL-521 Series • 12V LED Pilot Lights

• Approx. 1" bezel, fits 11/16" diameter hole (17.2mm).

	PART NUMBERS			COLOR	TERMINALS	BEZEL SIZE	HOLF SIZE
BULK	BOXED	RETAIL	RATING	COLOIT	TEHIVIIIVALO	DLZLL SIZL	HOLL SIZE
PL-521-	RC PL-521-RC-BX	-	12V DC	Red	1/4" blade	1"	11/16" Ø
PL-521-	AC PL-521-AC-BX	-	12V DC	Amber	1/4" blade	1"	11/16" Ø
PL-521-	GC PL-521-GC-BX	-	12V DC	Green	1/4" blade	1"	11/16" Ø

### PL-522 Series • 12V LED Pilot Lights

• Approx. 3/4" bezel, fits 5/8" diameter hole (15.9mm).

PART NUMBERS			RATING	COLOR	TERMINALS	BEZEL SIZE	HOLE SIZE
BULK	BOXED	RETAIL	HAIING	COLOIT	TEHWHINALO	DLZLL GIZL	HOLL SIZE
PL-522-RC	PL-522-RC-BX	-	12V DC	Red	1/4" blade	3/4"	5/8" Ø
PL-522-AC	PL-522-AC-BX	_	12V DC	Amber	1/4" blade	3/4"	5/8″ Ø
PL-522-GC	PL-522-GC-BX	-	12V DC	Green	1/4" blade	3/4"	5/8" Ø



### PL-523 Series • 12V LED Pilot Lights

• Approx. 3/4" bezel, fits 5/8" diameter hole (15.9mm).

		N
7	96	
	7	

PART NUMBERS		RATING	COLOR	TERMINALS	BEZEL SIZE	HOLE SIZE		
BULK	BOXED	RETAIL	HAIIIVO	COLOIT	TEITIVIIIVALO	DLZLL OIZL	HOLL SIZE	
PL-523-RC	PL-523-RC-BX	-	12V DC	Red	1/4" blade	3/4"	5/8" Ø	
PL-523-AC	PL-523-AC-BX	_	12V DC	Amber	1/4" blade	3/4"	5/8" Ø	
PL-523-GC	PL-523-GC-BX	-	12V DC	Green	1/4" blade	3/4"	5/8″ Ø	
PL-523-BC	PL-523-BC-BX	_	12V DC	Blue	1/4" blade	3/4"	5/8″ Ø	
PL-523-CC	PL-523-CC-BX	-	12V DC	Clear	1/4" blade	3/4"	5/8" Ø	

## PL-524 Series • 12V LED Pilot Lights

• Approx. 5/8" bezel, fits 1/2" diameter hole (15.9mm), 0.5 to 5.5mm thick.

	Physical State of the State of									
F	PART NUMBERS		RATING	COLOR	TERMINALS	BEZEL SIZE	HOLE SIZE			
BULK	BOXED	RETAIL	HAIING	OOLON	TEHWHVALO	DLZLL OIZL	HOLL SIZE			
PL-524-RC	PL-524-RC-BX	-	12V DC	Red	1/4" blade	5/8"	½" Ø			
PL-524-AC	PL-524-AC-BX	-	12V DC	Amber	1/4" blade	5/8"	½" Ø			
PL-524-GC	PL-524-GC-BX	-	12V DC	Green	1/4" blade	5/8"	½" Ø			



#### PL-525 & PL-526 Series • 12V LED Pilot Lights

- Approx. 3/8" bezel, snaps into 21/64" diameter hole (8.3mm), 0.5 to 2.0mm thick. 6-3/4" wire leads.
- PL-525 series is maintained illuminations; PL-526 series in blinking illumination.



P.	ART NUMBER	IS	RATING	COLOR	TERMINALS	BEZEL SIZE	HOLE SIZE	BLINKING
BULK	BOXED	RETAIL	IIAIIIVO	OOLON	TEHIMITALO	BLZEE OIZE	HOLL OILL	ILLUMINATION
PL-525-RC	-	-	12V DC	Red	6 ¾" wire leads	3/8"	21/64" Ø	
PL-525-AC	-	-	12V DC	Amber	6 ¾" wire leads	3/8"	21/64" Ø	
PL-525-GC	_	_	12V DC	Green	6 ¾" wire leads	3/8"	21/64" Ø	
PL-526-RC	-	-	12V DC	Red	6 ¾" wire leads	3/8"	21/64" Ø	•
PL-526-AC	-	_	12V DC	Amber	6 ¾" wire leads	3/8"	21/64" Ø	•
PL-526-GC	-	-	12V DC	Green	6 ¾" wire leads	3/8"	21/64" Ø	•

#### PL-612 & PL-624 Series • 12V & 24V LED Pilot Lights

• 0.63" bezel diameter, fits panels 5.1 to 7.6mm thick. 1.25" (31.7mm) body length.



	PART NUMBER	IS	RATING	COLOR	TERMINALS	BEZEL SIZE	BODY LENGTH
BULK	BOXED	RETAIL	HAIING	COLOIT	TEHIVIIIVALO	DLZLL OIZL	DODT LENGTH
PL-612-R	PL-612-R-BX	PL-612-R-BP	12V DC	Red	1/4" blade	0.63"	1.25"
PL-612-A	PL-612-A-BX	PL-612-A-BP	12V DC	Amber	1/4" blade	0.63"	1.25"
PL-612-G	PL-612-G-BX	PL-612-G-BP	12V DC	Green	1/4" blade	0.63"	1.25"
PL-612-B	PL-612-B-BX	PL-612-B-BP	12V DC	Blue	1/4" blade	0.63"	1.25"
PL-624-R	PL-624-R-BX	_	24V DC	Red	1/4" blade	0.63"	1.25"
PL-624-A	PL-624-A-BX	-	24V DC	Amber	1/4" blade	0.63"	1.25"
PL-624-G	PL-624-G-BX	_	24V DC	Green	1/4" blade	0.63"	1.25"
PL-624-B	PL-624-B-BX	-	24V DC	Blue	1/4" blade	0.63"	1.25"

## Incandescent Pilot Lights



### 12V Incandescent Pilot Lights

Corrosion-resistant construction. Spring-actuated brass contacts assure proper contact with the bulb. 16AWG (1.0mm²) insulated stranded copper leads, 8" (203mm) long. Additional information: littelfuse.com/PilotLights



- #53 bulb supplied, Plated brass bezel, satin finish.
- 5/16" (7.9mm) diameter mounting stem, 3/8" (9.5mm) long.



PART NUMBERS		RATING	LENS COLOR	TERMINALS	BF7FI SI7F	LENS SIZE	
BULK	BOXED	RETAIL	HAIING	LLIVO GOLOII	TEHWHVALO	DLZLL GIZL	LLING SIZL
PL-2-RC000	PL-2-RC000-BX	_	12V DC	Red	2x 8" wire leads	½" (12.7mm) Ø	3/16" (4.76mm) Ø
PL-2-GC000	PL-2-GC000-BX	_	12V DC	Green	2x 8" wire leads	½" (12.7mm) Ø	3/16" (4.76mm) Ø
PL-2-BC000	-	-	12V DC	Blue	2x 8" wire leads	½" (12.7mm) Ø	3/16" (4.76mm) Ø

#### PL-118 Series • 12V Single Contact, Insulated Pilot Lights

- Mounts through rear of the panel. #1893 bulb supplied. Satin finish or black aluminum bezel.
- 11/16" (7.5mm) diameter mounting stem, 1/4" (6.4mm) long.



PA	PART NUMBERS			LENS	BEZEL	TERMINALS	BEZEL SIZE	LENS SIZE	
BULK	BOXED	RETAIL	RATING	COLOR	COLOR	TEHIVIIIVALO	DLZLL SIZL	LLING SIZL	
PL-118-RC000	PL-118-RC000-BX	_	12V DC	Red	Satin Silver	2x 8" wire leads	15/16" (23.8mm) Ø	5/8" (15.9mm) Ø	
PL-118-GC000	PL-118-GC000-BX	-	12V DC	Green	Satin Silver	2x 8" wire leads	15/16" (23.8mm) Ø	5/8" (15.9mm) Ø	
PL-118-AC000	PL-118-AC000-BX	_	12V DC	Amber	Satin Silver	2x 8" wire leads	15/16" (23.8mm) Ø	5/8" (15.9mm) Ø	
PL-118-RC001	PL-118-RC001-BX	-	12V DC	Red	Black	2x 8" wire leads	15/16" (23.8mm) Ø	5/8" (15.9mm) Ø	
PL-118-GC001	PL-118-GC001-BX	_	12V DC	Green	Black	2x 8" wire leads	15/16" (23.8mm) Ø	5/8" (15.9mm) Ø	
PL-118-AC001	-	-	12V DC	Amber	Black	2x 8" wire leads	15/16" (23.8mm) Ø	5/8" (15.9mm) Ø	

### PL-20 Series • 12V Single Contact, Insulated Pilot Lights

- #53 bulb supplied, Chrome-plated brass bezel.
- 3/4" (19.1mm) diameter mounting stem, 11/16" (17.5mm) long.



PART NUMBERS			RATING	LENS COLOR	TERMINALS	BEZEL SIZE	LENS SIZE
BULK	BOXED	RETAIL	IIAIIIVO	LLIVO GOLOII	TEITIVIIIVALO	DLZLL OIZL	LLING GIZL
PL-20-RC000	PL-20-RC000-BX	-	12V DC	Red	2x 8" wire leads	7/8" (22.2mm) Ø	17/32" (13.5mm) Ø
PL-20-GC000	PL-20-GC000-BX	-	12V DC	Green	2x 8" wire leads	7/8" (22.2mm) Ø	17/32" (13.5mm) Ø
PL-20-AC000	PL-20-AC000-BX	_	12V DC	Amber	2x 8" wire leads	7/8" (22.2mm) Ø	17/32" (13.5mm) Ø
PL-20-BC000	-	-	12V DC	Blue	2x 8" wire leads	7/8" (22.2mm) Ø	17/32" (13.5mm) Ø

### PL-36 Series • 12V Single Contact, Insulated with Faceted Lens Pilot Lights

- Lenses have honeycomb pattern on the internal side, smooth on the outside.
- #53 bulb supplied, Satin finish stainless steel bezel.
- 1/2" (12.7mm) diameter mounting stem, 3/8" (9.5mm) long.



PART NUMBERS		RATING	COLOR	TERMINALS	BEZEL SIZE	LENS SIZE	
BULK	BOXED	RETAIL	HATING	COLOIT	TEHWHVALO	DLZLL OIZL	LLING SIZL
PL-36-RC000	PL-36-RC000-BX	-	12V DC	Red	2x 8" wire leads	¾" (19.1mm) Ø	5/16" (8.0mm) Ø
PL-36-GC000	PL-36-GC000-BX	-	12V DC	Green	2x 8" wire leads	¾" (19.1mm) Ø	5/16" (8.0mm) Ø
PL-36-AC000	PL-36-AC000-BX	_	12V DC	Amber	2x 8" wire leads	¾" (19.1mm) Ø	5/16" (8.0mm) Ø
PL-36-BC000	PL-36-BC000-BX	-	12V DC	Blue	2x 8" wire leads	¾" (19.1mm) Ø	5/16" (8.0mm) Ø

### PL-1 Series • 12V Single Contact, Grounding Pilot Lights

- Self-grounding to metal panels.
- #53 bulb supplied, Chrome-plated brass bezel, satin finish.
- 5/16" (7.9mm) diameter mounting stem, 3/8" (9.5mm) long.

P.	ART NUMBERS		RATING	COLOR	TERMINALS	BEZEL SIZE	LENS SIZE
BULK	BOXED	RETAIL	IIAIIIVO				
PL-1-RC000	PL-1-RC000-BX	-	12V DC	Red	1x 8" wire leads	½" (12.7mm) Ø	3/16" (4.8mm) Ø





#### PL-19 Series • 12V Single Contact

- #53 bulb supplied, Plated brass bezel.
- 34" (19.1mm) diameter mounting stem, 11/16" (17.5mm) long.



PART NUMBERS			RATING	LENS COLOR	TERMINALS	BEZEL SIZE	LENS SIZE	
BULK	BOXED	RETAIL	HAIINO	LLING COLOIT	TEITIVITIVALO	DLZLL OIZL	LLIVO OIZL	
PL-19-RC000	PL-19-RC000-BX	-	12V DC	Red	1x 8" wire leads	7/8" (22.2mm) Ø	17/32" (14.5mm) Ø	
PL-19-GC000	PL-19-GC000-BX	-	12V DC	Green	1x 8" wire leads	7/8" (22.2mm) Ø	17/32" (14.5mm) Ø	
PL-19-AC000	PL-19-AC000-BX	_	12V DC	Amber	1x 8" wire leads	7/8" (22.2mm) Ø	17/32" (14.5mm) Ø	
PL-19-BC000	-	-	12V DC	Blue	1x 8" wire leads	7/8" (22.2mm) Ø	17/32" (14.5mm) Ø	

#### PL-85 Series • 12V Single Contact with Faceted Lens

- #67 bulb supplied, Plated brass bezel.
- 7/8" (22.2mm) diameter mounting stem, ¾" (19.1mm) long.
- Faceted outer lens surface.
- · Gasket sealed.



PART NUMBERS			RATING	LENS COLOR	TERMINALS	BF7FI SI7F	LENS SIZE	
BULK	BOXED	RETAIL	HATING	LLING COLOII	TEHIVIINALS	DLZLL SIZL	LLING SIZL	
PL-85-RC000	PL-85-RC000-BX	_	12V DC	Red	1x 8" wire leads	1¼" (31.8mm) Ø	15/16" (23.8mm) Ø	
PL-85-GC000	PL-85-GC000-BX	_	12V DC	Green	1x 8" wire leads	1¼" (31.8mm) Ø	15/16" (23.8mm) Ø	
PL-85-AC000	PL-85-AC000-BX	-	12V DC	Amber	1x 8" wire leads	1¼" (31.8mm) Ø	15/16" (23.8mm) Ø	

#### PL-86 Series • 12V Double Contact, Insulated

- #68 bulb supplied, Plated brass bezel.
- 7/8" (22.2mm) diameter mounting stem, ¾" (19.1mm) long.
- Gasket sealed.



PART NUMBERS			RATING	LENS COLOR	TERMINALS	BF7FI SI7F	LENS SIZE	
BULK	BOXED	RETAIL	nating Lens Cold		TEHWHINALO	DLZLL OIZL	LLING SIZL	
PL-86-RC000	PL-86-RC000-BX	_	12V DC	Red	2x 8" wire leads	1¼" (31.8mm) Ø	15/16" (23.8mm) Ø	
PL-86-GC000	PL-86-GC000-BX	_	12V DC	Green	2x 8" wire leads	1¼" (31.8mm) Ø	15/16" (23.8mm) Ø	
PL-86-AC000	PL-86-AC000-BX	-	12V DC	Amber	2x 8" wire leads	1¼" (31.8mm) Ø	15/16" (23.8mm) Ø	

## M-320 Series • 12V Single Contact, Insulated with Smooth Lens

- #53 bulb supplied, Chrome-plated brass bezel
- Plastic socket
- 3/4" (19.1mm) diameter mounting stem, 1 1/16" (27.0mm) long.



	PART NUMBERS		RATING	LENS COLOR	TERMINALS	BF7FI SI7F	LENS SIZE	
BULK	BOXED	RETAIL	HAIINU	LLING COLOIT	TEHWHINALO	DLZLL OIZL		
M-320-RC000	M-320-RC000-BX	M-320-RC-BP	12V DC	Red	2x 8" wire leads	7/8" (22.2mm) Ø	17/32" (13.5mm) Ø	
M-320-GC000	M-320-GC000-BX	-	12V DC	Green	2x 8" wire leads	7/8" (22.2mm) Ø	17/32" (13.5mm) Ø	

#### M-326 Series • 12V Double Contact, Insulated with Faceted Lens



- Metal socket
- 7/8" (22.2mm) diameter mounting stem, 1 1/4" (19.1mm) long.
- Gasket sealed and moisture repellent insulator.



F	PART NUMBERS		RATING	LENS COLOR	TERMINALS	BEZEL SIZE	LENS SIZE	
BULK	BULK BOXED RETAIL		HATING LL	LLING COLOIT	TEHIVIIIVALO	DLZLL OIZL	LLING GIZL	
M-326-RC000	M-326-RC000-BX	-	12V DC	Red	2x 8" wire leads	1¼" (31.8mm) Ø	15/16" (23.8mm) Ø	

## Panel Lamps and Base Sockets



#### 12V Bayonet Base Sockets

- · Accept incandescent or LED bulbs with corresponding bases.
- Suggested lamp numbers for BA15s sockets: 63, 67, 81, 87, 93, 97,103, 209,1073, 1129, 1133, 1141, 1156.
- 16AWG insulated stranded copper leads 8" (203mm) long



26145









PA	RT NUMBE	RS	RATING	LAMPS	MOUNTING	TERMINALS	CONTACT	NOTES	
BULK	BOXED	RETAIL	IIAIIIVO	ACCEPTED	WOONTHVO	TEHIVIIIVALO	TYPE	NOTES	
26145	_	_	12V DC	BA15s	Standard Base	2x wire	Single	For back-up, tail, stop, turn signal & corner lights. Replaces: GMC 8909518, International 57121C91, Motorcraft LS-22.	
26100	-	26100-BP	12V DC	BA15d	Without Flange	2x wire	Double	11/16" outside diameter Molded plastic insulator	
2609	2609-BX	_	12V DC	BA15s	Side bracket with 3/16" (4.8mm) Ø hole	1x wire	Single	-	
3575	3575-BX	-	12V DC	BA15s	Bottom bracket with two 13/64" (5.2mm) Ø holes, ½" (12.7mm) on centers	1x wire	Single	-	
2611	-	_	12V DC	BA15s	¾" (19.0mm) Ø hole	1x wire	Single	_	
2612	_	_	12V DC	BA15d	¾" (19.0mm) Ø hole	2x wire	Double	-	



### Miniature Base Sockets - Single Contact

- Suggested lamp numbers: 51 (6V), 53 (12V), 356 (24V).
- · Plated steel sockets



2506



PAI	RT NUMBER	RATING		LAMPS	MOUNTING	TERMINALS	CONTACT	NOTES	
BULK	BOXED	RETAIL	IIAIIIVO	ACCEPTED	MOONTING	TEITIVIIIVALO	TYPE	NOTES	
2505	2505-BX	_	12V DC	BA9	5/8" (15.9mm) Ø hole	1x 8" wire leads	Single	Socket spacer rings to fit other panel thicknesses available	
2506	2506-BX	-	12V DC	BA9	5/8" (15.9mm) Ø hole	2x 8" wire leads	Single	Ground lead attached to shell	



## Pigtail Assemblies

- For different lead lengths, colors and materials, please contact Littelfuse
- Leads are made from high quality 16AWG (1.0mm2) thermoplastic jacketed wire.
- Phenolic washers insulate the assemblies.



PART NUMBERS		CONTACT TYPE	FITS SOCKET PART NUMBERS	NOTES		
BULK	BOXED	RETAIL	CONTACT THE	TITO GOOKET FAITI NOIMBERO	NOTES	
2560	2560-BX	-	Single	2601, 2609, 2611, 2645, 2670, 3575, 26003, 26041.	_	
2564	2564-BX	-	Double	2602, 2608, 2610, 2612, 26041.	Ears in line with contacts	



## DL Series • 12V Single Contact, Grounding Panel Lamps

- Self-grounding to metal panels
- For illumination of maps or other items, with minimal interference of driving visibility
- Hood can be rotated to direct the light beam
- 11/16" (17.5mm) diameter mounting stem, 3/8" (9.5mm) long; mount through the panel.
- 16AWG insulated stranded copper leads
- Suggested lamps (not included): #63 (6V), #67 (12V), #623 (24V).



P.		ART NUMBER	S	RATING	COLOR	MATERIAL	TERMINALS	
I	BULK	BOXED	RETAIL	HAIIIVO	COLOIT	MAILMAL	TEHWINALO	
[	DL-13	DL-13-BX	-	12V DC	Chrome-plated	Brass	1x 8" wire leads	
[	DL-21	DL-21-BX	-	12V DC	Black	Steel	1x 8" wire leads	

## Buzzers and Alarms





#### 4099 • 12 & 24V DC Universal Buzzer

Hundreds of uses; for 'door ajar' warning, bus driver alert, low air pressure, temperature, etc. Works with any temperature, pressure, door or momentary switch. Electrical contacts are designed for instant response and uninterrupted signal.

- Impact resistant ABS resin case
- Moisture repellent insulator

Additional information: littelfuse.com/Alarms

	PART NUMBERS		VOLTACE	DIMENSIONS	TERMINALS	NOTES	
BULK	BOXED	RETAIL	VOLTAGE	DIMENSIONS	TERIVIIIVALS	NUTES	
4099	4099-BX	4099-BP	12V DC	17/0" , 21/" , 217/22" /200 , 22 2 , 24 2 ,	2 Carous	Replaces: Ford FDM-2938-A, GMC 1116882,	
40151	40151-BX	-	24V DC	1 7/8" x 2 ½" x 2 17/32" (30.9 x 63.2 x 64.3mm)	2 Screw	Superior Coach 76032, Divco-Wayne E-11811-A	



#### 40100 • Buzzer Pull Switch

For use by passengers in buses and rapid transit vehicles, the end of the switch attaches to a cord. Use with Littelfuse buzzers or buzzer/flashers: 4099, 4112 RC, 4124-RD.

SPST Off-Mom. On. Normally Off, pull to On, spring return to Off. Neutral gray enamel finish cover. Operates with a pull cord.

Additional information: littelfuse.com/Alarms

PART NUMBERS			VOLTAGE	DIMENSIONS	TERMINALS	NOTES	
BULK	BOXED	RETAIL	VULIAGE	DIMENSIONS	TENIVIIIVALO	NOTES	
40100	40100-BX	-	Up to 36V DC	-	2 Screw	Replaces: Delco 1998723, 18998802, 1998020	



#### 4112-RC • 12 & 24V DC Buzzer and LED Indicator "Dual Alarm"

Rugged combination warning light and buzzer gives audible and visible alert. Device is a universal application and can be used with any electrical switch. Red lens, long-life LED. 11/16" (17.46mm) diameter mounting stem, 17/32" (13.88mm) long.

Additional information: littelfuse.com/Alarms

PART NUMBERS		VOLTAGE	DIMENGIONIC	TEDAMANALO	NOTES		
BULK	BOXED	RETAIL	VOLTAGE	DIMENSIONS	TERMINALS	NOTES	
4112-RC000	4112-RC000-BX	4112-RC-BP	12V DC	1 7/8" x 1" x 1 11/32" (47.6 x 25.4 x 34.1mm)	2 Screw	-	
4124-RD000	4124-RD000-BX	-	24V DC	1 7/8" x 1" x 1 11/32" (47.6 x 25.4 x 34.1mm)	2 Screw	-	



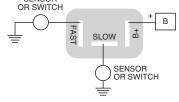




- Lightweight molded plastic housing
- Solid-state circuitry
- Plugs into Littelfuse connector 3032 or 3029, Delphi (Packard) 12033871, or accepts connectors for 1/4" (6.4mm) blades

Additional information: littelfuse.com/Alarms

	PART NUMBERS		VOLTAGE	DIMENSIONS	TERMINALS	NOTES	
BULK	BOXED	RETAIL	VULIAGE	DIIVIENSIUNS	TENIVIIIVALO		
40212	40212-BX	-	12V DC	2.005" x 1.185 x .930" (50.4 x 30.3 x 23.66mm)	1/4" Blades	Minimum sound level: 90dB	



Part numbers listed below are in alphanumeric order. Use index as a quick resource to find the page number of a specific part you are looking for.

Products with the amperage used in their part number are not individually listed, but represented by the base part number with "xx" shown in place of the amperage. For example, a 10 amp ATO fuse, 0ATO010.VP, is listed below as 0ATO0xx.VP.


Similarly, all products with -BX and -BP suffixes are not individually listed, but represented by their bulk part number. Omit the -BX or -BP suffix and look for the root part number in the table below. For example, retail clamshell toggle switch 5558-BP will be listed as 5558.

Part Number	Page	Part Number	Page	Part Number	Page	Part Number	Page	Part Number	Page
00940133ZP	17	00940562ZPA	18	04981038HXFC	30	0FHJ2001G	33	0RB0X005Z	21
00940134ZP	17	00940563ZPA	18	04982001ZXFC	30	0FHJ2002G	33	ORBOX006Z	21
00940135ZP	17	00940566ZXA	17	0498900.TXN	31	0FHM0001XP	32	0RED0B0XZ	21
00940154ZP	17	00940570ZXA	19	0498xxx.TXN	12	0FHM0001XPGL0	32	OREDOBOXZXNG	21
00940189ZP	17	00940570ZXA	19	0695xxx.U	11	0FHM0002XP	32	0RED0B0XZXNGA	21
00940202ZP	17	01520003TXN	31	07981002ZXS	43	0FHM0200Z	39	0SFE0001ZP	17
00940202ZPGL0	17	01520003TXN941	31	08098780	59	0FHM0200ZP	39	0SFE0001ZPGL0	17
00940301ZP	17	01520003TXN942	31	08120xx.ZXST	26	0FHP0001Z	34	0SFE0xx.V	14
00940362ZP	17	01850xx.X	27	08130xx.XP	26	0FLC014.XP	16	0SFE0xx.VP	14
00940362ZPGL0	17	01851xx.XP	27	08130xx.ZXST	26	0FLW014.XP	16	0UCB0xx.X	24
00940363ZP	18	02110xx.XP	27	09230025LXRED	66	0FLW016.XP	16	0UCB0xx.XP	24
00940365ZP	18	02980900S	30	09230025LXREDM8	66	0FNY0001XP	34	11041	112
00940366ZP	18	02980900TXN	30	0ACB0xx.XP	23	0FNY0020XP	34	11041-06	112
00940367ZP	18	02980900Z	30	0AFH0001XP	32	0FNY0030XP	34	11042	112
00940368ZP	18	02981028HXFC	30	0AFH0002XP	32	0GBC0xx.VP	14	11042-05	112
00940369ZP	18	02981028HXFC-SS	30	0AGA0001ZP	17	0GBC0xx.VP	14	11134	113
00940370ZP	18	0312xxx.VXP	15	0AGA0xx.V	14	0MAB0001XP	31	11164	114
00940396Z	20	0313.xxx.VXP	15	0AGA0xx.VP	14	0MAX0xx.X	9	11165	114
00940400Z	17	0313xxx.VXIDP	15	0AGC0001ZP	17	0MAX0xx.XP	9	11172	113
00940400ZGLO	17	0314xxx.VXP	15	0AGC0001ZPGL0	17	0MAXxxx.XPGL0	9	11173	113
00940402ZP	16	03270XX.LXS	10	0AGC0xx.V	14	0MCB0xx.X	24	11178	114
00940408ZP	17	03370XX.XXX	10	0AGC0xx.VP	14	0MEGxxx.L	12	1160	114
00940409Z	19	03453LF2XP	34	0AGU0xx.T	14	0MEGxxx.X	12	11750	114
00940413ZP	16	03453LF8XP	34	0AGU0xx.VPG	14	0MEGxxx.XP	12	12063	109
00940418ZP	18	03500417XP	35	0AGW0001ZP	17	0MIB0xx.X	23	12063-01	109
00940419ZP	18	03500418XP	35	0AGW0xx.V	14	0MID0xx.X	12	12077-01	109
00940422Z	19	03540801ZXGY	36	0AGW0xx.VP	14	0MIDxxx.XP	12	12080	109
00940441ZP	18	03540802ZXGY	36	0AGX0xx.VP	14	0MIN0xx.V	8	12080-01	109
00940442ZP	18	03540803ZXGY	36	0ATD0200XBP	40	0MIN0xx.VP	8	12080-11	109
00940461ZP	18	03540804ZXGY	36	0ATD0300ZBP	40	0MIN0xx.VPGL0	8	12081	110
00940462Z	17	03540805ZXGY	36	0AT00xx.V	9	0MIN0xx.ZXPR0	8	12082	110
00940462ZGL0	17	03540806ZXGY	36	0ATO0xx.VP	9	0MMB0xx.X	23	12091	110
00940475Z	17	03560001Z	36	0ATO0xx.VPGL0	9	0MRS0001Z	22	12092	110
00940479ZP	18	03560001Z	36	0ATO0xx.ZXPRO	9	0MRS0002Z	22	1214	112
00940480Z	19	03560003Z	36	0BPF0001ZP	39	0MRS0003Z	22	1222	110
00940400Z 00940506ZP	17	03560004Z	36	0CBF0xx.XP	24	0MRS0004Z	22	12300	108
00940509ZXGLOA	20	03560004Z	36	0CBF0xx.Z	24	0MRS0005Z	22	12301	108
00940510ZXGLOA	20	03560005Z	36	OCCBOxx.X	23	0MRS0006Z	22	12310	109
00940510ZXGLUA 00940550Z	17	03560006Z	36	OCNLxxx.V	16	0MRS0007Z	22	12310	110
00940551Z	19	03560007Z	36	OCNNxxx.V	16	0MRS0007Z	22	1232	111
00940552Z		03560009Z		OCNNxxxE.V		0MRS0009ZXA	22	1232	111
	19		36		16				
00940553Z	19	03560010Z	36	0FCB0xx.XP	23	0MRS0200Z	22	1235	111
00940554Z	17	03560011Z	36	OFHA0001XP	32	0MRS0300Z	22	1236	111
00940555ZPGL0	17	03560012Z	36	0FHA0001XPGL0	32	0MXB0xx.X	24	12400	113
00940556ZPGL0	17	0362xxx.VXP	15	0FHA0002XP	32	OPALxxx.X	13	12401	113
00940557ZXA	17	04980900S	31	0FHA0030XP	32	0PALxxx.XP	13	12500	113
00940558ZPA	17	04980900ZXT	31	0FHA0200Z	39	ORBOX001Z	21	12501	113
00940559ZPA	17	04980921GXM5	31	0FHA0200ZP	39	ORBOX002Z	21	1253	111
00940560ZXA	19	04980932.X	43	0FHJ1001G	33	ORBOX003Z	21	1254	111
00940561ZPA	18	04980933.X	43	0FHJ1002G	33	ORBOX004Z	21	1255	110

Part Number	Page	Part Number	Page	Part Number	Page	Part Number	Page	Part Number	Page
1257	111	2484-16	62	46211-R	66	54007	80	551846	86
1258	111	2484-19	62	46377-10	35	54010	80	551849	86
1282	112	2484-A	62	46377-12	35	54012	80	551850	86
1283-325	112	24848	53	46377-18	35	54100	84	551862	86
24021	52	2505	119	46377-6	35	54101-01	84	5520	85
24022	52	2506	119	46377-8	35	54103	84	5543	88
24023	52	2560	119	46379-6	35	54104	84	5543-15	88
24037	52	2564	119	46379-8	35	54107	84	5558	85
24044	52	2609	119	4721-P10	37	54109	84	5568	85
24046	52	26100	119	4721-P12	37	54110	84	5570	85
24047	52	2611	119	4721-P14	37	54204-01	82	5582	85
24054	100	2612	119	4721-P2	37	54403-01	82	5582-10	85
24059	51	26145	119	4721-P3	37	55013	85	5584	85
24059-08	51	30055-xx	25	4721-P4	37	55014	85	5586	85
24060	52	30056-xx	25	4721-P5	37	55014-05	85	5588	85
24063	51	30062-xx	25	4721-P6	37	55015	85	5590	85
24063-08	51	30063-xx	25	4721-P8	37	55015-03	88	5592	85
24071	52	30090-2	26	4755	37	55016	85	56000-01	81
24076	52	30090-3	26	4758	37	55017	85	56000-04	81
24080	51	30090-4	26	48051	46	55018	85	56000-08	81
24082	51	30090-6	26	48070	46	55019	85	56027-01	78
24097	51	30090-8	26	48090	46	55020	85	56300-01	81
24103	52	30128-xx	25	48092	46	55020-04	85	56327-01	78
24106	51	30137-xx	25	48120	46	55021	85	57000-01	81
24107	51	30138-xx	25	48122	46	55021-07	85	57000-04	81
24115	51	30171-xx	25	48160	46	55023	85	57000-10	81
24117	51	30172-xx	25	48161	46	55025	84	57000-23	81
24117-01	51	3031-0	34	48162	46	55025-01	84	57001-01	81
24124	51	3031-20	34	48513	48	55025-02	84	57003-01	81
24200	54	3031-30	34	48513-01	48	55025-03	84	57005-11	81
24213	51	30401-xx	25	48513-02	48	55025-04	84	57006-01	81
24213-01	51	30409-xx	27	48513-03	48	55026	84	57007-08	81
24213-03	51	30414-xx	25	48514	48	55033-01	85	57007-11	81
24214	51	30507-xx	25	48525	46	55036	85	57013-08	81
24401	53	3088-xx	25	48530	46	55046	85	57300-01	81
24401-01	53	312	15	48540	47	55046-04	85	57300-02	81
24401-04	53	313	15	48540-01-BX	47	55054	85	57300-03	81
24402	53	314	15	48541	47	55054-04	85	58027-01	78
24420	51	3298xxx.H	12	48541-01-BX	47	55055	85	58027-02	78
24450	54	3298xxx.X	12	48610	47	55064	88	58027-03	78
24450-02	54	3575	119	48636	47	55065-02	85	58027-04	78
24452	54	362	15	48636-01-BX	47	55065-03	85	58027-06	78
24505	66	3AG	15	48736	47	5507	85	58027-07	78
24512-10	53	40100	120	48785	50	55071	88	58027-08	78
24612-03	53	40151	120	50001	98	55088	85	58027-11	78
24612-10	53	40212	120	50002	98	551001	86	58027-18	78
24624-10	53	407-01	94	50036	99	551800	86	58311-01	76
24712-GS7	53	407-02	94	50046	98	551802	86	58311-02	76
24712-037	53	407-02	94	50046	98	551805	86	58311-02	76
24812-01	53	407-03	120	5007	98	551806	86		76
								58311-07	
24824-01	53	4112-RC000	120	50070	98	551840	86	58311-08	76
2484	62	4124-RD000	120	50082	98	551841 551842	86	58311-11	76
2484-02	62	46206-04	38	5011	98	551842	86	58311-13	76
2484-03	62	46210-02	66	50203	99	551843	86	58311-18	76
2484-06	62	46210-03	66	5050	98	551844	86	58312-A2	76
2484-09	62	46211-01	66	5066	98	551845	86	58312-A4	76

Part Number	Page	Part Number	Page	Part Number	Page	Part Number	Page	Part Number	Page
58312-AG	76	74600-02	103	8098981	61	8715	106	92102	105
58312-C4	76	74601-01	103	8099080	59	87167-01	80	92107-04	105
58312-G4	76	74603	103	81192	114	876-199	35	9211	92
58312-R2	76	7493	100	81255	88	880014	30	9212	92
58312-R4	76	7493-07	100	81264	88	880051	47	9224	105
58326-01	79	7496-04	100	81264-01	88	880055	47	9231	92
58326-06	79	75125	105	81264-05	88	880062	58	9238	92
58326-11	79	75212-04	102	81298-02	102	880064	58	9242	105
58327-01	78	75217-04	102	81298-34	102	880073	44	9242-01	105
58327-06	78	75221-06	102	81356	108	880086	50	9245	92
58328-01	77	75221-09	102	82065	66	880088	50	9251	96
58328-02	77	75226	102	82065-02	66	880089	44	9264	95
58328-04	77	75228-03	102	82159-02-BP	80	880094	44	9264-02	95
58328-10	77	75228-04	102	82159-03-BP	80	880103	50	9269	96
58328-100-BP	77	75236	102	82159-1	80	880107	50	9270	96
58328-101-BP	77	75600	101	82159-2	80	880154	58	9270-01	96
58328-102-BP	77	75600-01	101	82159-3	80	880175	58	9500	100
58328-103-BP	77	75600-02	101	82468	88	880195400	44	9500	73
58328-104-BP	77	75600-04	101	83280	94	882-853	35	95033	71
58328-11	77	75600-05	101	83280-02	94	882-854	35	95060	68
58328-12	77	75600-07	101	83280-03	94	90005-03	100	95060-01	68
58328-13	77	75602-02	101	83280-05	94	9001	96	95060-02	68
58328-35	77	75602-04	101	83285-01	74	9002	96	95060-03	68
58506-07	82	75705-01	100	83288	74	9003	95	95060-04	68
58506-08	82	75705-01	73	83353	66	90030	92	95060-05	68
59024-100	87	75712-04	100	83353	74	90030-01	92	95060-06	68
59024-102	87	75903	63	83357	74	90030-04	92	95060-07	68
59024-104	87	75904	63	83377	106	90036-02	92	95060-21	68
59024-104	87	75904	63	83379	74	90038-02	93	95060-23	68
	87	75904-01	63		74	90043			68
59024-108				8367			93	95060-26	1
59024-110	87	75904-03	63	8487	106	90047	94	95060-29	68
59024-116	87	75907	63	86099-2	26	90047-01	94	95060-34	68
59024-118	87	75908	62	86099-2	38	90048	94	95060-36	68
59024-12	87	75912	63	86099-3	26	90048-01	94	95060-43	68
59024-13	87	75920	58	86099-3	38	901-325	35	95060-50-BP	68
59024-14	87	75920-05	58	86099-4	26	9023	92	95060-60-BP	68
59024-15	87	75920-10	58	86099-4	38	9044	92	95061	68
59024-16	87	75921	58	86099-5	26	9052	105	95061-01	68
59024-200	87	75921-10	58	86099-5	38	9055	95	95061-04	68
59024-218	87	7700	104	86126-12	26	9060	104	95061-07	68
59024-33	87	7762	104	86126-12	38	9075	94	95061-36	68
59024-35	87	7785	104	86126-2	26	9087	96	95061-50-BX	68
59024-36	87	7786	104	86126-2	38	9095	92	95061-60-BX	68
59024-38	87	7787	104	86126-4	26	9109	92	95062-10	68
59071	88	7792	104	86126-4	38	91113	105	95062-13	68
68028	99	80101-B	66	86126-6	26	9115	92	95062-17	68
68362	100	8010100	60	86126-6	38	9118	95	95062-50-BX	68
68363	100	8010200	60	86126-8	26	9155	92	95062-57-BX	68
71092	99	8080200	59	86126-8	38	9162-03	105	9513	70
71092-02	99	8084300	61	8626	106	9165	92	9518	70
7112	99	8084400	61	8629	106	9180	95	95410	74
7124	99	8098700	59	8645	106	91800	95	95521-01	71
7127	99	8098800	60	87128-10	26	91801	95	95521-B	71
7152	99	8098881	60	87128-13	26	91811	95	95522-A	71
7157	99	8098882	60	87128-4	26	91812	96	95524-A	71
72079-01	103	8098900	61	87128-6	26	91823	96	95525-A	71
72100	99	8098980	61	87128-8	26	9183	104	95532	70

Part Number	Page	Part Number	Page	Part Number	Page	Part Number	Page	Part Number	Page
95534	70	CNN	16	M-288	71	M-850	72	PL-522-AC	116
95539	70	CNNE	16	M-290	64	MAHC0001ZXJ	31	PL-522-GC	116
95561-01	71	DL-13	119	M-290-01	64	MAHC0001ZXJA	31	PL-522-RC	116
95582	70	DL-21	119	M-290-05	64	MAXI	9	PL-523-AC	116
95591	71	FHAC0001XP	32	M-320-GC000	118	MC-250012-DN	55	PL-523-BC	116
95597	71	FHAC0002XP	32	M-320-RC000	118	MC-250012-NN	55	PL-523-CC	116
956-3122	69	FHJC1002L	33	M-326-RC000	118	MC-250012-RN	55	PL-523-GC	116
956-3124	69	FHJC2002L	33	M-414-01	36	MCAS0xx.V	11	PL-523-RC	116
956-3125	69	FHLM0200Z	39	M-415-01	36	MCAS0xx.XP	11	PL-524-AC	116
956-3126	69	FHLM0200ZPA	39	M-426	37	MCASE	11	PL-524-GC	116
956-3127	69	FHM20200Z	39	M-427	37	MDB	43	PL-524-RC	116
956-4100	69	FHM20200ZPA	39	M-428	37	MEGA	12	PL-525-AC	116
956-4104	69	FLEC	44	M-429	37	MIC20XX.V	10	PL-525-GC	116
956-4107	69	FLEC3000Z-0	44	M-448	38	MIC20XX.VP	10	PL-525-RC	116
956-4111	69	Flex-MEGA	30	M-448-02	38	MIC30XX.V	10	PL-526-AC	116
956-4113	69	Flex-MIDI	30	M-449	38	MIC30XX.VP	10	PL-526-GC	116
956-4124	69	GBC	14	M-456	37	MICRO2	10	PL-526-RC	116
956-4138	69	HPDM	44	M-476	98	MICRO3	10	PL-612-A	116
956-4141	69	HWA20	43	M-482	98	MIDI	12	PL-612-B	116
956-4154	69	HWB12	42	M-484	85	MINI	8	PL-612-G	116
956-4307	69	HWB18	42	M-485	93	MRS	22	PL-612-R	116
956-4311	69	HWB6	42	M-489	72	MTR	43	PL-624-A	116
956-5109-BX	69	HWB60	42	M-489-03	72	PAL	13	PL-624-B	116
956-5122	69	HWB60-AL	42	M-490	93	PDM21001LXM	42	PL-624-G	116
956-5124	69	JBPT0001Z	66	M-492	93	PDM31001ZXM	42	PL-624-R	116
956-5307	69	JBPT2N02ZXB	66	M-493	85	PDM31002ZXM	42	PL-85-AC000	118
956-6107	69	JBPT2N03ZXB	66	M-497	72	PDM32001ZXM	42	PL-85-GC000	118
956-6307	69	JBPT2P01ZXR	66	M-527	98	PDM32003ZXM	42	PL-85-RC000	118
956-6310	69	JBPT3N03ZXB	66	M-530	98	PDM33001ZXM	42	PL-86-AC000	118
956-9100	69	JBPT3N03ZXR	66	M-531	98	PDM33003ZXM	42	PL-86-GC000	118
95610	71	JBPT3P01ZXB	66	M-532	98	PDM61001ZXM	43	PL-86-RC000	118
95612	71	JBPT3P02ZXB	66	M-54111-01	86	PDM71001ZXM	42	R2-400112-RN	55
	71							RA-200024-DS	
95613		JBPT4P01ZXB	66	M-54111-02	86	PL-1-RC000	117		55
95633-A	70	JCAS0xx.X	11	M-550	72	PL-118-AC000	117	RA-400012-DS	55
95634-01	70	JCAS0xx.XP	11	M-550-14	72	PL-118-AC001	117	RA-400112-DN	55
9576	99	JCASE	11	M-58031-01	79	PL-118-GC000	117	RA-400112-NN	55
9577	70	JLLN	16	M-58031-02	79	PL-118-GC001	117	RA-400112-RN	55
9578	70	JLLNxxx.x	16	M-58031-04	79	PL-118-RC000	117	RA-700112-DN	55
9579	70	JLLS	16	M-58031-07	79	PL-118-RC001	117	RA-700112-NN	55
9579-02	70	JLLSxxx.x	16	M-58031-08	79	PL-19-AC000	118	RC-200024-DS	55
96100	94	LJCA0xx.X	11	M-58031-09	79	PL-19-BC000	118	RC-200124-DN	55
96101	94	LJCA0xx.XP	11	M-584	85	PL-19-GC000	118	RC-200124-NN	55
9622-01	73	LMIN0xx.V	8	M-606	98	PL-19-RC000	118	RC-200124-RN	55
98628	80	LMIN0xx.VP	8	M-608	93	PL-2-BC000	117	RC-400012-DS	55
98635-01	74	LMIN0xx.ZXPR0A	8	M-626	93	PL-2-GC000	117	RC-400112-DN	55
98647	114	LPJCASE	11	M-628	98	PL-2-RC000	117	RC-400112-NN	55
99025	56	LPMINI	8	M-630	98	PL-20-AC000	117	RC-400112-RN	55
99026	56	LTR	43	M-641-01	36	PL-20-BC000	117	RC-700112-DN	55
AGA	14	LX	44	M-643-01	36	PL-20-GC000	117	RC-700112-NN	55
AGC	14	M-114	113	M-647-01	36	PL-20-RC000	117	RC-700112-RN	55
AGU	14	M-115	113	M-674	36	PL-36-AC000	117	RED BOX	21
AGW	14	M-121	113	M-676	73	PL-36-BC000	117	SFE	14
AGX	14	M-284	64	M-712	72	PL-36-GC000	117	SN	30
AT0	9	M-284-01	64	M-712-09	72	PL-36-RC000	117	XT	44
BPDMA104HXF1	43	M-284-02	64	M-750	65	PL-521-AC	116	ZCASE	12
	24	M-284-09-BP	64	M-752	65	PL-521-GC	116	ZCASxxx.XP	12
BUCB0xx.Z	Z4								12



lotes	

Littelfuse Aftermarket Products Chicago, Illinois USA +1 800 365 2653 cvp\_info@Littelfuse.com To learn more about specific products or applications visit: Littelfuse.com/Aftermarket



©2018 Littelfuse, Inc.

Part Number: CVP150 Rev: 1-B-081017